Location:

Shakespeare Road is central to all that is Poet's corner, is well located for the shops, bars and amenities of Churchfield Road, and close to Acton Central and the forthcoming Crossrail station

Key points:

- Two Double Bedrooms
- Garden Flat
- Spacious Reception Room
- Poets Corner
- Available now

Do Better:

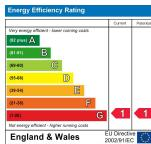
Acton

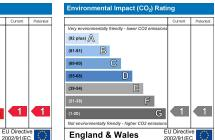
lettings@astonrowe.co.uk

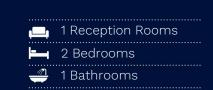
57-59 Churchfield Road, Acton, London, W3 6AY

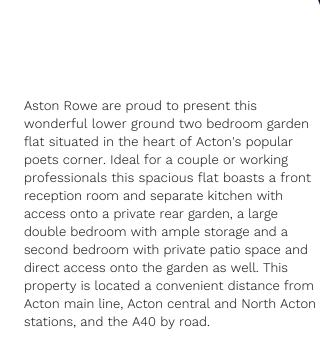
020 8992 3600











The current tenant says:

What's better:

Stunning garden flat in the heart of Acton's poets corner









