Location:

Shakespeare Road is the central hub for all that is Poet's corner, and is well located for the shops, bars and amenities of Churchfield Road, whilst being close to local transport links such as Acton Central.

Key points:

- 4 Bedrooms
- Poets Corner
- Perfect family home
- 2 Bathrooms
- 1,456 sqft
- South facing landscaped garden
- Walking distance to Churchfield Road
- No onward chain

Do Better:

Acton

sales@astonrowe.co.uk

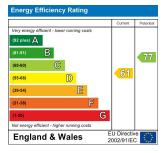
57-59 Churchfield Road, Acton, London, W3 6AY


020 8992 3600




APPROX, GROSS INTERNAL FLOOR AREA WITH EAVES STORAGE: 1456 SQ FT/ 135 SQM APPROX, GROSS INTERNAL FLOOR AREA WITHOUT EAVES STORAGE: 1396 SQ FT/ 130 SQM

PROPERTY PHOT PLANS COUR

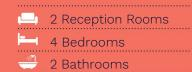






Asking Price £1,200,000

Shakespeare Road, London W3 6SG







Aston Rowe are proud to present this beautifully presented four bedroom terraced house in one of Acton's most desirable roads in Poets Corner. Finished off to a high standard this fabulous property is contemporary throughout, and is set over three floors. The accommodation includes an impressive open plan deVol kitchen/dining area, under floor heating which looks out on to 18ft landscaped South facing garden. This impressive home benefits from four bedrooms, two bathrooms and a double reception room. Moments from Churchfield Road, offering a vibrant cafe culture and a great selection of boutique shops, bars and eateries.

The current owner says:

The bespoke deVol kitchen is the heart of the home and benefits from bi-fold doors leading out on to a south facing garden landscaped garden.

What's better:

Being within walking distance to Churchfield Road and offering a vibrant cafe culture.









