




Investment Consideration:

Purchase Price: £80,000
Gross Initial Yield: 9.10%
Rental Income: £7,280 p.a.

VAT is applicable to this property

Comprises ground floor retail shop t/a gallery

 Occupiers close by include Argos, Aldi and a number of local shops, restaurants/takeaways and convenience store.



Tenancies & Accommodation:

Property	Accommodation	Lessee & Trade	Term	Current Rent £ p.a.	Notes
No. 2C (Ground Floor)	Ground Floor: 74 sq m (800 sq ft) Open plan retail, Storage, Kitchenette, WC	Individual	2 Years from 1 March 2023	£7,280	Note 1: FRI Note 2: Tenant currently pays rent of £6,000 p.a. Note 3: Fixed rental increase to £7,280 p.a. on 1 March 2024 until the remainder of the lease. Note 4: Vendor will top up rent so the buyer receives the equivalent to £7,280 p.a. from completion.

Total £7,280



Property Description:

The property comprises mid-terrace ground floor shop, providing the following accommodation and dimensions:

Ground Floor: 74 sq m (800 sq ft) Open plan retail, Kitchenette, WC


Tenancy:

The shop is at present let to an Individual for a term of 2 Years from 1^{st} March 2023 at a current rent of £6,000* p.a. and the lease contains full repairing and insuring covenants. *Fixed rental increase to £7,280 p.a. on 1^{st} March 2024. Vendor will top up rent, so the buyer receives £7,280 p.a. from completion.

Tenure:

Long leasehold. Held of a 999 years lease from 1st January 2016 at a ground rent of peppercorn.

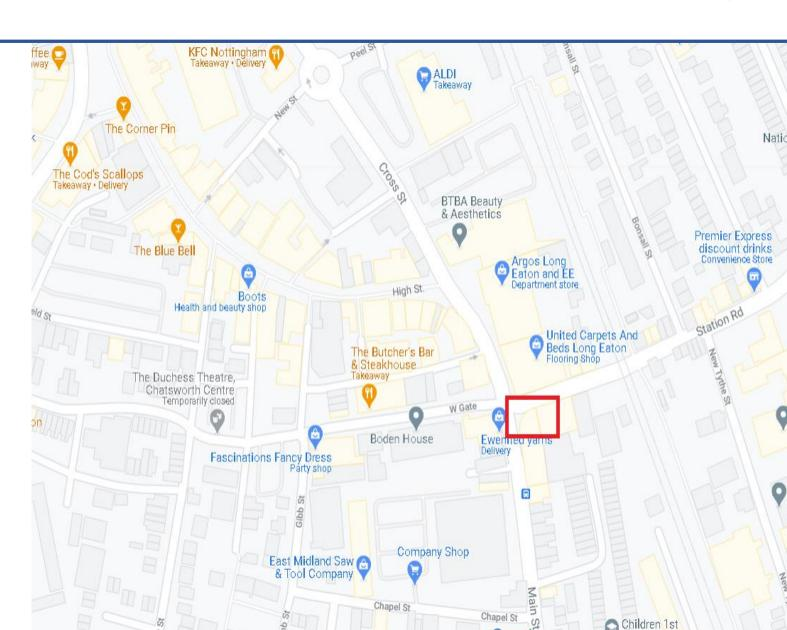






Location:

Long Eaton is a town in the Erewash district of Derbyshire, England, just north of the River Trent, about 7 miles (11 km) south-west of Nottingham and some 8.5 miles (13.7 km) south-east of Derby. The main road through the town forms part of the A6005 and junction 25 of the M1 motorway is on its north-western border. The area around the traffic island in the town centre is called The Green by locals. Long Eaton railway station is on the Midland Main Line. The Erewash Canal passes through the town. There are bus services to the nearby cities of Nottingham and Derby, which depart every few minutes. Other local services include the East Midlands Airport.



Contacts:

To schedule viewings and request further information, please contact Joseph Bachman or Sam Georgev.



Joseph Bachman – COO M: +44(0)77236 19270 E: joseph@bluealpine.com



Sam Georgev – VP Sales & Lettings M: +44(0)75545 57088 E: sam@bluealpine.com



PROPERTY INVESTMENT & DEVELOPMENT

Address:

Blue Alpine Partners Limited

Trading Address: 54 Welbeck Street, Marylebone, London W1G 9XZ

Registered Address: Suite 115, Devonshire House, Manor Way, Borehamwood, Hertfordshire, WD6 1QQ

Disclaimer: Blue Alpine Partners prepares sales and letting particulars diligently and all reasonable steps are taken to ensure that they are correct. Neither a seller nor a landlord nor Blue Alpine Partners will, however, be under any liability to any purchaser or tenant or prospective purchaser or tenant in respect of them. If a property is unoccupied, Blue Alpine Partners may not have all the information required by a prospective purchaser or tenant in its possession, may not be able to obtain it and may not be able to verify all the information which it does hold. Prospective purchasers should make their own investigations before finalising any agreement to purchase or lease.