

www.cwestateagents.co.uk



Fernleigh Close, Winsford CW7 2UY

Offers in the region of £280,000













© 01606 514 152 info@cwestateagents.co.uk

@CWEstateAgent © @CWEstateAgents



Fernleigh Close

, Winsford, CW7 2UY

Offers in the region of £280,000







Entrance Hall

Wood effect flooring, Radiator and stairs to the first floor.

Cloakroom w.c.

Low level w.c. and basin. Double glazed window to front elevation.

Lounge

14'6 x 12'1 (4.42m x 3.68m)

Dining Room

11'8 x 7'5 (3 56m x 2 26m)

Kitchen

Fitted with a range of wall and floor units, work surface over. Intergrated oven and hob with extractor hood over.

Utility Room

Space for washing machine and american style fridge freezer. Door to rear garden.

Conservatory

16'1 x 12'5 (4.90m x 3.78m)

Double glazed sliding doors leading onto the rear garden. Double glazed windows.

Landing

Bedroom One

12'5 x 8'8 (3.78m x 2.64m)

Double glazed to front elevation and radiator.

Ensuite Shower Room

droom Two

15'8 x 8'1 (4.78m x 2.46m)

Bedroom Three

11'0 x 8'6 (3.35m x 2.59m)

Bedroom Four

8'11 x 8'8 (2.72m x 2.64m)

Family Bathroom


Externally

Front - Off road parking for several vehicles.

Enclsoed rear garden.

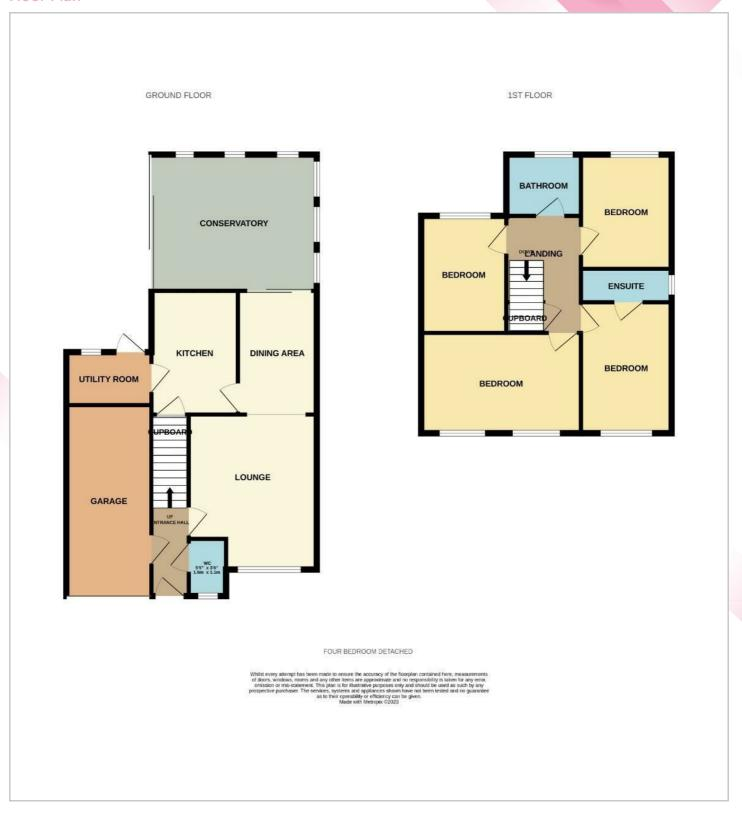








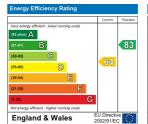
Floor Plan




Viewing

Please contact us on 01606 514 152 if you wish to arrange a viewing appointment for this property or require further information.

Energy Efficiency Graph





These particulars, whilst believed to be accurate are set out as a general outline only for guidance and do not constitute any part of an offer or contract. Intending purchasers should not rely on them as statements of representation of fact, but must satisfy themselves by inspection or otherwise as to their accuracy. No person in this firms employment has the authority to make or give any representation or warranty in respect of the property.





© 01606 514 152 info@cwestateagents.co.uk



