

## **Design Your Office**

With IWG, your clients can design their workspace to create their own branded spaces, with a unique look and feel, all to suit their company culture.

Choose: Work style – Collaboration type – Hosting – Storage – Privacy – Wellbeing and ergonomics



### The options

- Efficient and effective designs
- Ergonomic, high quality furniture
- Configurability and flexibility for different work styles
- A wide range of furniture available at no additional cost
- Options for collaboration and focus spaces
- Options for additional functional rooms
- Choices for alternative postures

### How does it work?

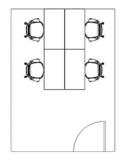
- 1. Tell us what your clients need to have a great day at work
- 2. Do your clients want to work in a team, executive or spacious executive environment?
- 3. Select desk type and accessories
- 4. Pick office enhancements
- 5. Begin a great day at work!



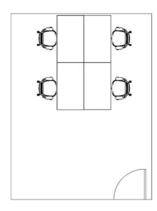
# Design ideas and space styles

Design Your Office to efficiently maximise the space and work style – below are three potential layouts based on an office for four people.

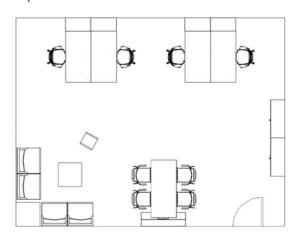
#### Team room



#### Executive



Spacious executive



## Accessorise your space

Add comfort and efficiency with furniture and furnishings





## Style your meeting areas



### **Media meeting**

Add an extra desk and share content on screen



#### Stand and meet

Choose to sit or stand with this standing height setting



### **Informal meetings**

Socialise and meet away from the desk, with chairs easily added or removed



### **Formal meetings**

Fit up to 6 comfortably with easy access to power and connectivity



## **Furniture options**

Add the right furniture to enhance a workspace and tailor it to your clients specific needs.

Desks

Meeting tables

Storage

Seating

Sofas

Chairs

Pouffes and Buoys

Coffee tables

Side tables

Screens

Panels

Desktop power

**Monitor** arms











### Finding the right desk



#### Fixed desk

Available in sizes:

1000x600 mm, 1200x600 mm, 1400x800 mm, 1600x800 mm



#### **Electric sit to stand desk**

Available in sizes:

1200x600 mm, 1400x800 mm, 1600x800 mm



#### **Team bench**

Available in sizes:

D1600xW2400 mm, D1600xW3000 mm



#### Bivi back-to-back desk

W1400xD800 mm for two people



