



MOATENDEN

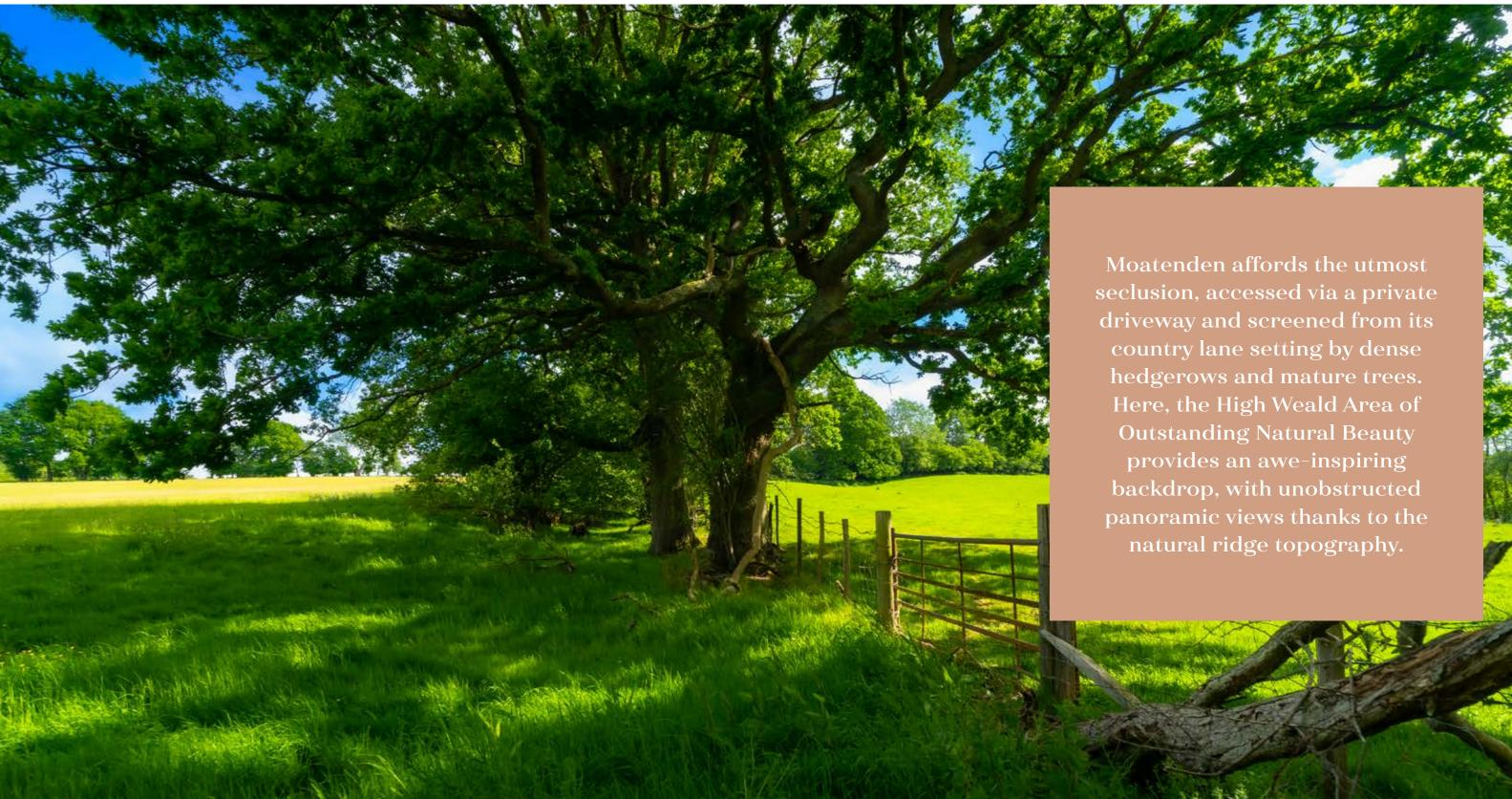
FUNBRIDGE WELLS

Moatenden is a collection of five luxury family homes set around a landscaped courtyard garden, with a nature pond, secure parking and generous gardens that border the Kentish Green Belt. The two detached houses, two semi-detached properties and a detached bungalow offer a rare opportunity to live in some of Royal Tunbridge Wells's finest countryside.

THE

TU







Fields, hedgerows and working farmland surround the new homes, providing habitats for a rich vein of native wildlife. Here you'll find the peace needed to observe birds of prey or simply listen to the dawn chorus as the sun rises.

Just beyond Moatenden is a landscape that beautifully reflects the seasons. The broad ridges, verdant valleys, ancient woodlands and bubbling streams of the Southborough environs are ever changing, and provide a buffer between home and some of the most comprehensive facilities in Kent.

The views are always enticing so why not take a step further into the Garden of England? Pack a picnic, pull on your walking boots and get to know the place you now call home. Choose from a number of public footpaths close to Moatenden and walk with family, friends or just with the simple sounds of farming life. The four-mile Southborough Walk is one of the best places to start. Explore at your own pace, admiring the views of the Medway Valley, the Greensand Ridge and the North Downs.



The countryside you crave

While Tunbridge Wells, Tonbridge and Southborough are all within touching distance - the latter's amenities are a 15-minute walk away -Moatenden is an oasis of countryside calm.

Semi-rural yet sustainable



Southborough is a sustainable town with shops, cafés, bars and restaurants serving local residents. In addition is Southborough Hub - the town's new state-of-the-art focal point, which brings together a medical centre, pharmacy library, community space, sports pavilion and town square.

Southborough is also a location full of hidden gems. Southborough Common is probably the area's best kept secret, with almost 76 acres of open space tucked away behind the landmark St. Peter's Church. Here you can step away from the hubbub and find a new connection with nature among the woodlands, grasslands, heathlands and watercourses.








Now not such a secret, thanks to a glowing review in The Guardian by acclaimed food writer, Grace Dent, is Tallow restaurant. This atmospheric venue is located almost on the boundary of Southborough Cricket Club and has become the food critics's restaurant of choice in Kent.

As well as a burgeoning gourmet scene, Southborough is also known for being within walking distance of some of Kent's best faith and selective secondary schools, including The Skinners School, Tunbridge Wells Grammar School for Boys, Bennett Memorial and Tunbridge Wells Girls' Grammar School.

8

Spoilt for shopping, leisure & social choices



The holy trinity of the Kentish Weald - Tunbridge Wells, Tonbridge and Sevenoaks – are close neighbours of Southborough. All three enjoy exceptional connectivity to London by rail and are located close to major road links, including the A21 and the M25.

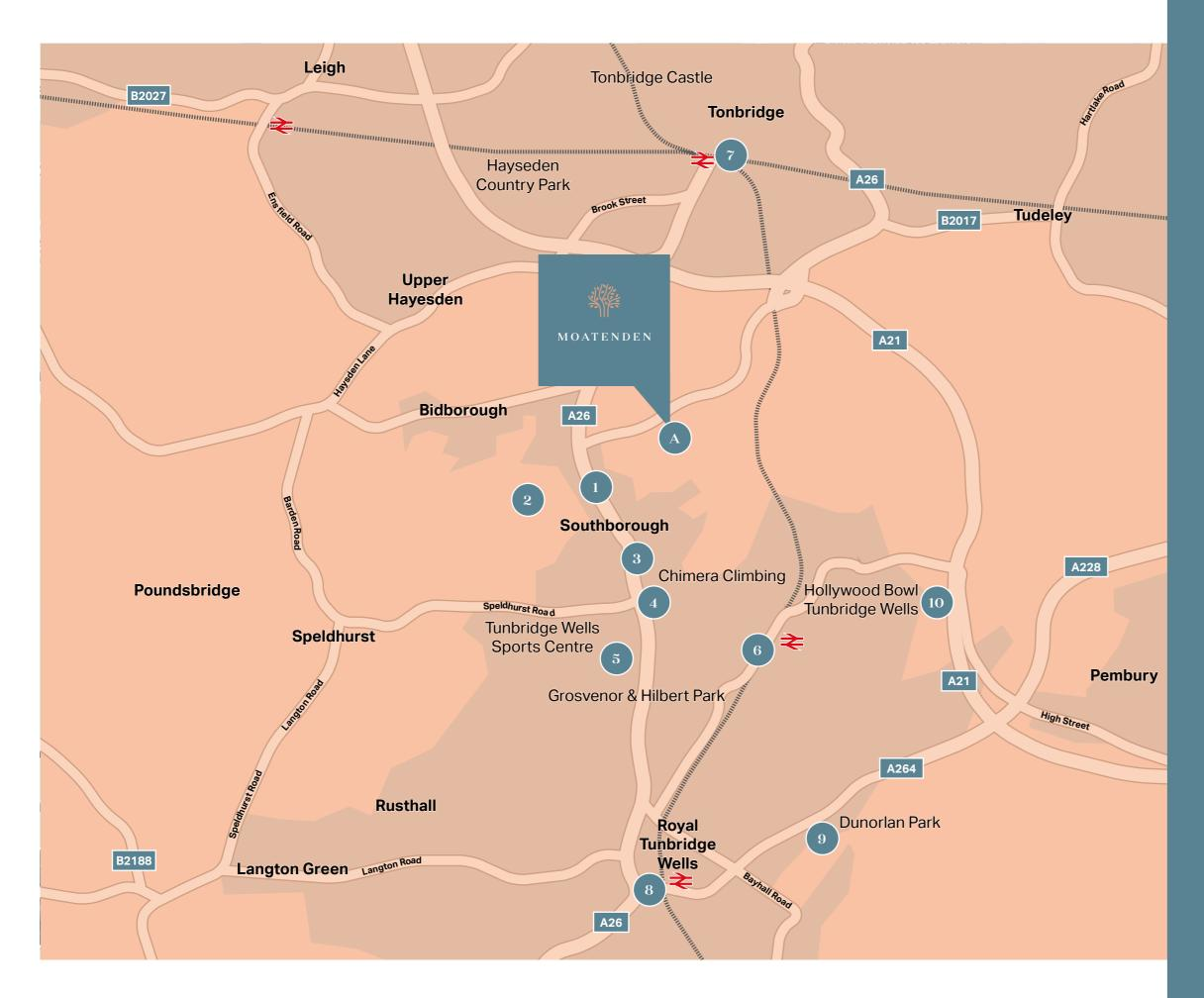
The spa town of Tunbridge Wells is home to The Pantiles, where boutiques, bars and restaurants create an upscale social hotspot. There's also a theatre, shopping complex, traditional High Street, leisure centre and Dunorlan Park - the latter comprising 78 acres of parkland, Victorian gardens and a boating lake.

Sevenoaks retains its status as a premium market town, with a bustling High Street, a plethora of sports clubs, The Stag Cinema, Theatre & Community Arts Centre, The Space performing arts centre and the Kaleidoscope Gallery. The town's 'gatekeeper' landmark is the majestic Knole House & Gardens, with the highly rated Sevenoaks

Tonbridge is steeped in history, with its medieval motte and bailey castle presiding over Tudor buildings and the River Medway. Another centre of educational excellence, the town is home to Tonbridge School, The Judd School and Tonbridge Grammar School for Girls. A stroll along the High Street quickly reveals a burgeoning international cuisine and café culture – a place where ambitious chefs, bakers and baristas hone their skills.







On your doorstep

А.	Moatenden
	Tallow restaurant
2.	Southborough Common
3.	Earl Grey Tea Rooms
4.	Southborough Hub
5.	Tunbridge Wells Sports Centre
6.	High Brooms train station
7.	Tonbridge train station
8.	Tunbridge Wells train station
9.	Dunorlan Park
10.	North Farm bowling and cinema

Moatenden, Vauxhall Lane, Tunbridge Wells, Kent TN4 0XD Siteplan

Moatenden is a development committed to enhancing both the built and natural environment. A landscaping programme created in collaboration with PJC will enrich the local biodiversity and encourage new ecological gains, with bat boxes, bird boxes, lifted tiles within gables and reptile refugia weaved into the design.

4 bedroom home

Computer generated image

Plot 1 Ravenswood 4 bedroom home



Plot 2 Highfield 4 bedroom home



Plot 3 Longmead 5 bedroom home



Plot 4 Holmewood



Plot 5 Meadow Lodge 3 bedroom home



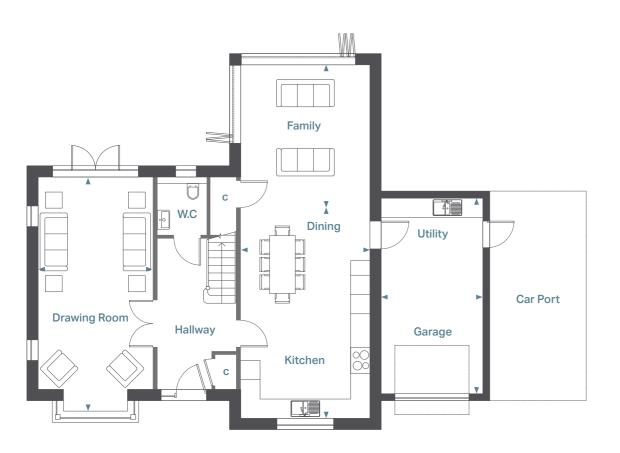
Computer generated images

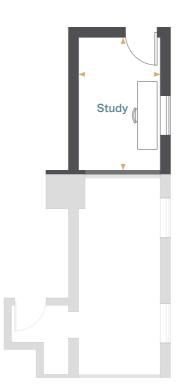
Ravenswood



Ravenswood

Ground Floor





	_
•	Bedroor
	Bedroo
	v

Ground Floor		
Kitchen / Dining	6.56 x 3.97 m	21'6" x 13'0"
Family	4.43 x 3.97 m	14'7" x 13'0"
Drawing Room	7.28 x 3.56 m	23'11" x 11'8"
Garage	6.08 x 3.16 m	19'11" x 10'4"
Study	4.13 x 2.54 m	13'7" x 8'4"

4.56 x 4.02 m	15'0" x 13'2"
4.02 x 3.73 m	13'2" x 12'2"
3.75 x 3.35 m	12'4" x 11'0"
3.75 x 3.14 m	12'4" x 10'4"
	4.02 x 3.73 m 3.75 x 3.35 m

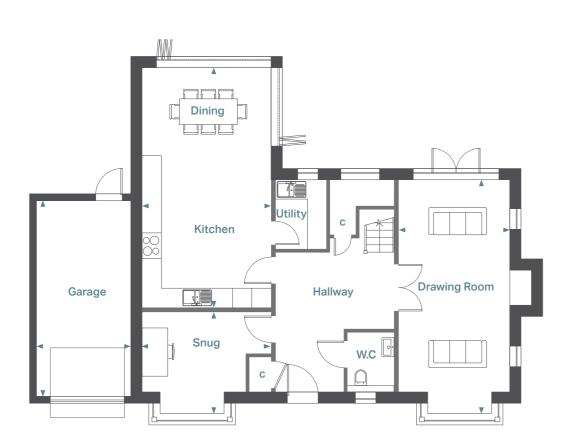


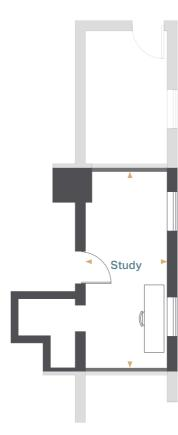
19

Highfield



Highfield







First FloorMaster Bedroom4.02 ×Bedroom 23.97 ×Bedroom 33.54 ×Bedroom 43.47 ×

Ground Floor

Kitchen / Dining	7.46 x 3.97 m	24'6" x 13'0"
Snug	4.02 x 3.16 m	13'2" x 10'4"
Drawing Room	7.28 x 3.46 m	23'11" x 11'4"
Garage	6.09 x 2.73 m	20'0" x 9'0"
Study	6.10 x 2.54 m	20'0" x 8'4"

First Floor

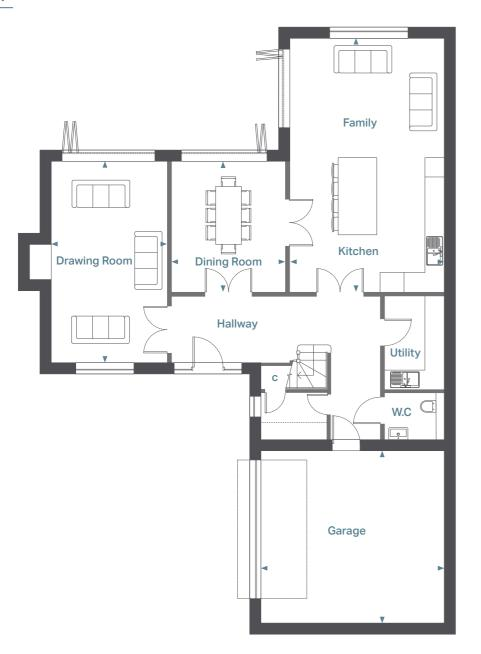
x 3.45 m	13'2" x 11'4"
x 3.37 m	13'0" x 11'0"
x 3.46 m	11'6" x 11'4"
x 2.93 m	11'4" x 9'7"

Longmead



Longmead

Ground Floor



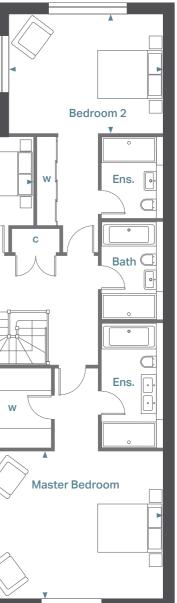
Ground Floor

Kitchen / Family	7.89 x 4.73 m	25'11" x 15'5"
Dining Room	4.07 x 3.53 m	13'4" x 11'7"
Drawing Room	6.19 x 3.61 m	20'3" x 11'10"
Garage	5.70 x 5.36 m	18'9" x 17"7"



First Floor	
Master Bedroom	5.65 x 4.53 m
Bedroom 2	4.75 x 3.71 m
Bedroom 3	3.97 x 3.53 m
Bedroom 4	4.11 x 3.53 m
Bedroom 5	4.12 x 2.57 m





18'5" x 14'8"

15'6" x 12'2"

13'0" x 11'6"

13'6" x 11'6"

13'6" x 8'5"

– Fi	irst	FI	0	01

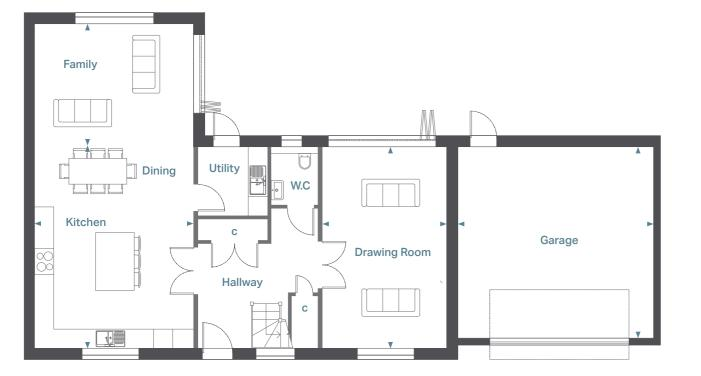


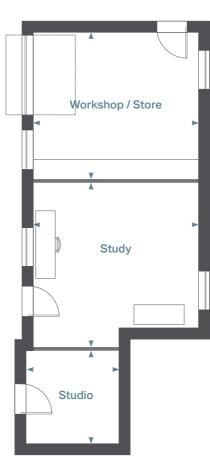
Holmewood



Ground Floor









4.94 x 4.13 m	16'3" x 13'7"
3.89 x 2.87 m	12'9" x 9'5"
3.41 x 3.22 m	11'2" x 10'7"
3.89 x 2.53 m	12'9" x 8'3"
	3.89 x 2.87 m 3.41 x 3.22 m

Ground Floor

Kitchen / Dining	6.31 x 4.94 m	20'8" x 16'3"
Family	4.94 x 3.78 m	16'3" x 12'5"
Drawing Room	6.27 x 3.86 m	20'7" x 12'8"
Garage	6.09 x 5.95 m	20'0" x 19'6"
Workshop / Store	5.14 x 4.56 m	16'10" x 15'0"
Study	5.14 x 5.11 m	16'10" x 16'9"
Studio	2.89 x 2.89 m	9'6" x 9'6"

Ø

First Floor

31

Meadow Lodge



Ground Floor

Meadow Lodge

Master Bedroom Éns. Bedroom 3 С Hallway Bath Kitchen Dining Living Utility Bedroom 2

Ground Floor

Kitchen / Dining	5.06 x 4.42 m	16'7" x 14'5"
Living	5.73 x 4.42 m	18'10" x 14'5"
Master Bedroom	4.47 x 3.03 m	14'8" x 9'9"
Bedroom 2	3.90 x 2.65 m	10'0" x 8'8"
Bedroom 3	3.05 x 2.99 m	10'0" x 9'10"





Annexe		
Study	4.28 x 2.54 m	14'1" x 8'4"
Garden Store	2.55 x 2.54 m	8'4" x 8'4"

Annexe

35

It's all in the detail

日間

11.


1

-

14

100

10



KITCHEN

- and drawers
- .
- •
- •
- •
- •
- •

BATHROOM & ENSUITE

- •
- •
- •
- •
- .
- •
- Shaver Socket •
- Ceramic and porcelain fully tiled walls and floors

SECURITY

- Fully fitted kitchen with Silestone worktops and soft close doors
 - Stainless steel under mounted sink with mixer tap in nickel finish Built-in oven
 - Built-in microwave / Combi Oven
 - Induction hob
 - Cooker extractor
 - Integrated fridge freezer*
- American style fridge Freezer*
 - Integrated dishwasher
- Under wall cabinet LED lighting and sockets
- White sanitaryware with chrome taps
 - Wall mounted basin & vanity cabinets
 - Wall Mounted WC with concealed cisterns
 - Bath filler and deck mounted shower
 - Showers with thermostatic shower controls
 - Overhead Raindance shower to ensuite bathrooms
 - Chrome heated towel rail
- Feature LED lighting

• High security front entrance doors with multipoint locking • Internal intruder alarm with flush control keypad pad to entrance hall. Alarm with connected App for control and monitoring (requires WI-Fi & internet subscription not included)

HEATING, ELECTRICAL & LIGHTING

- Heating and Hot water provided by Air Source Heat Pump
- Underfloor heating to complete Ground Floor
- Smart Heating and Hot Water controls with connected APP (requires WI-Fi & internet subscription not included)
- Radiator Heating to First floor
- Heated Towel Rail to Bathroom and ensuite
 Bathrooms
- TV/Media points to living room and all bedrooms
- Wired for Sky+ HD to all TV points
- Cat 5 network cabling to all media points
- BT points to entrance hall, study*, living room and Master bedroom
- Upgraded Ultrafast Fibre Optic connection for Telephone and Internet
- LED Lighting throughout

INTERIOR FINISHES

- Fitted Wardrobes to Master bedrooms
- Elegant skirting and architraves with white finish
- Matt paint work finish to all rooms
- Internal Oak doors with Nickel furniture
- Staircase with Oak Handrails & Newel posts
- Oak Internal doors with Nickel furniture
- Real Wood Engineered oak flooring to entrance hall, living room and Kitchen areas*
- Alternative Porcelain floor tiling to entrance hall, Kitchen - Family Rooms*
- Neutral tone carpets to bedrooms
- Porcelain floor tiling to bathrooms and ensuites

EXTERNAL FINISHES

- LED Lighting to front and rear of property
- Landscaped front and rear gardens with feature planting and lawns laid to turf
- Natural sandstone paving to paths and rear terrace areas
- External tap to side/rear of property
- External double socket to rear of property

* Plot Specific









Mathew Carpenter, Managing Director.

About

Wedgwood

have established an excellent reputation for developing quality architects and project managers.



Inspiring Designs

Our designers stay abreast of all the latest technology initiatives and interior finishes, so you will not find the same end result in any two of our developments. We are renowned for build quality, high specifications and luxury fittings.





A Dedicated Team

Our Directors and senior personnel are closely involved in all stages of our developments and can often be seen working on site. This hands-on approach ensures the highest standards of craftsmanship by our construction personnel and our meticulous high standards, attention to construction quality and standard of finish are reflected throughout all stages and elements of our developments.

Wedgewood Homes are Build-Zone registered developers and all of our new homes come complete with a 10 year warranty. Our customer service team is second to none and is on hand to ensure that any queries our homeowners have are dealt with speedily and efficiently.









Tel: 01732 824744 wedgewoodhomes.co.uk

Floorplans shown are for approximate measurements only. Exact layout and sizes may vary. All measurements may vary within a tolerance of 5%. The information in this brochure is indicative and is intended to act as a guide only as to the finished product. Accordingly, due to our policy of continuous improvement, the finished product may vary from the information provided. This brochure should not be relied upon as accurately describing any of the specific matters described by any order under the Property Misdescriptions Act 1991. This information does not constitute a contract, or warranty. The dimensions given on plans are subject to minor variations and are not intended to be used for carpet sizes, appliance sizes or items of furniture.