



Flinn Close, Boley Park, Lichfield, WS14 9YU

Offers Over £360,000







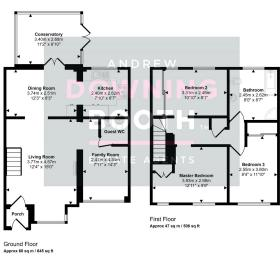


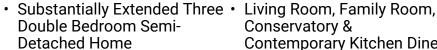


There isn't much that comes to the market like this! A substantially extended three double bedroom semi-detached home at the head of a cul-de-sac in the highly desirable development of Boley Park. This property offers a huge amount of accommodation for a semi-detached home, and comes to the market well appointed throughout. Comprising an entrance porch, living room, family room with guest WC off, a beautiful contemporary kitchen diner and conservatory. Upstairs are three bedrooms, all doubles, as well as a modern and large family bathroom. The property sits on a generous plot with attractive mature garden to the rear and a block paved drive providing plenty of off street parking. Sitting at the City end of Boley Park, this property is ideally located for the city centre and Lichfield City Station, so what more is there to want?! Call us and book in an early viewing!










· Driveway Providing Ample Parking

Conservatory & Detached Home Contemporary Kitchen Diner
• Guest WC & Family Bathroom • Sitting In A Cul-De-Sac Position In The Highly Desirable Boley Park

 Generous, Mature Rear Garden







Address: Units 6-8 City Arcade, Bore Street, Lichfield, WS13 6LY Tel: 01543 396677

E: lichfield@andrewdowningbooth.co.uk W: www.andrewdowningbooth.co.uk