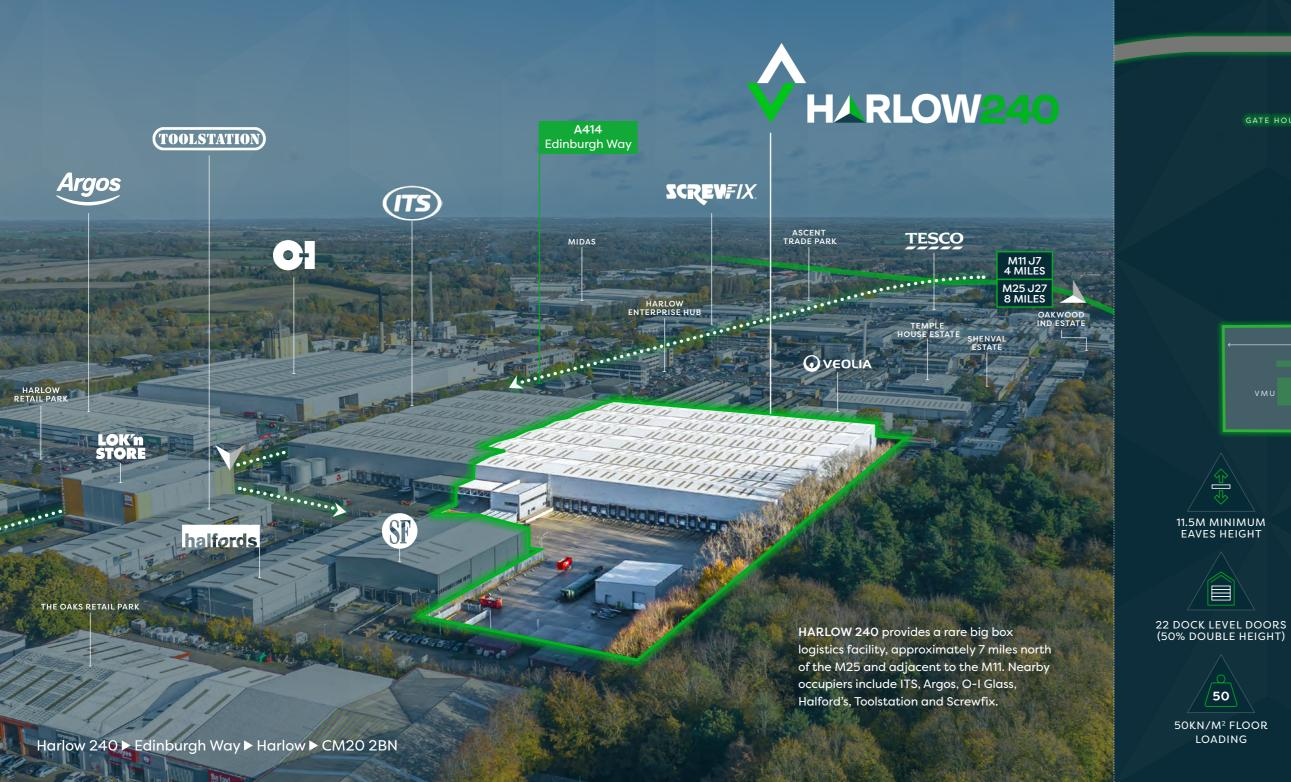


CBRE DTRE







∫50 \

LOADING



UNIT











AIR-CONDITIONED

OFFICES & WAREHOUSE



SECURE YARD UP TO 115M

24/7 SECURITY

UPON REQUEST

Description

The property provides a well specified modern distribution warehouse constructed in 2008 comprising 240,089 sq ft including offices across ground and first floors. The unit is refurbished and available for immediate occupation.

REA	SQ FT	SQ M
ound Floor	233,131	21,658.6
st Floor Offices	2,788	259
ИU	4,170	387.4
DTAL	240,089	22,305

All areas are calculated on a gross external area basis (GEA)







The property is located in Harlow and benefits from excellent connectivity to the M11 (4 miles) and M25 (7 miles) motorways and Stansted Airport (8 miles).

By rail, Harlow provides a journey time of 31 minutes journey to London Liverpool Street and 20 minutes to Stansted Airport.

Edinburgh Way is an established industrial location within Harlow with surrounding occupiers including Wickes, Halfords, Screwfix, B&Q, Curry's, ITS, Toolstation and Argos.












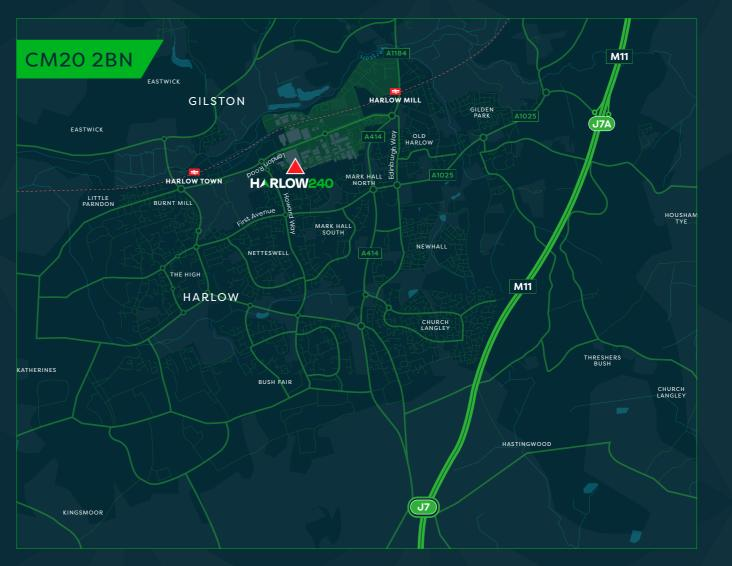












Demographics



574,000

People live within a 30 minute drive time of Harlow 240



Average Gross Pay

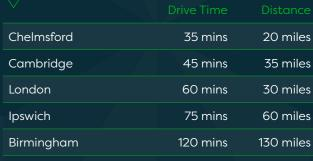
Average gross pay is approximately 13% less than the wider South East



27m Passengers Per Year

London Stansted (20 min drive) is the 3rd busiest airport in London; fourth-busiest in the UK

	Drive Time	Distance
M11 (J7a)	10 mins	4 miles
M25 (J27)	14 mins	8 miles
A1 (M) (J4)	25 mins	20 miles
M1 (J21a)	38 mins	31 miles
0)		



V V	Drive Time	Distance
Stansted Airport	20 mins	13 miles
London City Airport	39 mins	24 miles
Heathrow Airport	69 mins	55 miles
Gatwick Airport	80 mins	61 miles

	Drive Time	Distance
oury	35 mins	31 miles
ndon Gateway	45 mins	32 miles
kestone	85 mins	84 miles
ixstowe Port	93 mins	74 miles

135 mins 116 miles

Southampton Port



Terms

Available to let on a new internal repairing and insuring lease direct from the Landlord for a term by agreement.

Rates

The rateable value (April 2023) is £2,020,000 (source - VOA). Parties are advised to make their own enquiries.

Legal Costs

Legal costs will be incurred from the transaction.

Service Charge

A service charge will be payable and an estimation of this can be provided on request.

EPC

The property has an EPC rating of B.

Rent

On application.

Viewings

For further information or if you wish to arrange a viewing, please contact:

CBRE

HANNAH STAINFORTH

Hannah.Stainforth@cbre.com 07500 990 467

JOE AHERNE

Joseph.Aherne@cbre.com 07501098788

ALEX SCHOFIELD

Alex.Schofield@cbre.com 07971 067 984

DTRE

RICHARD HARMAN

richard.harman@dtre.com 07776 200 143

CHARLIE WING

charlie.wing@dtre.com 07483 068 030

MADDIE MORIARTY

maddie.moriarty@dtre.com 07545 582 097

© 2023 CBRE, Inc. All rights reserved. This information has been obtained from sources believed reliable, but has not been verified for accuracy or completeness. You should conduct a careful, independent investigation of the property and verify all information. Any reliance on this information is solely at your own risk. CBRE and the CBRE logo are service marks of CBRE, Inc. All other marks displayed on this document are the property of their respective owners, and the use of such logos does not imply any affiliation with or endorsement of CBRE. Photos herein are the property of their respective owners. Use of these images without the express written consent of the owner is prohibited. November 2023