





Kennedy & Foster

31 Sycamore Close

Biggleswade SG18 0HY

Guide Price £340,000

- CUL DE SAC LOCATION
- FAIRFIELD DEVELOPMENT
- EXTENDED 3 BEDROOM END TERRACE
 - GARAGE

- STUDY/PLAYROOM
- LOUNGE/DINING ROOM
- KITCHEN/BREAKFAST ROOM
- CONSERVATORY







Situated in a cul de sac location on the Fairfield Development, this EXTENDED, end of terrace property that offers good accommodation as follows: Entrance hall, study / playroom, lounge/dining room, kitchen/breakfast room, conservatory, 3 bedrooms with potential to create 4th bedroom and bathroom. The property has generous gardens and a garage and drive for one car. Contact Kennedy & Foster the Sole Agency to arrange your viewing.

UPVC DOUBLE GLAZED FRONT DOOR INTO:

ENTRANCE HALL

Stairs to first floor, coving to ceiling. Doors to:

STUDY/PLAYROOM

10' 9" x 7' 08" (3.28m x 2.34m) Double glazed frosted window to side, electric wall heater.

LOUNGE/DINING ROOM

23' 03" x 11' 03" (7.09m x 3.43m) Electric fire, coving to ceiling, double glazed window to front, door to conservatory and door to kitchen.

CONSERVATORY

Sliding patio door to rear garden, tiled floor.

KITCHEN/BREAKFAST ROOM

16' 09" x 8' 08" (5.11m x 2.64m) Wall, base and drawer units with work surfaces over, space for dishwasher, oven and fridge. Sink with mixer tap, wall mounted warm air unit, tiled floor, double glazed window to rear, coving to ceiling, door to rear garden.

FIRST FLOOR LANDING

Airing cupboard with Cylinder and shelving, access to loft hatch. Doors to:

BEDROOM ONE

16' 01" x 12' 00" (4.9m x 3.66m) Two uPVC double glazed windows to front, laminate flooring, built in shelving.

BEDROOM TWO

20' 06" x 7' 08" (6.25m x 2.34m) Wall mounted electric fire, coving to ceiling, dual aspect double glazed windows

BEDROOM THREE

10' 11" x 7' 08" (3.33m x 2.34m) Double glazed window to rear, coving to ceiling, laminate flooring.

BATHROOM

Bath with mixer tap and shower over, pedestal basin, low level W/C, frosted double glazed frosted window to rear.

OUTSIDE

FRONT GARDEN

Enclosed Garden with shingle and shrubs. Gated side access leading to:

REAR GARDEN OF A GENEROUS SIZE

Laid to lawn, shrubs, paved patio, two sheds, lean to storage shed, gated side access.

GARAGE

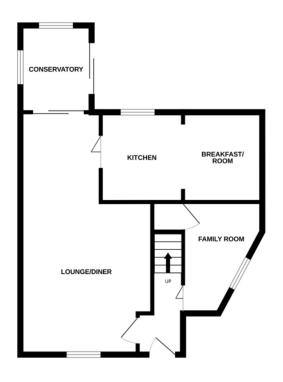
Situated close by with drive for one car to front.

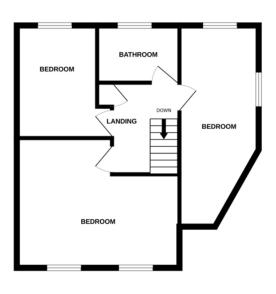






GROUND FLOOR 1ST FLOOR





Whilst every attempt has been made to ensure the accuracy of the floorplan contained here, measurements of doors, windows, rooms and any other lems are approximate and no responsibility to taken for any error, prospective purchaser. The services, systems and applicance shown have been tested and no guarantee as to their operability or efficiency can be given.

Made with Merchyc 60203

COUNCIL TAX BAND

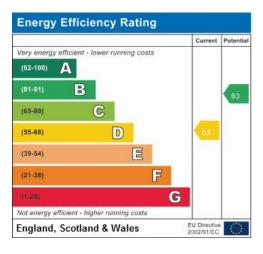
Tax band C

TENURE

Freehold

LOCAL AUTHORITY

Central Bedfordshire Council



OFFICE

2 Market House Market Square Biggleswade Bedfordshire SG18 8AQ T: 01767 601122

E: sales@kennedyfoster.co.uk

Agents Note: Whilst every care has been taken to prepare these particulars, they are for guidance purposes only. All measurements are approximate are for general guidance purposes only and whilst every care has been taken to ensure their accuracy, they should not be relied upon and potential buyers/tenants are advised to recheck the measurements