



Bessemer Place, Greenwich, London, SE10

Leasehold (250 years from 2004)

This light and spacious two double bedroom apartment on the 1st floor with parking, located in the popular Platinum Riverside development.

Key Features

- Concierge & gym services
- Walk to North Greenwich station
- · Large balcony & communal grounds
- · Bright and spacious

- Council Tax: D
- Service Charge: £1,920 P/A
- Ground Rent: £100 P/A
- EPC: B

The accommodation comprises; large entrance hall with build in double cupboard and doors to each room. An open-plan living/kitchen and dining area (20'1 x 16'1) sq ft and opens onto a private balcony. Two good sized double bedrooms, master with built in wardrobes and a separate family bathroom finishes off the property.


The site benefits from a residents gym and concierge, the property also boasts a short walk to North Greenwich underground station for the Jubilee line.


















Bessemer Place, SE10

Approximate Gross Internal Area = 72.5 sq m / 780 sq ft

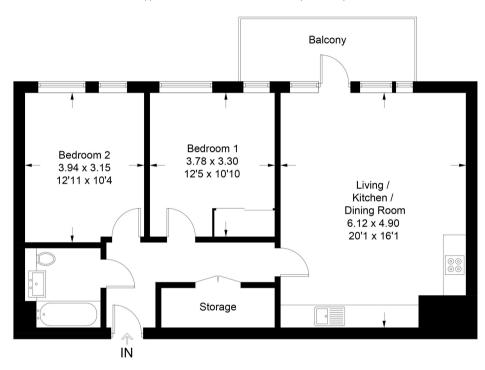


Illustration for identification purposes only, measurements are approximate, not to scale. Fourlabs.co @ (ID1136513)

