





2 Chapel Row

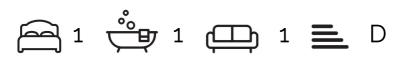
, Nantwich, CW5 5EX

This one bedroomed mid terraced house is set in a quiet row just off Welsh Row in Nantwich. Just a short walk to the town centre this property is ideal for a professional person. Currently undergoing some renovations this property will be freshly painted throughout with new flooring downstairs and a new carpet in the bedroom.

Accommodation comprises lounge leading to compact kitchen with fitted units and oven and door to rear yard. Upstairs there is a double bedroom and bathroom with shower over the bath. Rent excludes all utilities and is council tax band A.

£650 PCM

2 Chapel Row , Nantwich, CW5 5EX






Tel: 01270 216478




Directions

Tel: 01270 216478



Floor Plan

These particulars, whilst believed to be accurate are set out as a general outline only for guidance and do not constitute any part of an offer or contract. Intending purchasers should not rely on them as statements of representation of fact, but must satisfy themselves by inspection or otherwise as to their accuracy. No person in this firms employment has the authority to make or give any representation or warranty in respect of the property.



Registered Office: 35 Ashley Meadow, Haslington, Cheshire, CW1 5RH Company Number: 12071797