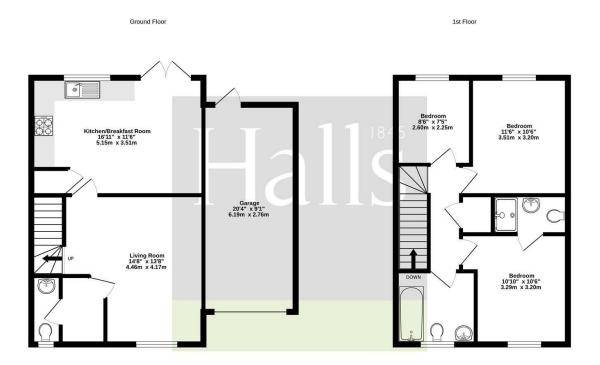
# Plot 11 Whittington Grange, Gobowen, Nr Oswestry, SY11 3FQ




TOTAL FLOOR AREA: 1109sq.ft. (103.0 sq.m.) approx.
Whist every attempt has been made to ensure the accuracy of the floorpian contained here, measurements of doors, windows, notine and my other ferm are appropriate and on exponentially is taken for any extent of a consistent or resistantent. This plant is of illustrative purposes only and should be used as such by any prospective purchaser. The services, systems and appliances shown have not been tested and no guarante as to their operability or effectinely can be given.

Property to sell? We would be delighted to provide you with a free no obligation market assessment of your existing property. Please contact your local Halls office to make an appointment. Mortgage/financial advice. We are able to recommend a completely independent financial advisor,

who is authorised and regulated by the FCA. Details can be provided upon request. **Do you** require a surveyor? We are able to recommend a completely independent chartered surveyor. Details can be provided upon request.

# **Energy Performance Rating**





01691 622 602

# Ellesmere Sales

The Square, Ellesmere, Shropshire, SY12 0AW E: ellesmere@hallsgb.com







IMPORTANT NOTICE. Halls Holdings Ltd and any joint agents for themselves, and for the Vendor of the property whose Agents they are, give notice that: (i) These particulars are produced in good faith, are set out as a general guide only and do not constitute any part of a contract (ii) No person in the employment of or any agent of or consultant to Halls Holdings has any authority to make or give any representation or warranty whatsoever in relation to this property (iiii) Measurements, areas and distances are approximate, Floor plans and photographs are for guidance purposes only (photographs are taken with a wide angled / zoom lenses) and dimensions shapes and precise locations may differ (iv) It must not be assumed that the property has all the required planning or building regulation consents. Halls Holdings, Bowmen Way, Shrewsbury, Shropshire SY4 3DR. Registered in England 06597073.



Plot 11 Whittington Grange, Gobowen, Nr Oswestry, SY11 3FQ

# (Plot 11)

An architect designed three bedroom semi-detached family house within a small and select new development situated in a sought after location on the outskirts of Gobowen, perfectly positioned for commuters north and south.







Oswestry (2.5 miles), Ellesmere (7 miles), Shrewsbury (17 miles). (All distances approximate)

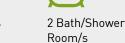


Room/s





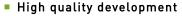
3 Bedroom/s











Modern layout inc. 3 bedrooms

Around 900 sqft

Private parking and gardens

Attached single garage

Popular edge of village location

#### **DESCRIPTION**

Halls are delighted with instructions to offer Plot 11, Whittington Grange, Gobowen, near Oswestry, for sale by private treaty.

Plot 11 is an architect designed three bedroom semi-detached family house within a small and select new development, situated a short distance from the popular village of Gobowen and within a short commute (1.1 miles) to the A5 trunk road providing easy access north and south.

The internal accommodation, which has been designed to provide a family friendly and sociable living space, provides, on the ground floor, a Reception Hall, Kitchen/Dining Room, Living Room and downstairs Cloakroom together with three first floor Bedrooms (Bedroom 1 with Ensuite) and a Family Bathroom. The property will have the benefit of double glazed windows and doors throughout, an Air Source heating system and a Q Assure Build Ltd warranty.

Outside, the property will benefit from a tarmacadam drive providing ample parking space leading to an attached single

The garden areas will be cleared, cultivated and top soiled allowing a purchaser the possibility of landscaping to their owns tastes and preferences

The sale of Plot 11, Whittington Grange, does, therefore, provide an excellent opportunity for purchasers to acquire a newly constructed architect designed family home in this particularly pleasant edge of village location.

Whittington Grange Phase 1 is constructed and occupied. Phase 2 (which plot 11 is a part of) is now constructed and ready for occupation. Phase 3, the final phase, is due to commence

# SITUATION

Whittington Grange is situated between the villages of Gobowen and Whittington, both of which have a range of local shopping, recreational and educational facilities to serve most day-to-day needs. Gobowen also benefits from a mainline railway station. The larger centres, also, of Oswestry (2.5 miles), Ellesmere (7 miles) and the county towns of Shrewsbury (17 miles) and Chester (25 miles), are also all within easy motoring distance and offer a more comprehensive range of amenities of all kinds.

## **GROUND FLOOR**

-Reception Hall

-Cloakroom

-Living room: 4.46m x 4.17m (with staircase to first floor)

-Open plan Kitchen/Dining Room: 5.15m x 3.51m Fully fitted kitchen including a 1.5 bowl stainless steel sink unit (H&C) with roll topped work surface areas, base units incorporating cupboards and drawers, integrated appliances including a Lamona dishwasher, four ring halogen hob unit with extractor hood over and matching oven below, integrated fridge and freezer, planned space for an appliance, matching eye level cupboards, double opening fully glazed doors in to the rear patio area, a door in to a recessed understairs storage cupboard.





#### FIRST FLOOR

Landing Area - inspection hatch to roof space, door in to the Airing Cupboard housing the hot water cylinder.

-Bedroom 1: 3.29m x 3.2m

-En-Suite Shower Room

-Bedroom 2: 3.51m x 3.2m -Bedroom 3: 2.60m x 2.25m

-Family Bathroom

Please note: measurements have been provided by the developer and should be treated as approximate measurements only.

### OUTSIDE

Outside, the property is approached over a tarmacadam drive providing ample car parking space leading to an attached single garage,

#### SINGLE GARAGE

20'3" x 9'0" (6.19m x 2.76)

There is a QUBEV Smart electric car charging point on the side of the garage.

The gardens include a lawned front garden with paved pathway leading to the front entrance door.

The garden includes a paved patio area and will be cleared, cultivated and top soiled allowing a purchaser the possibility of landscaping to their owns tastes and preferences



# RESERVATION PROCESS

A reservation fee of £2000.00 (to be held by Quatrefoil Homes) will be required on an agreement of an offer to reserve the property. An exchange of contracts will need to take place within 8 weeks of the issue of the draft contract with a completion date to be confirmed. However, should the purchasers not proceed to an exchange of contracts within the required timescale, Quatrefoil Homes reserve the right to re-market the property and return the reservation fee to the purchaser's with an amount deducted to cover aborted legal fees (maximum amount to be retained is £750, plus VAT).

### **SERVICES**

We understand that the property has the benefit of mains water, electricity and drainage. We are informed that the property is situated in an area capable of receiving ultra fast broadband.

The property is said to be of freehold tenure and the vacant possession will be given on completion of the purchase.

# MANAGEMENT CHARGE

We are advised that a management charge in the region of £250 per year will be chargeable, to cover the maintenance of the communal areas

### LOCAL AUTHORITY & COUNCIL TAX

Shropshire Council, Shirehall, Abbey Foregate, Shrewsbury, Shropshire SY2 6ND.