ROSALINDFRANKLIN.CO.UK

#### THE EVOLUTION.

## ROSALIND FRANKLIN LABORATORY

Leamington Spa

Y

# A FUTURE-FORWARD OPPORTUNITY

236,231 SQ FT OF STATE-OF-THE-ART, FULLY FITTED CL2 LABORATORY FACILITIES.



#### Vast and flexible. Diversely compatible. Conveniently accessible.

Suitable for multiple use across health, MedTech and life sciences, this facility is currently fitted out with 9 lines of CL2 laboratory space. Whether you require to occupy RFL in its entirety or lab by lab, the self-contained space is configured with state-of-the-art facilities and equipment.

The possibilities for repurposing are as numerous as those for collaboration in this sought-after area, with its universities and medical schools, opportunities for local talent, and easy access to Midlands Engine businesses.

RFL is named after Rosalind Franklin, one of the 20th century's pre-eminent interdisciplinary research scientists. This built-for-purpose facility honours her legacy of scientific inquiry for the benefit of humanity. Work together with like-minds, or take it over in a quick move; RFL is waiting to work with you.

> Expand your life sciences needs at RFL.

ROSALINDFRANKLIN.CO.UK



# THE REGION FOR INNOVATIVE RESEARCH THE HOME OF DATA-DRIVEN KNOWLEDGE

# 4.7m

diverse genetic population for the surrounding region, ideal for clinical trials

# 2nd

largest clinical trials cluster in Europe

6m+

population within a one hour drive time

20% of the UK's medical

students from 7 leading medical schools

8

local leading hospitals

35+

regional centres of clinical research excellence within the West Midlands

of the UK's Health Data Research hubs -**PIONEER and INSIGHT** 

A region of huge opportunity for bench to bedside research and development.

INVEST WEST MIDLANDS











BIRMINGHAM UK







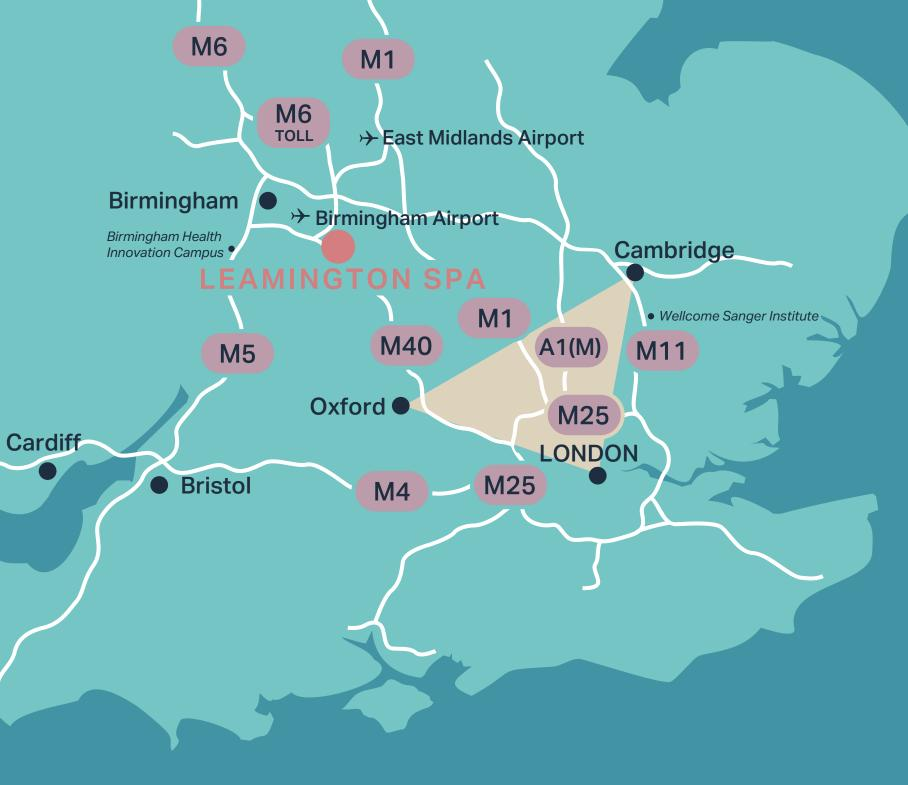




#### Aston University

UNIVERSITY<sup>OF</sup> BIRMINGHAM

3



# CONNECTIONS A STRATEGIC POSITION

RFL's position is between the Golden Triangle of London, Cambridge and Oxford, and Birmingham, the country's emerging tech hub. It has ideal connectivity for national and international travel and collaboration, with 90% of the UK population within 4 hours.

Leamington Spa has excellent motorway links via the M40, and is well-placed within the UK Life Science ecosystem of infrastructure and occupiers.



#### Ð

M42
BIRMINGHAM

M40

#### **TRAIN TIMES FROM** LEAMINGTON SPA

Birmingham — 33 mins

**Oxford** — 29 mins

**Coventry** — 11 mins

London — 1hr 22 mins

#### ...

#### WELL-SERVICED BY **MOTORWAY LINKS**

**M40 J13** — 3 miles

**M45** — 12 miles

**M6 J2** — 15 miles

**M42 J13** — 19 miles

#### **DRIVE TIMES TO UK AIRPORTS**

Birmingham — 34 mins

East Midlands — 55 mins

Heathrow — 1hr 19 mins

Luton — 1hr 16 mins

Manchester — 1hr 26 mins

ROSALIN

FRANKLIN.CO.UK








A hotspot for UK data-driven innovation.







# LOCATION VIBRANT AND PICTURESQUE

Leamington Spa has a history of prosperity and wellbeing. Regency boulevards and beautiful parks surround a lively centre, full of independent shops and high street brands, as well as welcoming pubs and diverse places to eat and socialise.

Regular seasonal events, festivals and markets bring year-round interest. Ranked by Rightmove as one of the happiest places to live in Britain for its community, affordability and services, offering the perfect place to achieve that work-life balance.

*	<u> </u>		Ψ¶	
LEISURE	RETAIL		FOOD & BEVERAGE	
PureGym	Next	H&M	Nando's	Zizzi
Nuffield Health	M&S	Pandora	Côte	Wagamama
Jephson Gardens	Boots	Superdry	Giggling Squid	Carluccio's
Warwick Castle	TK Maxx	Seasalt Cornwall	Turtle Bay	Costa
Art Gallery & Museum	White Stuff	Oliver Bonas	Las Iguanas	Starbucks









# ACENTRAL COMMUNITYA FUTURE-PROOF FIT-OUT

Originally developed by UKHSA to ship and process around 75,000 Coronavirus tests per day, the property represents a rare opportunity for occupiers or operators to adapt and make use of this fullyfitted, self-contained CL2 facility.

In addition to flexible lab lines and dedicated offices, the site offers a large opportunity space as well as breakout areas. The dedicated, secure reception has its own waiting area, meeting rooms and WCs, while barriers ensure additional levels of security.

Within the amenity block is a central community space for staff or a mix of companies to gather, promoting sociable interaction and professional collaboration, including seating areas and a modern kitchen facility. There is also access to locker rooms and shower facilities.



00 The largest facility of its kind in the UK, and one of the largest in Europe.



DEDICATED RECEPTION

MEETING ROOMS



SEATING AREA

SECURE ENTRANCE & EXIT BARRIERS

**G7**.7.4

COLLABORATION AREA

> LOCKER ROOMS

WAITING AREA

**STAFF CANTEEN &** 

COFFEE ZONE

SHOWER & WC FACILITIES



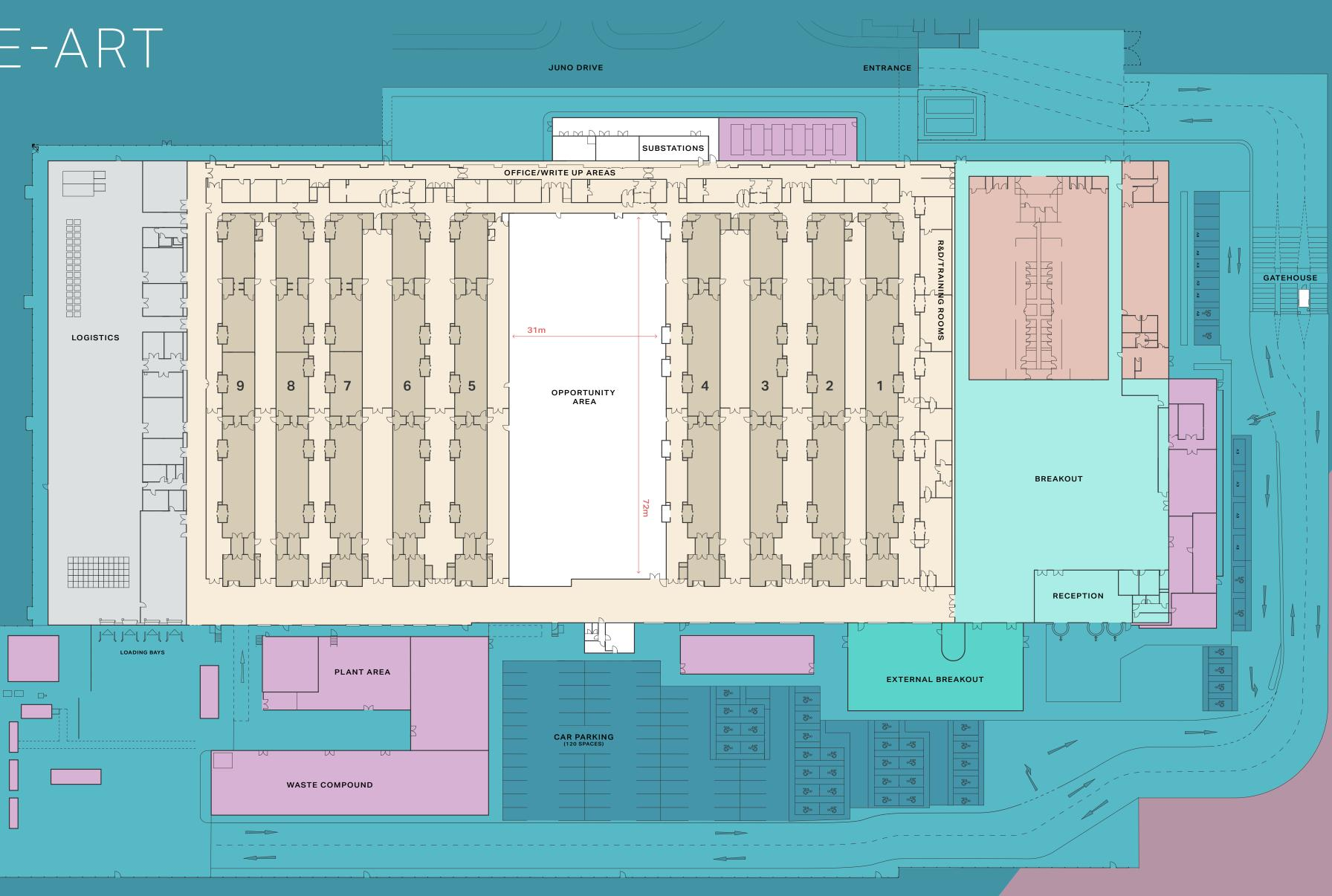


# STATE-OF-THE-ART SPACES

#### TAILORED TO YOUR NEEDS

The scale of RFL has to be seen to be appreciated. Internal and external areas have been designed to allow for maximum capacity, multiple capabilities and real flexibility. The main lab area of 9 lines is supported at each end by logistics and office/welfare facilities.

AREA	SIZE (GIA)
Lab Lines	
Total Lab Area	146,984 sq ft
Breakout	21,443 sq ft
Welfare Block (GROUND FLOOR)	11,457 sq ft
Modular Offices (FIRST FLOOR)	11,457 sq ft
Offices (ground floor)	4,115 sq ft
Offices (FIRST FLOOR)	4,115 sq ft
Logistics	26,273 sq ft
Plant Areas	4,128 sq ft
External Breakout	6,259 sq ft
Total	236,231 sq ft



# ROSALINDFRANKLIN.CO.UK



# LAB LINES

#### BUILT-IN POSSIBILITIES

Currently fitted out into nine lines of Containment Level 2 lab space, this configuration is entirely flexible. Designed to accommodate change, each individual lab line can also be adapted to different purposes.





CLEAN CORRIDOR



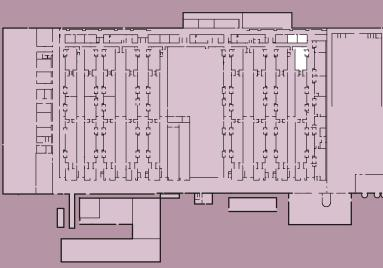


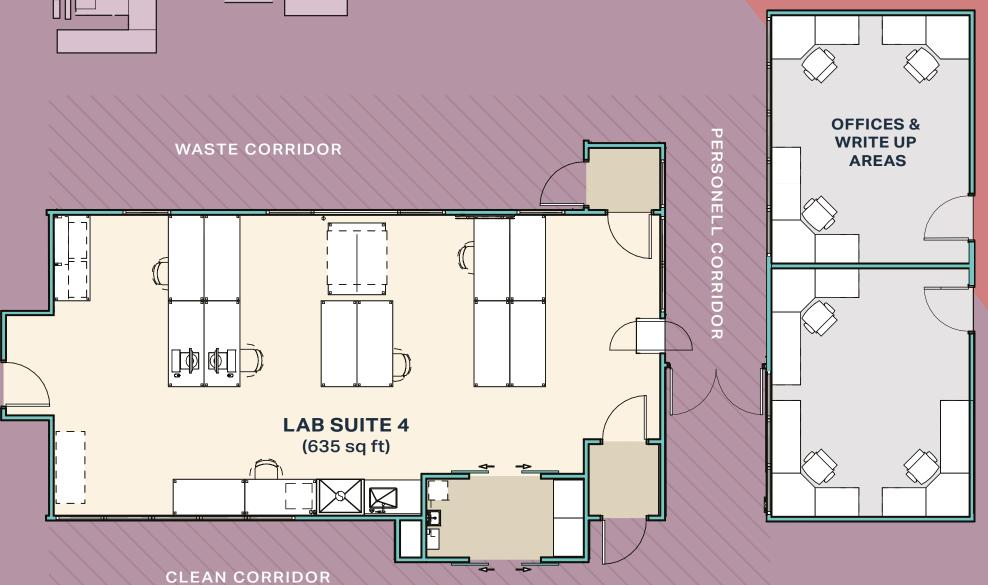




# INDIVIDUAL LABS

At RFL, all lab areas are accessible through ante rooms to both clean and waste corridors, conveniently located either side of the lab lines. Each line is designed to optimise linear end-to-end workflows, comprised of four separate biological laboratories. Separate power, lighting and heating/ cooling to each lab line brings the reassurance of enhanced resilience to its users. Towards the end of the line are located a mixture of additional labs, tea points, private offices and write-up areas.







#### LAB SPECIFICATION

- Containment Level 2 (CL2)
- Pass-through chambers from laboratory to corridor
- ► PPE lobbies
- Overhead gantry level accessible building service / M&E infrastructure
- Facial recognition access control system to each lab line
- Air handling units (minimum of 8 AC/H) within gantry level
- Tempered fresh air ventilation (HVAC) system with terminal heating/cooling

- ► Wet seal anti-static vinyl floors
- ► Floor to ceiling height of 3.1m
- ► 4.2m to structural steel frame
- ► LED LG3 lighting
- Compressed air
- Airlock pressure containment lobbies to each suite
- Flexible and independent air conditional pressure systems (-30 tp + 30) for twoway containment
- Cooling load 1.05 20.2 kW across different areas
- ► Diversified electrical load of 1.4 22.7 KVA across different areas
- ► CAT 5 cold water supply
- ► RO water system
- Lab waste water & vacuum drainage
- Power sockets within dado rail trunking
- ► WiFi throughout
- Networked environmental monitoring system for cold chain
- ► Noise reduction baffles
- Dirty & clean corridors (4 5.75m wide)
- Flexible goods loading
- Fire wall between lab & welfare areas



10







3 LARGE CONFERENCE ROOMS



PASSENGER LIFT



SPRINKLERS

RAISED FLOOR & PERIMETER TRUNKING

 $\diamond$ 



VENTILATION SYSTEM



FLOOR TO CEILING





10 GB INTERNET CONNECTION

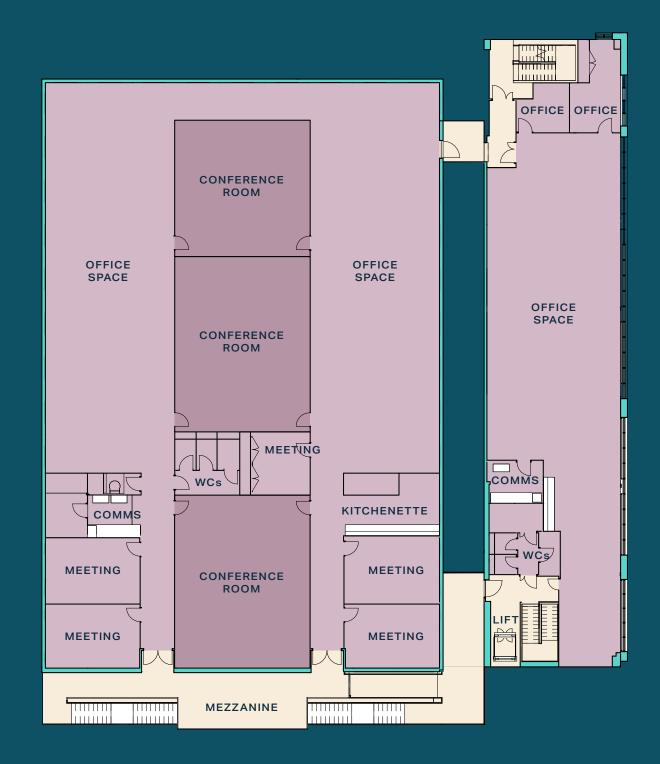




# <image>

# OFFICE SPACE READY TO BE RECONFIGURED

A mixture of open plan and meeting rooms makes this a flexible base for desk- and client-facing teams. Three spacious conference rooms provide a comfortable setting for larger numbers of attendees, whilst a selection of smaller offices cater for more private meetings.







# OPPORTUNITY Space

#### 23,940 SQ FT TO MAKE YOUR OWN

This full-height open area comprises approx. 31m x 72m of concrete slab flooring. Located between lab lines 4 and 5, gantries and air handling are already pre-installed. Vehicular access is available via the dock loading bay, making this space suitable for multiple uses or users.

The opportunity space allows for further flexible development of the property's infrastructure. A range of activities and technologies can be supported here, with the potential for an additional three lab lines or the construction of a bespoke CL3 facility.







 $\checkmark$ TOTAL OF 26,273 SQ.FT

DEDICATED OFFICE & WELFARE FACILITIES

15M FLOOR-TO-CEILING RACKING

,\_\_\_; 4 X DOCK LEVEL LOADING BAYS

CONTROLLED MATERIALS STORAGE AREA



SPRINKLER SYSTEMS

2 X RAMP ACCESS LOADING BAYS

Ŋj VACUUM DRAIN COLLECTOR

FLOOR-TO-CEILING RACKING

# ON-SITELOGISTICS DELIVERIES MADE SIMPLE

A somewhat unique point within this property is its logistical area, a feature of very few other labs. It allows for the storage for medical deliveries with on-site forklifts, as well as floor-to-ceiling racking areas.







14





### SERVICE AREAS **ADDITIONAL INFRASTRUCTURE**

Access to the logistics area is separate, beyond the main car park, to free up the flow of traffic around the site. Set up with both dock and ramp loading bays, the area is managed by its own site office and backed up by diesel generators and transformers.



#### ETHANOL STORAGE

AREA(S)

ပါပြ

COMPRESSED AIR SHED

COLD WATER TANK

3.25 MVA (FROM THE **GRID) & SUBSTATION** 

 $\mathbf{a}$ 

FIRE WATER TANKS & PUMPS

Ш WASTE MANAGEMENT COMPOUND

DIESEL BACKUP GENERATORS & TRANSFORMERS

(4

₫₽

STORAGE TANKS FOR LAB WASTE

> Ê SITE OFFICE

ROSALI RANKLIN.CO.UK



# DISCOVER A SPACE LIKE NO OTHER

...........











#### ROSALIND FRANKLIN LABORATORY

Leamington Spa

#### FIND OUT MORE

Visit our website rosalindfranklin.co.uk for more information.



#### **VIEWINGS & FURTHER INFORMATION**

All requests for inspections and further information should be made to sole agents Avison Young:

#### AVISON YOUNG

JONATHAN LOWE 07769 643 085

**REMI SMITH** 07908 794 551

Avison Young hereby gives notice that the information provided either for itself, for any joint agents or for the vendors lessors of this property whose agent Avison Young are in this brochure is provided on the following conditions: 1) The particulars are set out as a general outline only, for the guidance of intending purchasers and/or lessees and do not constitute an offer or contract, or part of an offer or contract. 2) All descriptions, dimensions and references to this property's condition and any necessary permission for use and occupation, and any other relevant details, are given in good faith and are believed to be correct. However, any intending purchasers or tenants should not rely on them as statements or representations of fact but satisfy themselves of their correctness by inspection or otherwise. 3) No person in the employment of Avison Young or any joint agents, has any authority to make or give any representation or warranty whatsoever in relation to the property or properties in this brochure. 4) All prices quoted are exclusive of VAT. 5) Avison Young shall have no liability whatsoever in relation to any documents contained within the brochure or any elements of the brochure which were prepared solely by third parties, and not by Avison Young. Anti-Money Laundering: To comply with our legal responsibilities for Anti-Money Laundering, it will be necessary for the successful bidder to provide information necessary to complete these checks before the deal is completed. Information required will include • Corporate structure and ownership details. • Identification and verification of ultimate beneficial owners. • Satisfactory proof of the source of funds for the Buyers / funders / lessee. © 2023 Avison Young (UK) Ltd.

November 2023. Marketing by <u>fetchagency.com</u>

#### TENURE

RFL is held on a leasehold basis by UKHSA. The building is available as a whole or in multiple part occupation (subject to landlord consent).

#### EPC

EPC rating B (41)



For further information around skills, funding and wider support, please contact:

IAN FLYNN ianflynn@warwickshire.gov.uk

#### **CARL POTTER**

07831 820 641

**ROSALINDFRANKLIN.CO.UK** 

