# Wolsey Grange IPSWICH, SUFFOLK A beautiful collection of one, two, three, four and five bedroom homes, situated on the outskirts of Ipswich.



# **Contents**

- Welcome to Wolsey Grange
- 03
- Personalise your home



Included as standard



Our homes







Take your next step

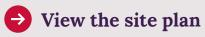


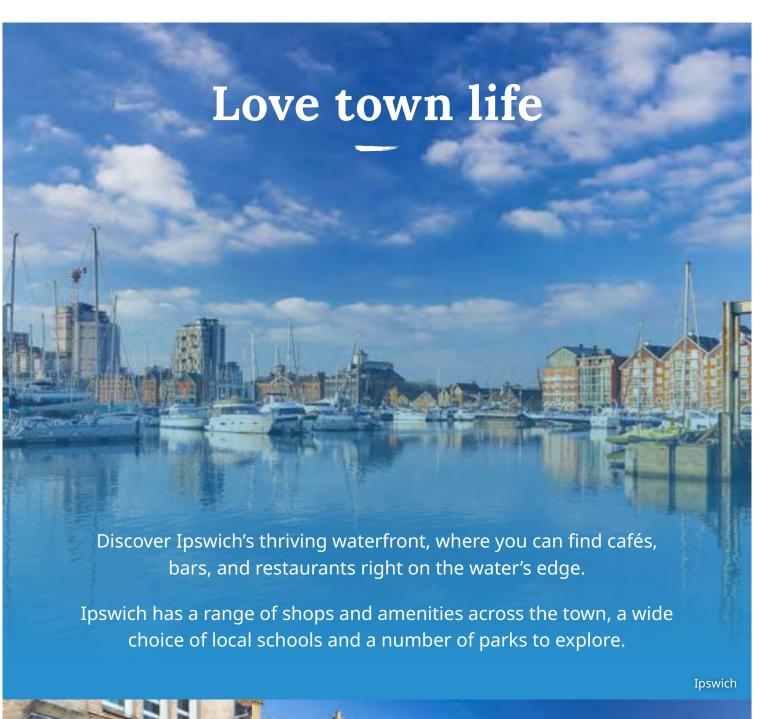
# Welcome to Wolsey Grange

Wolsey Grange is thoughtfully designed with a balanced landscape of modern homes and open green spaces, including a play park for young children to enjoy.

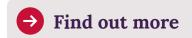
Within easy reach of Felixstowe and Colchester, and with direct routes to London Liverpool Street from Ipswich train station, Wolsey Grange is the perfect choice for commuters.













# Personalise your home

A new Taylor Wimpey home is a blank canvas, ready for you to put your stamp on even before you move in.

You can choose from a range of high quality options for your kitchen, bedroom and bathroom to suit your taste – and all from the comfort of your sofa. We offer dark and light kitchen units and patterned or plain tiles for your bathroom, so whatever your preferred style we've got you covered.

Using our innovative Options Online tool, you can visualise your new home room-by-room and customise each as you go. You can also choose your options with the help of your Sales Executive if you'd prefer.

Our customers have created some fantastic spaces in their homes and you can get inspiration from their choices by following us on Instagram. You can also check out a host of interior design tips on our website.







Options availability is subject to build stage of plots and options won't be available if plots have reached a certain build stage. Please contact the Sales Executive for further information.

# Included as standard

From the external features to the finishing touches, every detail of our homes is designed with our customers in mind.

While you'll have the choice to upgrade some of our standard offerings, all of our houses are fitted with a range of high quality features at no extra cost to you.

You'll find a complete list of all items that come as standard in your house below.



#### **Kitchens**

All of our kitchens are fitted with beautiful units and worktops and you can choose your preferred style and colour to create your perfect cooking and entertaining space.

A range of accessories including stylish splashbacks give your kitchen a clean, contemporary finish. You'll get a modern, energy efficient Zanussi oven with built-in gas hob and integrated hood and extractor fan too.

#### Utility rooms<sup>†</sup>

If your home has a utility room, units will be fitted to match your chosen kitchen style.



#### Bathrooms, en suites† and shower rooms†

Modern white sanitaryware, including toilet, basin and bath with chrome Ideal Standard taps give your main bathroom a clean look. The same sanitaryware is fitted in en suites and shower rooms which also benefit from an Aqualisa shower and glass enclosure. For a distinct look, we offer a varied range of Porcelanosa ceramic wall tiles for you to choose\* from to make your bathroom and en suite stand out from the crowd.

#### Garden<sup>†</sup>

The outside of your home is just as carefully considered as the inside. You'll get a fully turfed and landscaped front garden. The back garden includes a slabbed area and your privacy is protected by a garden fence.



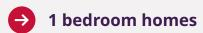
All of the specification listed is included in our houses as standard. For the specification included in our apartments, please see the separate apartment specification list.

Standard specifications are correct at time of going to print, but are subject to change without notice. Please contact the Sales Executive for further information.

\* = Options, upgrades and colour choices are available subject to stage of construction. † = Where applicable.

# Our homes

**2** bedroom apartments



2 bedroom homes








3 bedroom homes

4 bedroom homes

**5** bedroom homes







**→** View the site plan



# Ramsey House

#### **2 BEDROOM APARTMENTS**





Second floor



First floor



Ground floor





Second floor



First floor



Ground floor

### PLOTS 201, 203 & 205 Kitchen/Living/Dining Area PLOTS 20 Kitchen/Living/Dining Area

7.37m × 3.80m 24'2" × 12'6"

**Bedroom 1** 

3.97m × 3.16m 13'1" × 10'5"

Bedroom 2

5.24m × 2.27m 17'2" × 7'6"

Total internal floor area

67.60m<sup>2</sup> 728.7 sq ft

PLOTS 202, 204 & 206 Kitchen/Living/Dining Area

7.37m × 3.80m 24'2" × 12'6"

**Bedroom 1** 

3.97m × 3.16m 13'1" × 10'5"

Bedroom 2

5.24m × 2.27m 17'2" × 7'6"

Total internal floor area

68.40m<sup>2</sup> 736.3 sq ft



#### Discover more about this development





### **Robinson House**

#### **2 BEDROOM APARTMENTS**



PLOTS 239, 241 & 243

Kitchen/Living/Dining Area

7.37m × 3.80m

3.97m × 3.16m

5.24m × 2.27m

Total internal floor area

**Bedroom 1** 

**Bedroom 2** 

67.60m<sup>2</sup>



Second floor



First floor



Ground floor





Second floor



First floor



Ground floor

#### PLOTS 240, 242 & 244

#### Kitchen/Living/Dining Area

24'2" × 12'6" 7.37m × 3.80m **Bedroom 1** 3.97m × 3.16m 13'1" × 10'5"

**Bedroom 2** 

5.24m × 2.27m 17'2" × 7'6"

Total internal floor area

68.40m<sup>2</sup> 736.3 sq ft



#### Discover more about this development

24'2" × 12'6"

13'1" × 10'5"

17'2" × 7'6"

728.7 sq ft





# 1 Bedroom Home

**PLOTS 197 & 200** 



# **GROUND FLOOR Kitchen/Living/Dining Area**4.90m × 3.74m min 16'1" × 12'3" min



FIRST FLOOR
Bedroom 1 max.  $4.65m \times 2.72m$   $15'3" \times 8'11"$ Total internal floor area 45.2 sq. m. 487 sq. ft.







# 1 Bedroom Home

**PLOTS 198 & 199** 



**GROUND FLOOR** Kitchen/Living/Dining Area

4.90m × 3.74m min 16'1" × 12'3" min



FIRST FLOOR

Bedroom 1 max.

4.65m × 2.72m 15'3" × 8'11"

Total internal floor area

45.2 sq. m. 487 sq. ft.



Discover more about this development





# The Canford

2 BEDROOM HOME, TOTAL 676 sq ft / 62.80m<sup>2</sup>



#### **GROUND FLOOR**

Kitchen

3.02m × 1.85m 9'11" × 6'1"

Living/Dining Area max.

4.73m × 3.98m 15'6" × 13'1"



#### FIRST FLOOR

**Bedroom 1** 

3.08m × 2.94m 10'1" × 9'8"

Bedroom 2

3.36m max. × 2.56m 11'0" max. × 8'5"



### Discover more about this home





# The Gosford

3 BEDROOM HOME, TOTAL 852 sq ft / 79.10m<sup>2</sup>



#### **GROUND FLOOR**

Kitchen/Dining Area

4.72m × 2.87m 15'6" × 9'5"

Living Room max.

4.26m × 3.69m 14'0" × 12'1"



#### FIRST FLOOR

Bedroom 1 min.

2.96m × 2.83m 9'9" × 9'4"

Bedroom 2

3.30m × 2.63m 10'10" × 8'8"

**Bedroom 3** 

3.55m × 2.00m 11'8" × 6'7"







# The Easedale

3 BEDROOM HOME, TOTAL 917 sq ft / 85.10m²





#### **GROUND FLOOR**

Kitchen/Dining Area

5.10m × 2.95m 16'9" × 9'8"

**Living Room** 

5.10m × 3.02m 16'9" × 9'11"

#### FIRST FLOOR

**Bedroom 1** 

3.81m × 3.08m 12'6" × 10'1"

Bedroom 2

2.95m × 2.86m 9'8" × 9'5"

Bedroom 3

2.95m × 2.15m 9'8" × 7'1"



### Discover more about this home





## The Yewdale

3 BEDROOM HOME, TOTAL 917 sq ft / 85.10m<sup>2</sup>





#### **GROUND FLOOR**

Kitchen/Dining Area

16'9" × 9'8" 5.10m × 2.95m

**Living Room** 

16'9" × 9'11" 5.10m × 3.02m

#### FIRST FLOOR

**Bedroom 1** 

12'6" × 10'1" 3.81m × 3.08m

**Bedroom 2** 

2.95m × 2.86m 9'8" × 9'5"

Bedroom 3

2.95m × 2.15m 9'8" × 7'1"



### Discover more about this home





### The Braxton

3 BEDROOM HOME, TOTAL 1,070 sq ft / 99.40m<sup>2</sup>



#### GROUND FLOOR Kitchen/Dining Area 4.25m × 3.43m max. 14'0" × 11'3" max.

**Living Room** 4.19m × 2.44m min. 13'9" × 8'0" min.



# **FIRST FLOOR Bedroom 2**4.25m × 2.82m min. 14'0" × 9'3" min.

**Bedroom 3** 3.59m × 2.11m 11'10" × 6'11"



# **SECOND FLOOR Bedroom 1**6.64m max. × 2.76m min. 21'10" max. × 9'1" min.



#### Discover more about this home





# The Midford

4 BEDROOM HOME, TOTAL 1,153 sq ft / 107.10m<sup>2</sup>



#### **GROUND FLOOR**

Kitchen/Dining Area

18'9" × 11'1" 5.71m × 3.38m

**Living Room** 

4.38m × 3.62m 14'5" × 11'11"



#### FIRST FLOOR

Bedroom 1

3.61m × 3.27m 11'10" × 10'9"

**Bedroom 2** 

11'7" × 9'3" 3.53m × 2.81m

**Bedroom 3** 

2.81m × 2.52m min. 9'3" × 8'3" min.

**Bedroom 4** 

2.35m × 2.23m 7'9" × 7'4"



#### Discover more about this home





### The Trusdale

4 BEDROOM HOME, TOTAL 1,226 sq ft / 113.80m<sup>2</sup>



#### **GROUND FLOOR**

Kitchen/Dining Area

6.09m × 3.58m max. 20'0" × 11'9" max.

**Living Room** 

6.09m × 3.46m 20'0" × 11'4"



#### FIRST FLOOR

Bedroom 1

3.74m max. × 3.52m 12'4" max. × 11'7"

**Bedroom 2** 

3.64m × 2.95m 11'11" × 9'8"

Bedroom 3

3.05m × 2.51m 10'0" × 8'3"

Bedroom 4

3.54m × 2.25m 11'7" × 7'5"



#### Discover more about this home





## The Manford

4 BEDROOM HOME, TOTAL 1,368 sq ft / 127.00m<sup>2</sup>



#### **GROUND FLOOR**

Kitchen/Dining Area

8.11m × 3.26m max. 26'7" × 10'9" max.

**Living Room** 

4.74m × 3.88m 15'7" × 12'9"

2.61m × 2.10m 8'7" × 6'11"



#### FIRST FLOOR

Bedroom 1

3.88m max. × 3.71m 12'9" max. × 12'2"

**Bedroom 2** 

4.02m × 3.09m max. 13'2" × 10'2" max.

**Bedroom 3** 

3.66m × 3.03m max. 12'0" × 10'0" max.

Bedroom 4 max.

3.97m × 2.75m 13'0" × 9'0"



#### Discover more about this home





### The Garrton

5 BEDROOM HOME, TOTAL 1,803 sq ft / 167.50m<sup>2</sup>







#### **GROUND FLOOR**

Kitchen/Dining Area

 $8.34m \times 3.46m \text{ max.} \quad 27'4" \times 11'4" \text{ max.}$ 

**Living Room** 

4.74m × 3.34m 15'7" × 11'0"

Study

2.73m × 2.31m 9'0" × 7'7"

#### FIRST FLOOR

**Bedroom 1** 

3.98m × 3.34m 13'1" × 11'0"

Bedroom 4

3.62m × 2.75m 11'11" × 9'0"

Bedroom 5

2.98m × 2.54m 9'9" × 8'4"

#### SECOND FLOOR

**Bedroom 2** 

4.66m × 3.36m 15'4" × 11'1"

Bedroom 3

3.65m × 2.84m 12'0" × 9'4"



#### Discover more about this home



# Ways to buy

Everyone knows buying a new home is an exciting time. But it can be a stressful one too, which is why our Sales Executives and customer relations managers are there to help every step of the way, from your initial enquiry right through to opening the front door of your new home for the first time.



# First time buyer?

Here's how we can help

# Existing home owner?

Here's how we can help



Please speak to your Sales Executive for further details.

# Take your next step



Find your dream home on our website.



Book an appointment to view our show homes.



Take a virtual tour of our homes from the comfort of your sofa.

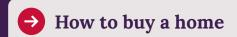


Have your questions answered by calling our sales executives on 01473 905 071



Find out how we can get you moving with our buying schemes.











WOLSEY GRANGE Poplar Lane, Ipswich, Suffolk, IP8 3FF
CONTACT US ON 01473 905 071

