
# Julian Marks | PEOPLE, PASSION AND SERVICE



# 3 Conker Gardens

Plympton, Plymouth, PL7 2JF

£450,000









Wonderfully-presented family home in the Chaddlewood area of Plympton, briefly comprising an entrance hall, lounge, kitchen/diner, utility room & downstairs cloakroom. Upstairs there are 4 good-sized bedrooms the principal offering ensuite facilities - & a family bathroom. Outside a driveway provides off-road parking for 2 cars, with a garage & gardens to both the front & rear. The property is very spacious throughout & offers lots of natural light.



### CONKER GARDENS, PLYMPTON, PLYMIOUTH PL7 2JF

#### **ACCOMMODATION**

Composite door, with an inset obscured double-glazed panel, opening into the entrance hallway.

### ENTRANCE HALLWAY 12'5" x 6'2" (3.79 x 1.88)

Doors opening to the lounge and kitchen/diner. Stairs ascending to the first floor landing with storage cupboard beneath.

#### LOUNGE 20'3" x 10'9" (6.18 x 3.30)

uPVC double-glazed square glazed bay to the front elevation.

### KITCHEN/DINER 14'7" x 17'2" (4.47m x 5.25m)

(4.47m narrowing to 2.67m x 5.25m narrowing to 2.32m) (14'7" narrowing to 8'9" x 17'2" narrowing to 7'7") Fitted with a range of matching base and wall-mounted units incorporating a laminate roll-edged worktop with a 4-burner gas hob and stainless-steel one-&-a-half bowl inset sink unit with mixer tap. Integrated electric oven. Space for a dishwasher and fridge/freezer. Doors opening to the utility area. uPVC double-glazed patio doors opening to the rear garden.

### UTILITY ROOM 5'9" x 5'5" (1.76 x 1.67)

Worktop with storage cupboard beneath and space either side for a washing machine and tumble dryer. Door opening to the downstairs cloakroom. uPVC double-glazed door, with an inset glass panel, opening to the rear garden.

### DOWNSTAIRS CLOAKROOM 5'1" x 3'1" (1.56 x 0.96)

Matching close-coupled toilet and a corner pedestal sink with mixer tap. Obscured uPVC double-glazed window to the side elevation.

### FIRST FLOOR LANDING 9'10" x 6'4" (3.00 x 1.94)

Doors providing access to the first floor accommodation. Airing cupboard. Access hatch, with pull-down ladder, to partially-boarded, insulated loft with power and lighting.

### BEDROOM ONE 13'8" x 11'4" (4.19m x 3.46m)

(4.196m narrowing to 3.15m x 3.46m) (13'9" narrowing to  $10^{14}$ " x  $11^{14}$ ") uPVC double-glazed window to the front elevation. Door opening to the ensuite.

### ENSUITE 6'9" x 5'4" (2.08 x 1.64)

Fully-tiled double shower cubicle, pedestal sink with mixer tap and close-coupled toilet. Obscured uPVC double-glazed window to the front elevation.

### BEDROOM TWO 11'6" x 9'10" (3.51 x 3.0)

uPVC double-glazed window to the rear elevation.

# BEDROOM THREE 12'11" x 9'0" narrowing to 5'8" (3.95 x 2.75 narrowing to 1.75)

Currently used as an office with a uPVC double-glazed window to the front elevation.

### BEDROOM FOUR 9'7" x 9'4" (2.93 x 2.87)

uPVC double-glazed window to the rear elevation.

### FAMILY BATHROOM 6'8" x 6'2" (2.05 x 1.89)

Matching suite comprising panelled bath with a pedestal sink with mixer tap and close-coupled wc. Obscured uPVC double-glazed window to the rear elevation.

### OUTSIDE

The property is approached via a driveway providing off-road parking for 2 vehicles, in turn leading to the garage, with an area of lawn and bordering shrubs. To the side of the property a gate provides access to the fully-enclosed westerly-facing rear garden surrounded by a fence, with conifers providing additional privacy. The garden is on a level plot and includes a patio area perfect for outside dining, with the remainder laid to lawn.

### SINGLE GARAGE

Up-&-over door. Power and lighting. Boiler and consumer unit.

### **COUNCIL TAX**

Plymouth City Council Council Tax Band: D

# PLYMPTON SERVICES

The property is connected to all the mains services: gas, electricity, water and drainage.

### WHAT3WORDS

///puts.office.jukebox

## **Area Map**



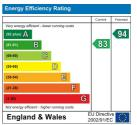
### Floor Plans




1ST FLOOR



# **Energy Efficiency Graph**





These particulars, whilst believed to be accurate are set out as a general outline only for guidance and do not constitute any part of an offer or contract. Intending purchasers should not rely on them as statements of representation of fact, but must satisfy themselves by inspection or otherwise as to their accuracy. No person in this firms employment has the authority to make or give any representation or warranty in respect of the property.