


Better. All Round.



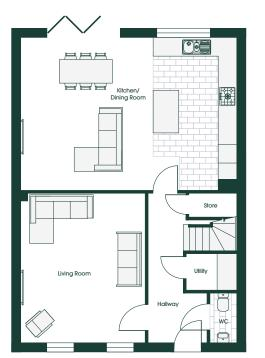
RIVINGTON 4 4 bedroom home





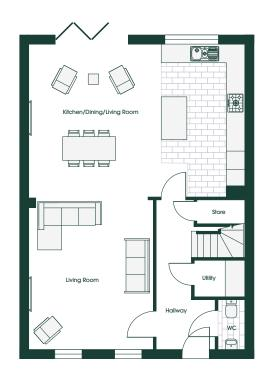
GROUND FLOOR

STANDARD FLOORPLAN



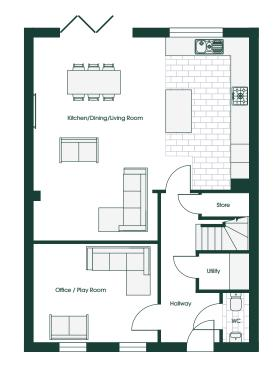
1 FAMILY

Kitchen/Dining	7.33m x 5.21m	24'0" x 17'1"
Living Room	4.20m x 5.07m	13'9" x 16'8"
Utility	1.72m x 1.25m	5'8" x 4'1"
WC	0.90m x 1.66m	2'11" x 6'6"



ENTERTAIN

Kitchen/Dining/Living	7.33mx 10.36m*	24'0"x 34'0"*
Utility	1.72m x 1.25m	5'8" x 4'1"
WC	0.90m x 1.66m	2'11" x 6'6"



WORK/PLAY

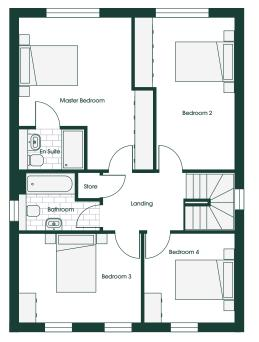
Kitchen/Dining/Living	7.33mx 6.95m*	24'0"x 22'10"*
Office/Play Room	4.20m x 3.32m	13'9" x 10'11"
Utility	1.72m x 1.25m	5'8" x 4'1"
WC	0.90m x 1.66m	2'11" x 6'6"

* maximum dimensions

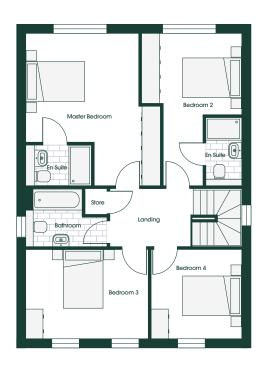
DESIGN FEE APPLIES TO ALL NON STANDARD FLOORPLAN OPTIONS

FIRST FLOOR

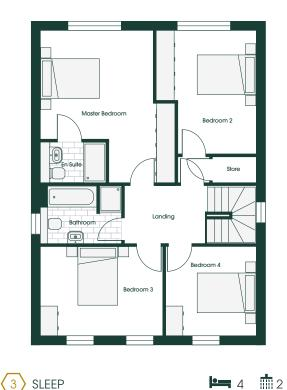
STANDARD FLOORPLAN



1 SLEEP		4 1 2
Master Bedroom	3.85mx 5.21m	12'7" x 17'1"
En-Suite	2.20m x 1.38m	7'3" x 4'6"
Bedroom 2	3.39mx 5.21m	11'2" x 17'1"
Bedroom 3	4.16m x 3.02m	12'8" x 9'11"
Bedroom 4	3.06m x 3.02m	10'0" x 9'11"
Bathroom	2.76m*x 1.96m*	9'1"*x 6'5"*



2 SLEEP		▶ 4 1 3
Master Bedroom	3.93mx 5.21m	12'11" x 17'1"
En-Suite	2.20m x 1.38m	7'3" x 4'6"
Bedroom 2	3.30mx 5.21m	10'10" x 17'1"
En-Suite	1.20m x 2.33m	3'11" x 7'8"
Bedroom 3	4.16m x 3.02m	12'8" x 9'11"
Bedroom 4	3.06m x 3.02m	10'0" x 9'11"
Bathroom	2.76m*x 1.96m*	9']"*x 6'5"*



3 SLEEP		4 2
Master Bedroom	3.93mx 5.21m	12'11" x 17'1"
En-Suite	2.20m x 1.38m	7'3" x 4'6"
Bedroom 2	3.30mx 4.21m*	10'10" x 13'10"*
Bedroom 3	4.16m x 3.02m	13'8" x 9'11"
Bedroom 4	3.06m x 3.02m	10'0" x 9'11"
Bathroom	2.76m*x 1.96m*	9'1"*x 6'5"*

SHAPE YOUR HOME

They say you can't put a round peg in a square hole. We get that. Which is why we give every Kingswood Home buyer a unique opportunity to shape their home from the very start.

You'll see a key of shapes on every floorplan in our Homestead collection. These show you just how flexible the floorspace is. Whether you need office space, more room for the kids to play, space to entertain or that extra bathroom to avoid the morning rush, with Kingswood the possibilities are almost endless.

It's simple really.

01254 202830 • kingswoodhomes.uk.com

Customers should note this illustration is an example of the house type. All dimensions indicated are approximate and the furniture layout is for illustrative purposes only. Drawing is not to scale. Homes may be 'handed' (mirror image) versions of the illustrations, and may be detached, semi-detached or terraced. Materials used may differ from plot to plot including render and roof tile colours. Detailed plans and specifications are available for inspection for each plot at our Sales Centre during working hours and customers must check their individual specifications prior to making a reservation.