

MODERN OFFICE CAMPUS

TO LET

8,114 - 52,333 sq ft (754 - 4,862 sq m)

BIRCH HOUSE 11,584 - 35,749 sq ft (1,076 - 3,321 sq m) **BIRCHFIELD HOUSE** 8,114 - 16,584 sq ft (754 - 1,541 sq m)



Strategic Location

Birchley Park is strategically located on Birchley Island adjacent to Junction 2 of the M5 motorway and is as such within easy access to the M6 and M42. West Bromwich lies approximatley one mile to the north whilst Birmingham City Centre ia 5.5 miles to the east.

Birchfield House and Birch House are accessed principally from Joseph Street, an estate road that connects to both the A4123 dual carriageway and A4034. Both these roads provide access to Birchley Island and the M5 motorway whilst the A4123 connects with Dudley and the A4034 provides access to Oldbury town Centre.

Numerous facilities and major occupiers are located nearby.

- Petrol Filling Station
- 5 ASDA
- 2 Holiday Inn Express
- 6 ALDI
- Half Penny Farm Pub
- Halfords

4 A

Swallowfield Court





BIRCH HOUSE

Birch House is an impressive modern 3 storey headquarters office building, located next to a mixture of retail and leisure amenities and prominently situated off the Wolverhampton Road.

The premises provide open plan accommodation and high levels of natural light with the building is accessed via a double height atrium creating impressive access to the office accommodation.





TENURE

The premises are available on a new lease from the landlord on terms to be applied.

BUSINESS RATES

Rateable Value £362,500.

RENT

Upon application.

PARKING

There are 177 car parking spaces, providing an excellent car parking ratio of 1 car space per 202 sq ft.

EPC

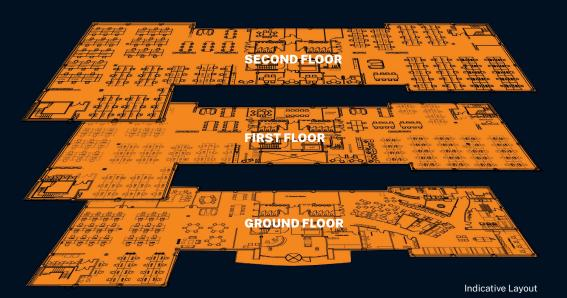
The property has an EPC rating of D95





SPECIFICATION

- Accessible raised floors with a minimum clear void of 150 mm
- Suspended ceilings with LED lighting
- Comfort cooling throughout and heating provided by way of a lowpressure hot water system
- Tenant installed canteen and gym
- Male, female and disabled toilets on all floors
- Two 13-person passenger lifts
- Site access via secure barrier entry





Photos taken prior to relocation

ACCOMMODATION

The property has the following approximate net internal floor areas:

Floor	sq ft	sq m
Reception	678	63
Ground Floor Offices	11,584	1,076
1st Floor Offices	11,599	1,104
2nd Floor Offices	11,888	1,104
Total	35,749	3,321





BIRCHFIELD HOUSE

Birchfield House is a modern office building comprising a two storey detached brick built property under a modern curved metal clad roof with double glazed windows.

The building is located next to a mixture of retail and leisure amenities and prominently positioned off the Wolverhampton Road.





TENURE

The premises are available on a new lease from the landlord on terms to be applied.

BUSINESS RATES

Rateable Value: £170,000.

RENT

Upon application.

PARKING

The building benefits from 80 spaces to the front providing a generous ratio of 1 car space per 203 sq. ft.

EPC

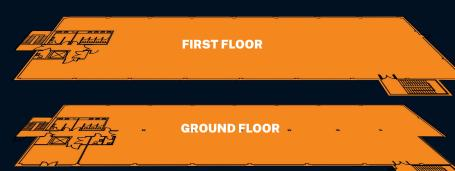
EPC Rating for the property is D (92 points).

SPECIFICATION

The building provides open plan accommodation and benefits from the following specification:

- VRF heating and comfort cooling
- Suspended ceilings
- Motion sensor LED lighting
- Raised access floors
- Refurbished toilet facilities
- 24/7 access
- Site access via secure barrier entry









ACCOMMODATION

The property has the following approximate net internal floor areas:

Floor	sq ft	sq m
Ground Floor	8,114	754
First Floor	8,470	787
TOTAL	16,584	1,541

*Please note sizes quoted are NIA

The accommodation is available on a floor by floor basis if required











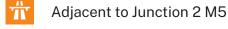
///

what3words: funded. send. pizza

SAT NAV: B69 2AQ

VIEWING

For further information or to view contact:







Birmingham Airport 23 miles



James Mattin

jamesmattin@bond-wolfe.com



Douglas Bonham

0121 265 7616

douglas.bonham@colliers.com

Important: These brief particulars have been prepared as agents for our clients and are intended as a convenient guide to supplement an inspection or survey. Their accuracy is not guaranteed. They contain statements of opinion and in some instances we have relied on information provided by others. You should verify the particulars on your visit to the property and the particulars or any other information given. Designed and produced by Q Squared Design Ltd. Tel: 01789 730833. DECEMBER 2020.