







INTRODUCING THE STUNNING

Royal Terrace Townhouses

An exquisite collection of 4 and 5 bedroom townhouses situated in an outstanding position overlooking historic Winchester. In one of the city's most affluent and desirable locations, Knights Quarter boasts an impressive entrance boulevard, surrounded by magnificent grounds, combining striking architecture, spaciously designed luxurious interiors and access to private courtyard gardens.

NORTH ROYAL TERRACE TOWNHOUSES STEP TERRACE PEDESTRIAN AND EMERGENCY VEHICLE ACCESS ONLY CENTRAL SQUARE ACCESS TO BASEMENT PARKING ACCESS TO BASEMENT PARKING LANCELOT APARTMENTS GUINEVERE APARTMENTS BEDIVERE APARTMENTS LANDSCAPED GROUNDS ROMSEY ROAD ENTRANCE 5 - ROYAL TERRACE TOWNHOUSES


Development Plan

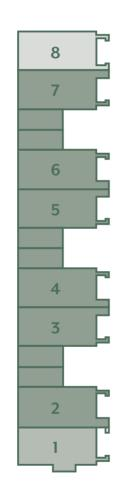




ROYAL TERRACE TOWNHOUSES

Welcome to the Royal Terrace Townhouses. A stunning collection of 4 and 5 bedroom homes located at the heart of Knights Quarter.








4 BEDROOM TOWNHOUSES

4 BEDROOM


& STUDY

5 BEDROOM & STUDY TOWNHOUSES TOWNHOUSES

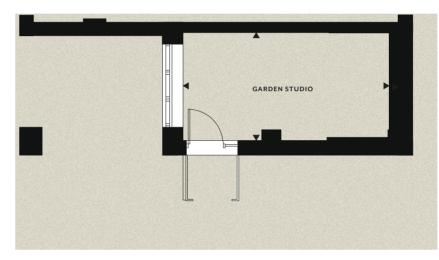


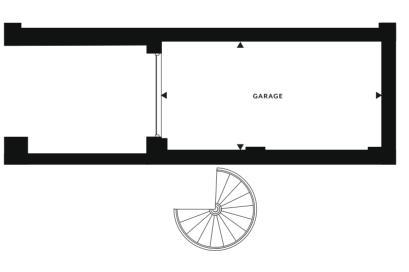


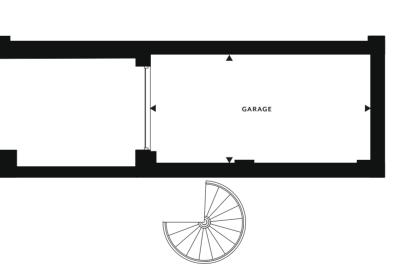
10 - KNIGHTS QUARTER 11 - ROYAL TERRACE TOWNHOUSES PLOT 1 PLOT 1









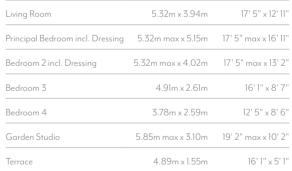


MEZZANINE

ACCOMMODATION

Family / Dining Area

Kitchen



6.45m max x 5.32m 21' 2" max x 17' 5"

13' 3" x 9' 1"

20'7" x 10'2"

1987 sq ft

4.64m x 2.76m

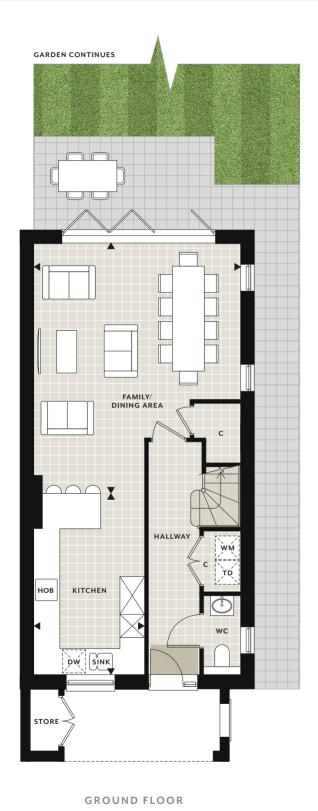
6.27m x 3.10m

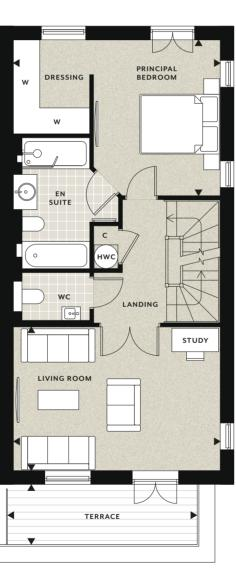
184.59 sq m

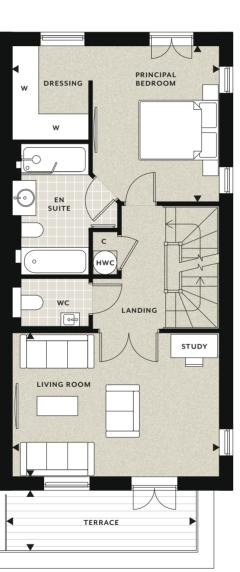
Total Internal Area*

| ◆ ▶ | | W | С | U | DW | WM | TD |
|-----------------------|----------|--------------------|----------|---------|------------|------------------------------|---------------------------|
| Measurement Points | Entrance | Fitted Wardrobe | Cupboard | Utility | Dishwasher | Space for Washing Machine | Space for Tumble Dryer |

PLOT 8 PLOT 8

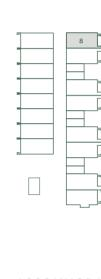






FIRST FLOOR





ACCOMMODATION

| Total Internal Area | 176.88 sq m | 1903 sq f |
|----------------------------------|-------------------|--------------------|
| Terrace | 4.89m x 1.55m | 16'1" x 5'1 |
| Bedroom 4 | 3.96m x 2.61m | 13' 0" x 8' 7 |
| Bedroom 3 | 4.90m x 2.59m | 16' 1" x 8' 6 |
| Bedroom 2 incl. Dressing | 5.32m x 3.68m | 17' 5" x 12' 1 |
| Principal Bedroom incl. Dressing | 5.32m max x 3.99m | 17' 5" max x 13' 1 |
| Living Room | 5.32m x 3.68m | 17' 5" x 12' 1 |
| Kitchen | 4.66m x 2.85m | 15' 3" x 9' 4 |
| Family / Dining Area | 6.44m max x 5.32m | 21' 1" max x 17' 5 |
| | | |

NORTH

| 0 | | | |
|-------|--|--|--|
| e for | | | |
| Dryer | | | |

SECOND FLOOR

| ∢ ▶ | • | W | С | U | DW | WM | TD |
|-----------------------|----------|--------------------|----------|---------|------------|------------------------------|---------------------------|
| Measurement Points | Entrance | Fitted Wardrobe | Cupboard | Utility | Dishwasher | Space for Washing Machine | Space for Tumble Dryer |

PLOTS 2, 6

PLOTS 2, 6



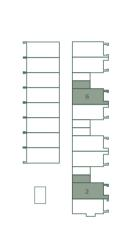
DRESSING W

BEDROOM 2

BEDROOM 5

BEDROOM 5

BEDROOM 5



NORTH

ACCOMMODATION

| otal Internal Area | 217.08 sq m | 2336 sq ft |
|---------------------------------|-------------------|---------------------|
| garage | 6.03m x 2.99m | 19' 9" x 9' 10" |
| errace | 4.89m x 1.55m | 16' 1" × 5' 1" |
| edroom 5 | 3.97m x 2.46m | 13' 0" x 8' 1" |
| iedroom 4 | 3.99m x 2.74m | 13' 1" x 9' 0" |
| iedroom 3 | 3.67m x 2.74m | 12' 1" × 9' 0" |
| edroom 2 incl. Dressing | 5.79m max x 3.73m | 19' 1" max x 12' 3" |
| Itility | 3.11m x 1.91m | 10' 2" x 6' 3" |
| rincipal Bedroom incl. Dressing | 6.56m max x 3.99m | 21' 7" max x 13' 1" |
| iving Room | 5.32m x 3.68m | 17' 5" x 12' 1" |
| amily / Breakfast Area | 5.32m x 3.73m | 17' 5" x 12' 3" |
| litchen | 4.41m x 2.85m | 14' 5" x 9' 4" |
| tudy | 2.85m x 2.84m | 9' 4" × 9' 4" |

SECOND FLOOR

| 4 > | • | w | С | U | DW | WM | TD |
|-----------------------|----------|--------------------|----------|---------|------------|------------------------------|---------------------------|
| Measurement Points | Entrance | Fitted Wardrobe | Cupboard | Utility | Dishwasher | Space for Washing Machine | Space for Tumble Dryer |

Floorplans shown for Royal Terrace Townhouses at Knights Quarter are for approximate measurements only. Exact layouts and sizes may vary. All measurements may vary within a tolerance of 5%.

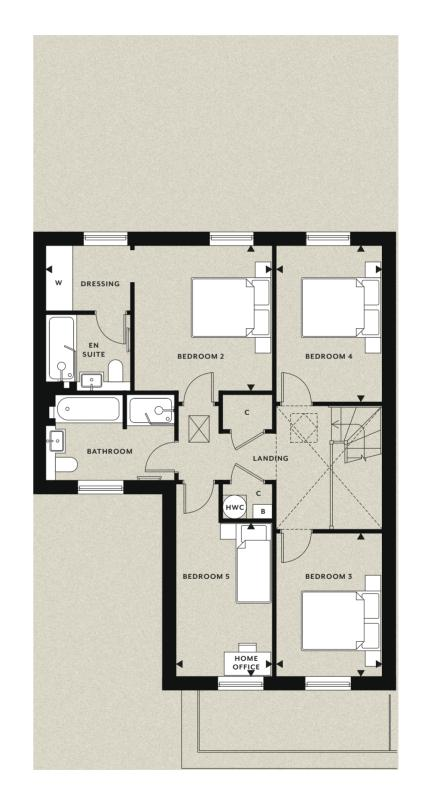
The dimensions are not intended to be used for connect sizes, angling exists or items of furniture. Floorplans have been sized to fit the name on a result this plan may not be at the same scale as a long on other name.

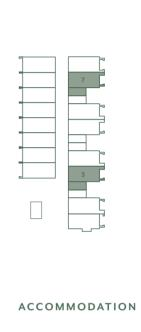
Toorpinas solown for Agoyl terrace Toorpinas for Agoyl terrace Toorpinas

PLOTS 3, 7

PLOTS 3, 7







| Total Internal Area | 217.08 sq m | 2336 sq ft |
|----------------------------------|-------------------|---------------------|
| Garage | 6.03m x 2.99m | 19' 9" x 9' 10" |
| Terrace | 4.89m x 1.55 | 16' 1" x 5' 1" |
| Bedroom 5 | 3.97m x 2.46m | 13' 0" x 8' 1" |
| Bedroom 4 | 3.99m x 2.74m | 13' 1" x 9' 0" |
| Bedroom 3 | 3.67m x 2.74m | 12' 1" x 9' 0' |
| Bedroom 2 incl. Dressing | 5.79m max x 3.73m | 19' 0" max x 12' 3" |
| Utility | 3.11m x 1.91m | 10' 2" x 6' 3" |
| Principal Bedroom incl. Dressing | 6.57m max x 4.00m | 21' 7" max x 13' 1" |
| Living Room | 5.32m x 3.68m | 17' 5" x 12' 1' |
| Family / Breakfast Area | 5.32m x 3.73m | 17' 5" x 12' 3' |
| Kitchen | 4.41m x 2.85m | 14' 5" x 9' 4" |
| Study | 2.85m x 2.84m | 9' 4" x 9' 4' |
| | | |

NORTH

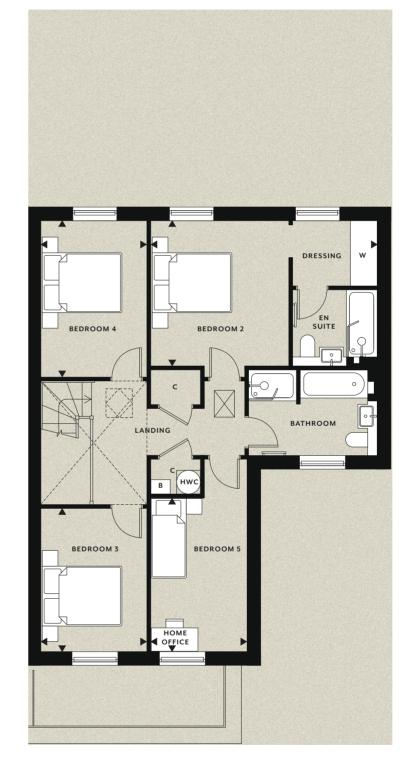
SECOND FLOOR

| 4> | • | W | С | U | DW | WM | TD |
|-----------------------|----------|--------------------|----------|---------|------------|------------------------------|---------------------------|
| Measurement Points | Entrance | Fitted Wardrobe | Cupboard | Utility | Dishwasher | Space for Washing Machine | Space for Tumble Dryer |

PLOT 4 PLOT 4









NORTH

ACCOMMODATION

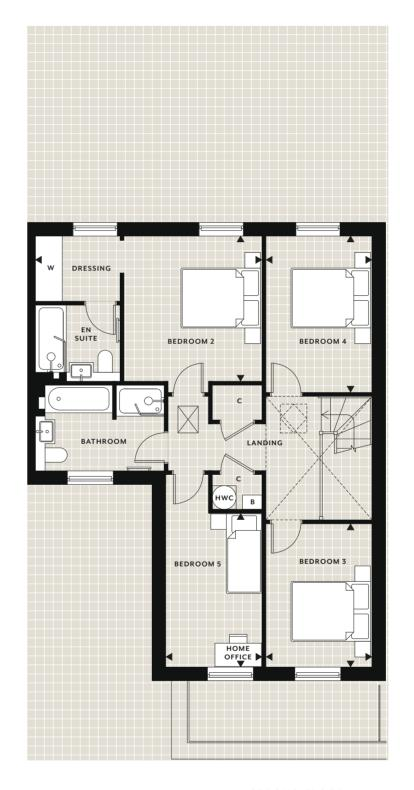
| Total Internal Area | 217.08 sq m | 2336 sq f1 |
|----------------------------------|-------------------|---------------------|
| Total Internal Area | 217 O.8 c.a.m. | 2336 ! |
| Garage | 6.03m x 2.99m | 19' 9" x 9' 10" |
| Terrace | 4.89m x 1.55m | 16' 1" x 5' 1" |
| Bedroom 5 | 3.97m x 2.46m | 13' 0" x 8' 1" |
| Bedroom 4 | 3.99m x 2.74m | 13' 1" x 9' 0" |
| Bedroom 3 | 3.68m x 2.74m | 12' 1" x 9' 0" |
| Bedroom 2 incl. Dressing | 5.79m max x 3.73m | 19' 0" max x 12' 3" |
| Utility | 3.11m x 1.91m | 10' 2" x 6' 3" |
| Principal Bedroom incl. Dressing | 6.56m max x 3.99m | 21' 7" max x 13' 1" |
| Living Room | 5.32m x 3.68m | 17' 5" x 12' 1" |
| Family / Dining Area | 6.44m x 5.32m | 21' 1" x 17' 5" |
| Kitchen | 4.66m x 2.85m | 15' 3" x 9' 4" |
| | | |

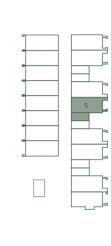
SECOND FLOOR

| ◆ ▶ | • | W | С | U | DW | WM | TD |
|-----------------------|----------|--------------------|----------|---------|------------|------------------------------|---------------------------|
| Measurement Points | Entrance | Fitted Wardrobe | Cupboard | Utility | Dishwasher | Space for Washing Machine | Space for Tumble Dryer |

PLOT 5







ACCOMMODATION

| Total Internal Area | 217.08 sq m | 2336 sq f1 |
|----------------------------------|-------------------|---------------------|
| Total Internal Area | 217 O.8 c.a.m. | 2336 ! |
| Garage | 6.03m x 2.99m | 19' 9" x 9' 10" |
| Terrace | 4.89m x 1.55m | 16' 1" x 5' 1" |
| Bedroom 5 | 3.97m x 2.46m | 13' 0" x 8' 1" |
| Bedroom 4 | 3.99m x 2.74m | 13' 1" x 9' 0" |
| Bedroom 3 | 3.68m x 2.74m | 12' 1" x 9' 0" |
| Bedroom 2 incl. Dressing | 5.79m max x 3.73m | 19' 0" max x 12' 3" |
| Utility | 3.11m x 1.91m | 10' 2" x 6' 3" |
| Principal Bedroom incl. Dressing | 6.56m max x 3.99m | 21' 7" max x 13' 1" |
| Living Room | 5.32m x 3.68m | 17' 5" x 12' 1" |
| Family / Dining Area | 6.44m x 5.32m | 21' 1" x 17' 5" |
| Kitchen | 4.66m x 2.85m | 15' 3" x 9' 4" |
| | | |

NORTH

GROUND FLOOR FIRST FLOOR

| ∢ ▶ | • | W | С | U | DW | WM | TD |
|-----------------------|----------|--------------------|----------|---------|------------|------------------------------|--------------------------|
| Measurement Points | Entrance | Fitted Wardrobe | Cupboard | Utility | Dishwasher | Space for Washing Machine | Space for Tumble Drye |

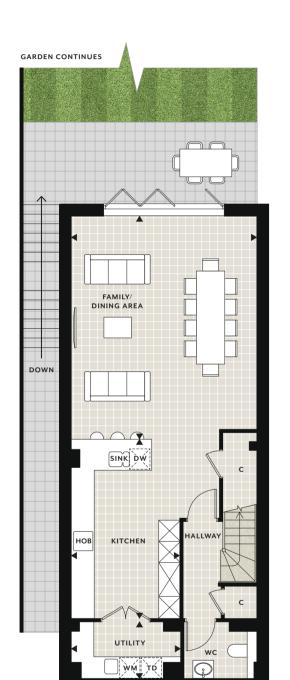
Floorplans shown for Royal Terrace Townhouses at Knights Quarter are for approximate measurements only. Exact layouts and sizes may vary. All measurements may vary within a tolerance of 5% disparations are not intended to be used for contact ingress configure of furniture. Floorplant house happening to be the act the ground to be at the ground proper of the proper

SECOND FLOOR

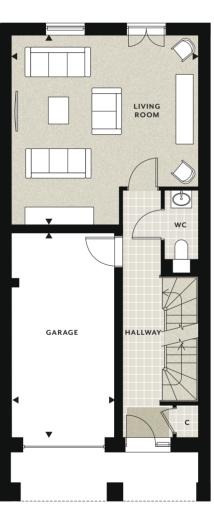
| ∢ ▶ | • | W | С | U | DW | WM | TD |
|-----------------------|----------|--------------------|----------|---------|------------|------------------------------|---------------------------|
| Measurement Points | Entrance | Fitted Wardrobe | Cupboard | Utility | Dishwasher | Space for Washing Machine | Space for Tumble Dryer |

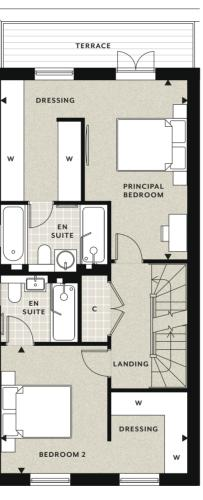
Floorplans shown for Royal Terrace Townhouses at Knights Quarter are for approximate measurements only. Exact Jayouts and sizes may vary. All measurements may vary within a tolerance of 5%, be dimensions are not intended to be used for cornect sizes and increase sizes of terms of furniture. Floorplans have been sized to fit the page as a result his slap may not be at the same scale as a large surface.

PLOT 9 PLOT 9

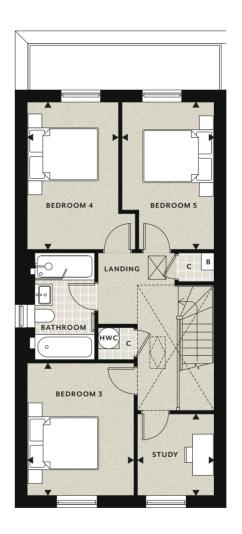


LOWER GROUND FLOOR



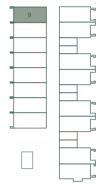






SECOND FLOOR





ACCOMMODATION

| Total Internal Area | 238.61 sq m | 2568 sq |
|----------------------------------|-------------------|-------------------|
| Garage | 5.94m x 2.99m | 19' 6" x 9' 1 |
| Terrace | 5.52m x 1.27m | 18' 1" x 4' |
| Study | 2.33m x 2.22m | 7' 8" × 7' |
| Bedroom 5 | 4.24m x 2.65m | 13' 11" x 8' |
| Bedroom 4 | 4.24m x 2.65m | 13' 11" x 8' |
| Bedroom 3 | 3.83m x 3.07m | 12' 7" × 10' |
| Bedroom 2 incl. Dressing | 5.43m max x 3.69m | 17' 10" max x 12' |
| Principal Bedroom incl. Dressing | 5.43m max x 5.18m | 17' 10" max x 17' |
| Living Room | 5.50m x 5.43m | 18' 0" x 17' 1 |
| Utility | 3.13m x 1.62m | 10' 3" x 5' |
| Kitchen | 5.21m x 3.12m | 17' 1" × 10' |
| Family / Dining Area | 6.43m max x 5.36m | 21' 3" max x 17' |



 ♦ Image: Approximate of Points
 W
 C
 U
 DW
 WM
 TD

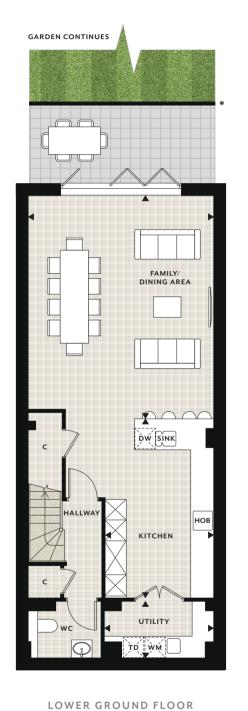
 Measurement Points
 Entrance Fitted Entrance Points
 Fitted Cupboard Utility Dishwasher Space for Washing Machine Tumble Dry
 Space for Washing Machine Tumble Dry

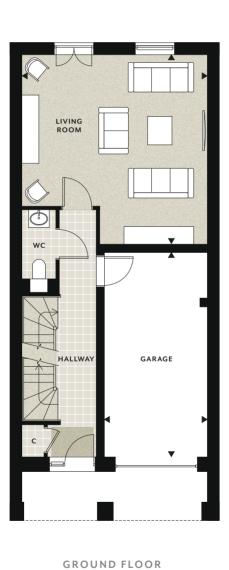
Floorplans shown for Royal Terrace Townhouses at Knights Quarter are for approximate measurements only. Exact layouts and sizes may vary. All measurements may vary within a tolerance of 5%. As dimension, are not instanded to be used for consisting a policy and the consistency of the property of the consistency of th

Floorplans shown for Royal Terrace Townhouses at Knights Quarter are for approximate measurements only. Exact layouts and sizes may vary. All measurements may vary within a tolerance of 5%.
The dimensions are not intended to be used for cornect sizes, anothing receives an extension of fundamental productions have been sized to fit the name and the production of the same scale as along an other nor

PLOTS 10, 12, 14

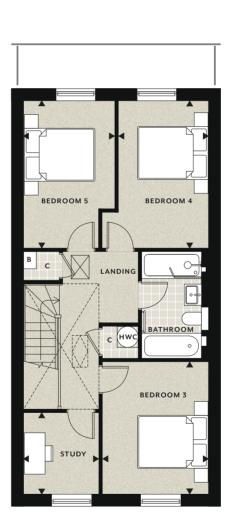
NORTH



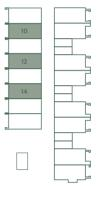












ACCOMMODATION

| Total Internal Area | 237.67 sq m | 2558 sq |
|----------------------------------|-------------------|------------------|
| Garage | 5.94m x 2.99m | 19' 6" x 9' 1 |
| Terrace | 5.71m x 1.27m | 18' 9" x 4' |
| Study | 2.33m x 2.18m | 7' 8" × 7' |
| Bedroom 5 | 4.25m x 2.63m | 13' 11" x 8' |
| Bedroom 4 | 4.25m x 2.63m | 13' 11" x 8' |
| Bedroom 3 | 3.83m x 3.07m | 12' 7" × 10' |
| Bedroom 2 incl. Dressing | 5.39m max x 3.67m | 17' 8" max x 12' |
| Principal Bedroom incl. Dressing | 5.39m max x 5.18m | 17' 8" max x 17' |
| Living Room | 5.51m x 5.39m | 18' 1" x 17' |
| Utility | 3.16m x 1.62m | 10' 4" x 5' |
| Kitchen | 5.21m x 3.15m | 17' 1" × 10' |
| Family / Dining Area | 6.43m max x 5.39m | 21' 3" max x 17' |

^{*} Retaining wall to patio not included in Plot 10

| ∢ ▶ | • | w | С | U | DW | WM | TD |
|-----------------------|----------|--------------------|----------|---------|------------|------------------------------|---------------------------|
| Measurement Points | Entrance | Fitted Wardrobe | Cupboard | Utility | Dishwasher | Space for Washing Machine | Space for Tumble Dryer |

Floorplans shown for Royal Terrace Townhouses at Knights Quarter are for approximate measurements only. Exact layouts and sizes may vary. All measurements may vary within a tolerance of 5%.



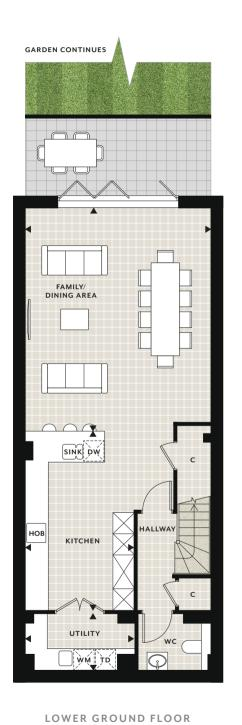
Floorplans shown for Royal Terrace Townhouses at Knights Quarter are for approximate measurements only. Exact Jayouts and sizes may vary. All measurements may vary within a tolerance of 5%, be dimensions are not intended to be used for cornect sizes and increase sizes of terms of furniture. Floorplans have been sized to fit the page as a result his slap may not be at the same scale as a large surface.

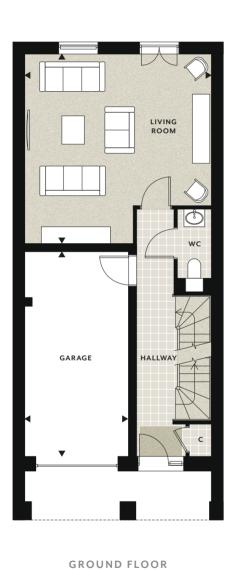
26 - KNIGHTS QUARTER

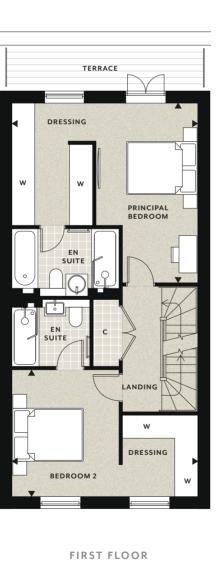
PLOTS 11, 13, 15

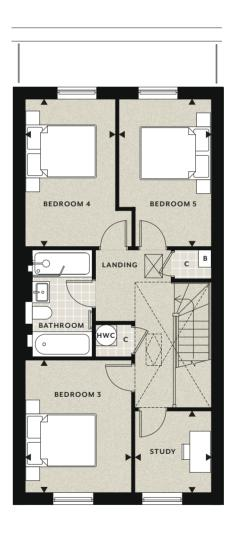
PLOTS 11, 13, 15













ACCOMMODATION

SECOND FLOOR

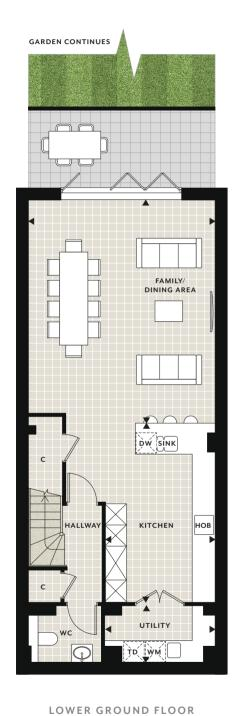
| ∢ ▶ | • | W | С | U | DW | WM | TD |
|-----------------------|----------|--------------------|----------|---------|------------|------------------------------|---------------------------|
| Measurement Points | Entrance | Fitted Wardrobe | Cupboard | Utility | Dishwasher | Space for Washing Machine | Space for Tumble Dryer |

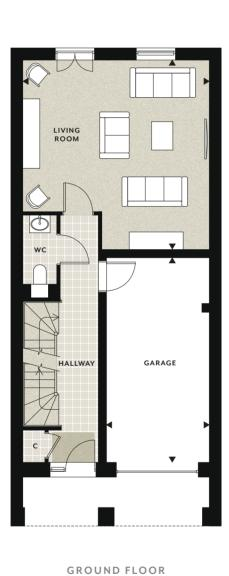
Neasurement
PointsEntranceFitted
WardrobeCupboard
CupboardUtilityDishwasher
UtilitySpace for
Washing MachineSpace for
Tumble Drye

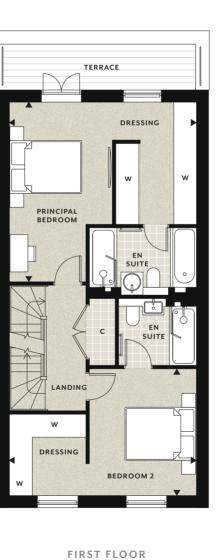
PLOT 16 PLOT 16













SECOND FLOOR




ACCOMMODATION

| Total Internal Area | 239.52 sq m | 2578 sq |
|----------------------------------|-------------------|---------------------|
| Garage | 5.94m x 2.99m | 19' 6" x 9' 10 |
| Terrace | 5.52m x 1.27m | 18.1" x 4' |
| Study | 2.33m x 2.22m | 7'8"×7' |
| Bedroom 5 | 4.25m x 2.62m | 13' 11" x 8' 7 |
| Bedroom 4 | 4.25m x 2.68m | 13' 11" × 8' 10 |
| Bedroom 3 | 3.83m x 3.09m | 12' 7" × 10' |
| Bedroom 2 incl. Dressing | 5.43m max x 3.67m | 17' 10" max x 12' (|
| Principal Bedroom incl. Dressing | 5.43m max x 5.18m | 17' 10" max x 17' (|
| Living Room | 5.51m x 5.43m | 18' 1" x 17' 10 |
| Utility | 3.20m x 1.62m | 10' 6" x 5' |
| Kitchen | 5.21m x 3.19m | 17' 1" × 10' |
| Family / Dining Area | 6.43m max x 5.43m | 21' 3" max x 17' 10 |

ROYAL TERRACE SPECIFICATION

Quality bathrooms

- Contemporary styled bathroom and sanitaryware with brushed nickel or brushed gold taps
- Mistral counter tops
- Washbasin with deck mounted taps
- Bespoke cabinetry to all bathrooms with mirror above and feature lighting
- Walk in shower with fixed head and hand held shower to principal ensuite, ensuite 2 and family bathroom to plots 2-7 and 9-16
- Bath with shower and screen to family bathroom to plots 1 and 8
- WC with dual flush plate, concealed cistern and soft close seat
- Chrome heated towel rail to all bathrooms
- Ceramic wall tiles to selected areas
- Ceramic tiled floor





Heating, electrical & lighting

- Energy efficient gas fired central heating and hot water system with central programmer
- Radiators with individual thermostatic control to all rooms to the first floor and above except where room thermostat fitted
- Underfloor heating to ground floor of plots 1-8 inclusive and lower ground floor of plots 9-16 inclusive
- Centralised mechanical ventilation with heat recovery and summer bypass
- White finished switches and sockets
- LED downlights to hall, kitchen/family/dining room, utility room and bathrooms
- LED pendant lighting to dining area, living room, and all other bedrooms
- Shaver socket provided to bathroom and ensuite(s)
- Master light switch
- Power and light to loft with ladder access

Individually designed kitchen


- Contemporary styled kitchen with modern shaker door and brushed nickel or brushed gold handles
- Silestone work surface
- Miele multi functional fan assisted oven
- Miele combination microwave oven
- Miele 76cm Induction hob
- Intergrated extractor hood
- Siemens freestanding fridge/freezer
- Caple integrated wine cooler
- Siemens Intergrated dishwasher
- Stainless steel one and a half bowl sink

- Brushed nickel or brushed gold mixer tap
- LED under wall unit lighting
- Brushed nickel sockets above work surfaces
- Separate utility cupboard with 20mm slimline laminate work surface including space for washer/dryer to plot 1 and separate washing machine and tumble dryer to plot 8

UTILITY ROOM (2-7 and 9-16)

- Separate utility room with co-ordinating cabinets and 20mm slimline laminate work surfaces
- Pre plumbed space for separate washing machine and tumble dryer





Interior finishes

- Two panel satin white finished doors with brushed nickel or brushed gold door furniture
- Painted staircase with oak handrail with stair runner from ground to first floor (plots 1-8), lower ground floor to first floor (plots 9-16)
- Full height wardrobes with shaker hinged doors to principal and second bedroom with internal fit out
- Satin paint finish to all internal joinery
- Porcelain tiled ground floor to plots 1-8 inclusive
- Porcelain tiled hallway and lower ground floor to plots
 9-16 inclusive
- Fitted carpets to the remainder of the property

External

- Feature timber front door with black satin finish and chrome door furniture
- Composite aluminium windows and casement doors
- Bi fold doors to kitchen/family/dining room opening into rear garden
- Garage (except plot 8) with power and light
- Electric vehicle charging infrastructure provided to each plot
- Private allocated parking
- Turfed rear gardens
- Outside power supply, lighting, water tap and water butt
- Garden Studio to Plot 1 above garage with external staircase access
- Chimneys are decorative external features only

Home entertainment & communications

- TV points to living room, family area and all bedrooms
- Satellite dish and wiring for Sky Q to family and living room
- Digital TV aerial and distribution system provided
- Cat 6 pre-wired home network points provided to living room, kitchen/family/dining room and all bedrooms
- USB charging points provided to kitchen and all bedrooms
- Provision for home office (refer to plot specific floor plan)
- Telephone point to living room and principal bedroom


Computer generated images are indicative only. Your attention is drawn to the fact that in rare circumstances it may not be possible to obtain the exact products or materials referred to in the specification. Berkeley reserves the right to alter, amend or update the specification, which may include changes in the colour, material and/or brand specification, the colour cases, a similar alternative will be provided. Berkeley reserves the right to make these changes as required.

Security & peace of mind

- High security front door with multi point locking system
- External light to all external doors with PIR control to house frontage
- Facility for future wireless alarm system
- Mains fed smoke detectors with battery back up
- 10 year NHBC buildmark warranty
- 2 Year Berkeley Warranty

Communal areas

- Residents' Gymnasium
- Landscaped communal gardens






36 – KNIGHTS QUARTER



TRANSFORMING LIFESTYLES







Please scan this QR code for more information on how we are **TRANSFORMING TOMORROW**

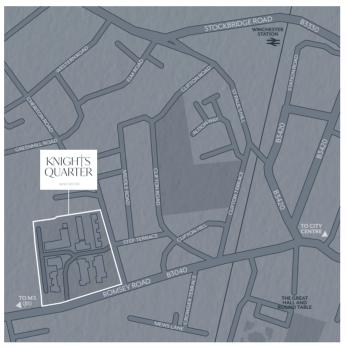


Get in touch

Sales Suite Open Daily 10am – 5pm Knights Quarter, Romsey Road, Winchester SO22 5TB Telephone: 01962 679000

> knightsquarter.co.uk knightsquarter@berkeleygroup.co.uk





Maps are not to scale and show approximate locations only. The information in this document is indicative and is intended to act as a guide only as to the finished product. Accordingly, due to Berkeley's policy of continuous improvement, the finished product may vary from the information provided. It may not be possible to provide the exact materials as referred to in the brochure. In such cases a suitable alternative will be provided. Berkeley reserves the right to make these changes as required. These particulars should not be relied upon as statements of fact or representations and applicants must satisfy themselves by inspection or otherwise as to their correctness. This information does not constitute a contract or warranty. The dimensions given on plans are subject to minor variations and are not intended to be used for carpet sizes, applicance sizes or items of furniture. Knights Quarter is a marketing name and will not necessarily form part of the approved postal address. Applicants are advised to contact Berkeley to ascertain the availability of any particular property.







