

FERNWOOD

A COLLECTION OF 3, 4 & 5 BEDROOM HOMES







With all the benefits that come from living in a well-served village and all the advantages of a brand-new home, Kings Meadow is the perfect fusion that adds up to an exceptional lifestyle.

Fernwood, a thriving and growing community, has established itself as a desirable location that offers a real village feel as well as superb travel links for commuters. Green space is at the heart of Fernwood too for a setting that's a breath of fresh air, yet all the amenities of town life are just three miles away in Newark. The three, four and five bedroomed homes reflect Allison Homes' commitment to strong design, quality, and craftsmanship, so whether this is your first home, a move for more family space now or in the future, or one to downsize for relaxed living, this is the perfect opportunity to discover all that Kings Meadow offers.







# ALL ABOUT BEING PART OF AN ACTIVE AND ENGAGED COMMUNITY

KINGS MEADOW

From highly rated schools to family-friendly hostelries, at Kings Meadow you'll feel part of an evolving, friendly neighbourhood.


The Fernwood Village Hall in Rubys Avenue is the focus of community activities; here you'll also find a cluster of amenities including a convenience store and a hair salon, as well as the Brews Brothers eating spot, popular for lunch or coffee inside or on the outdoor terrace.

The Tawny Owl is a family pub serving up pub classics and craft ale, and, like the Rubys Avenue hub is just half a mile away.

Working families will welcome Fernwood Day nursery and After School and Holiday Club, rated Good by Ofsted. Chuter Ede Primary School offers a raft of after-school activities and is rated Outstanding, while Fernwood's Suthers Senior School is set in brand-new state-of-the-art buildings. Locally there are play parks and opportunities for active sports with tennis courts and football pitches, while the community park and woodland areas are perfect for walks - or exploring as a group with Fernwood's welcoming wildlife preservation society.



FERNWOOD GREEN 0.4 MILES



TAWNY OWL - FAMILY PUB 0.5 MILES



LINCOLN 22 MILES



NOTTINGHAM 24 MILES



# ALL ABOUT VIBRANT TOWN LIFE ON THE DOORSTEP

From shopping and dining to magical events at the castle and a packed theatre calendar, Newark offers a wealth of things to do all-year-round.

Newark's marketplace is the historic heart of the town, the perfect setting to browse Wednesday, Friday and Saturday general markets, collectors and eco markets, and regular Farmers' Markets. Characterful courtyards and archways meet modern shopping at Saint Marks Place, with names from W H Smiths to Wilko, Clintons to Clarks, or shop in the beautiful Buttermarket. The Palace Theatre offers top names, talk shows and tribute bands, or catch a film at the Odeon. Newark Sports Centre has activities for everyone, with its Active programme for toddlers through to teenagers offering swimming, fitness and football, gymnastics and street-dance.

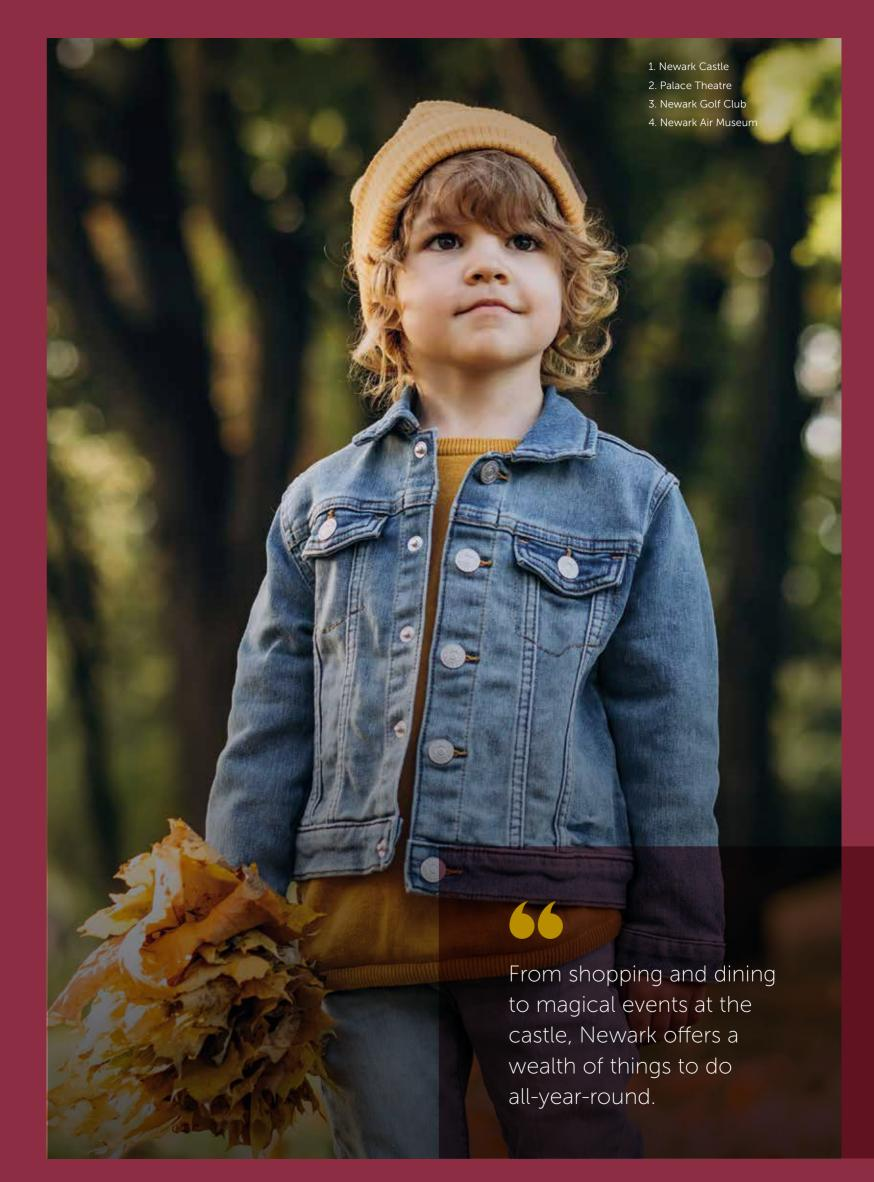
The National Civil War Centre explores Newark's major role in history. Here you can explore exciting interactive galleries or dress-up for a selfie, 17th Century style, while Newark Castle and Gardens is the perfect setting for Christmas at the Castle events, summer's open-air theatre, and enchanted forest-themed trails. Around Newark and all ten minutes' drive or less you'll also find an exciting Air Museum, Newark Golf Club, and an RSPB reserve to watch spectacular murmurations of 40,000 starlings at sunset. Or visit an alpaca farm for breakfast overlooking the paddocks, or the opportunity to walk alongside these gentle creatures.











## SITE PLAN

### OUR HOMES

- The Apple 3 Bedroom Home Homes 7 & 328
- The Dogwood 3 Bedroom Home Homes 331 & 333
- The Hemlock
  3 Bedroom Home
  Homes 300, 301, 315 & 316
- The Crab Apple 3 Bedroom Home Homes 12, 13 & 14
- The Blackthorn 3 Bedroom Home Homes 23 & 346
- The Holly 3 Bedroom Home Homes 6, 8, 26, 27 & 327
- The Eucalyptus 3 Bedroom Home Homes 304 & 305
- The Mulberry 4 Bedroom Home Homes 309 & 317
- The Poplar 4 Bedroom Home Homes 339 & 340
- The Cyprus
  4 Bedroom Home
  Homes 1, 2, 15, 16, 17, 310, 311, 312,
  341, 342, 343, 344, 345, 348 & 349
- I he Elm 4 Bedroom Home Homes 3, 9, 22, 24, 25, 30, 307, 318, 329, 332, 334, 335 & 350
- The Willow 4 Bedroom Home Homes 18, 21 & 306
- The Walnut Special
  4 Bedroom Home
  Homes 5, 19, 20, 28, 29, 302 & 303



BCP Bin Collection Point

LAP Local area of Play

illustration purposes only and is subject to change. Footpaths subject to change. Purchasers are advised to check with our Sales Executives on the home of

their choice. The site details and individual house types are subject to planning variation.



Three bedroom home

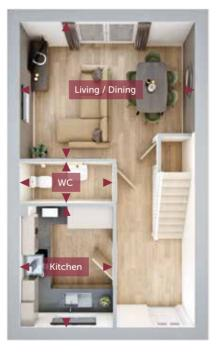
The hallway of the Apple leads into a dual aspect open plan living / dining space which opens on to the rear garden through French doors. The ground floor also features a separate kitchen and a cloakroom. Upstairs are two double bedrooms, a single bedroom and a family bathroom.





FIRST FLOOR

Bedroom 14574mm x 2570mm15'0" x 8'5"Bedroom 22872mm x 2624mm9'5" x 8'7"Bedroom 33340mm x 1862mm11'0" x 6'1"Bathroom2479mm x 1386mm8'2" x 4'7"



GROUND FLOOR

 Living / Dining
 4574mm x 3584mm
 15'0" x 11'9"

 Kitchen
 3162mm x 2437mm
 10'5" x 8'0"

 WC
 2437mm x 1075mm
 8'0" x 3'6"

All images used are for illustrative purpose only. Dimensions given are illustrative for this house type and individual properties may differ. Please check with your Sales Executives in respect of individual properties. We give maximum dimensions within each room and these may include areas of fixtures and fittings including fitted furniture. These dimensions should not be used for carpet or flooring sizes, appliance spaces or items of furniture. All images, photographs and dimensions are not intended to be relied upon for, nor to form part of any contract unless specifically incorporated in writing into the contract.



Three bedroom home

The distinctive Dogwood benefits from a spacious open plan dual aspect living area that flows seamlessly into the kitchen / dining space, opening on to the rear garden through French doors. The ground floor also features a cloakroom. Upstairs is bedroom 1 with en suite, a further double and a single bedroom, as well as a family bathroom.





FIRST FLOOR

 Bedroom 1
 3200mm x 3066mm
 10'6" x 10'1"

 En suite
 2693mm x 1672mm
 8'10 x 5'6"

 Bedroom 2
 2674mm x 2662mm
 8'9" x 8'9"

 Bedroom 3
 3011mm x 2197mm
 9'11" x 7'3"

 Bathroom
 2030mm x 1925mm
 6'8" x 6'4"



GROUND FLOOR

 Living Room
 4960mm x 4787mm
 16'3" x 15'9"

 Kitchen / Dining
 4960mm x 2600mm
 16'3" x 8'6"

 WC
 1685mm x 850mm
 5'6" x 2'9"

All images used are for illustrative purpose only. Dimensions given are illustrative for this house type and individual properties may differ. Please check with your Sales Executives in respect of individual properties. We give maximum dimensions within each room and these may include areas of fixtures and fittings including fitted furniture. These dimensions should not be used for carpet or flooring sizes, appliance spaces or items of furniture. All images, photographs and dimensions are not intended to be relied upon for, nor to form part of any contract unless specifically incorporated in writing into the contract.



HOMES 300, 301, 315 & 316

Three bedroom home

The Hemlock offers smart semi-detached living, where space flows beautifully from the living room to the kitchen / dining space with French doors to the rear garden, complemented by a ground floor cloakroom. Upstairs is bedroom 1 with en suite, two further bedrooms - one double, one single - and a family bathroom.





FIRST FLOOR

 Bedroom 1
 3860mm x 3164mm
 12'8" x 10'5"

 En suite
 2013mm x 1665mm
 6'7" x 5'6"

 Bedroom 2
 3114mm x 2611mm
 10'3" x 8'7"

 Bedroom 3
 2744mm x 2095mm
 9'0" x 6'11"

 Bathroom
 2744mm x 1775mm
 9'0" x 5'10"



GROUND FLOOR

 Living Room
 4358mm x 3711mm
 14'4" x 12'2"

 Kitchen
 3931mm x 2764mm
 12'11" x 9'1"

 Dining
 2612mm x 2610mm
 8'7" x 8'7"

 WC
 1900mm x 1061mm
 6'3" x 3'6"

All images used are for illustrative purpose only. Dimensions given are illustrative for this house type and individual properties may differ. Please check with your Sales Executives in respect of individual properties. We give maximum dimensions within each room and these may include areas of fixtures and fittings including fitted furniture. These dimensions should not be used for carpet or flooring sizes, appliance spaces or items of furniture. All images, photographs and dimensions are not intended to be relied upon for, nor to form part of any contract unless specifically incorporated in writing into the contract.



Three bedroom home

The Crab Apple offers a comfortable living / dining space, opening up to the garden via French doors, and a separate kitchen. There is also a utility and cloakroom to the ground floor. Upstairs are two double bedrooms, with bedroom 1 benefiting from an en suite, and a single bedroom. There is also a family bathroom.





FIRST FLOOR

Bedroom 14580mm x 3330mm15'0" x 10'11"En suite2434mm x 1708mm8'0" x 5'7"Bedroom 23150mm x 2446mm10'4" x 8'0"Bedroom 33150mm x 2046mm10'4" x 6'9"Bathroom2701mm x 1693mm8'10" x 5'7"



GROUND FLOOR

 Living / Dining
 4580mm x 4097mm
 15'0" x 13'5"

 Kitchen
 4580mm x 3049mm
 15'0" x 10'0"

 Utility
 2219mm x 2034mm
 7'3" x 6'8"

 WC
 2034mm x 1007mm
 6'8" x 3'4"

All images used are for illustrative purpose only. Dimensions given are illustrative for this house type and individual properties may differ. Please check with your Sales Executives in respect of individual properties. We give maximum dimensions within each room and these may include areas of fixtures and fittings including fitted furniture. These dimensions should not be used for carpet or flooring sizes, appliance spaces or items of furniture. All images, photographs and dimensions are not intended to be relied upon for, nor to form part of any contract unless specifically incorporated in writing into the contract.



HOMES 23 & 346

Three bedroom home

The double-fronted detached Blackthorn features an airy and spacious triple-aspect living room which opens on to the rear garden through French doors, and a separate kitchen / dining space, the ground floor also features a cloakroom. Upstairs are two double bedrooms, one with an en suite, a single bedroom and a family bathroom.





FIRST FLOOR

Bedroom 13584mm x 3097mm11'9" x 10'2"En suite2349mm x 1438mm7'9" x 4'9"Bedroom 23602mm x 3103mm11'10" x 10'2"Bedroom 32504mm x 2444mm8'3" x 8'0"Bathroom1997mm x 1963mm6'7" x 6'5"



GROUND FLOOR

 Living Room
 5635mm x 3044mm
 18'6" x 10'0"

 Kitchen / Dining
 5635mm x 3602mm
 18'6" x 11'10"

 WC
 1812mm x 1003mm
 5'11" x 3'4"

All images used are for illustrative purpose only. Dimensions given are illustrative for this house type and individual properties may differ. Please check with your Sales Executives in respect of individual properties. We give maximum dimensions within each room and these may include areas of fixtures and fittings including fitted furniture. These dimensions should not be used for carpet or flooring sizes, appliance spaces or items of furniture. All images, photographs and dimensions are not intended to be relied upon for, nor to form part of any contract unless specifically incorporated in writing into the contract.



HOMES 6, 8, 26, 27 & 327

Three bedroom home

The Holly offers carefully balanced living space with both the living room and kitchen / dining room benefiting from a dual-aspect design. The ground floor also features a cloakroom. Upstairs is bedroom 1 with en suite, a further double and a single bedroom, as well as a family bathroom.





FIRST FLOOR

Bedroom 13584mm x 3209mm11'9" x 10'6"En suite2356mm x 1438mm7'9" x 4'9"Bedroom 23602mm x 3103mm11'10" x 10'2"Bedroom 32504mm x 2444mm8'3" x 8'0"Bathroom2168mm x 1963mm7'1" x 6'5"



GROUND FLOOR

 Living Room
 5635mm x 3147mm
 18'6" x 10'4"

 Kitchen / Dining
 5635mm x 3577mm
 18'6" x 11'9"

 WC
 1974mm x 1010mm
 6'6" x 3'4"

All images used are for illustrative purpose only. Dimensions given are illustrative for this house type and individual properties may differ. Please check with your Sales Executives in respect of individual properties. We give maximum dimensions within each room and these may include areas of fixtures and fittings including fitted furniture. These dimensions should not be used for carpet or flooring sizes, appliance spaces or items of furniture. All images, photographs and dimensions are not intended to be relied upon for, nor to form part of any contract unless specifically incorporated in writing into the contract.



Three bedroom home

The semi-detached Eucalyptus offers contemporary living space set over three floors.

The ground floor features a separate kitchen, a living/dining space that opens to the garden through French doors, and a cloakroom. The first floor features two bedrooms, one being double in size and a family bathroom, whilst a private bedroom suite occupies the entire second floor.



Bedroom 1 En suite 4409mm x 3641mm 14'6" x 11'11" 2547mm x 2228mm 8'4" x 7'4"



SECOND FLOOR



GROUND FLOOR



FIRST FLOOR

 Living / Dining
 4574mm x 3584mm
 15'0" x 11'9"
 Bedroom 2
 4575mm x 2920mm
 15'0" x 9'7"

 Kitchen
 3162mm x 2437mm
 10'5" x 8'0"
 Bedroom 3
 2976mm x 2438mm
 9'9"x 8'0"

 WC
 2437mm x 1075mm
 8'0" x 3'6"
 Bathroom
 2438mm x 1925mm
 8'0" x 6'4"

All images used are for illustrative purpose only. Dimensions given are illustrative for this house type and individual properties may differ. Please check with your Sales Executives in respect of individual properties. We give maximum dimensions within each room and these may include areas of fixtures and fittings including fitted furniture. These dimensions should not be used for carpet or flooring sizes, appliance spaces or items of furniture. All images, photographs and dimensions are not intended to be relied upon for, nor to form part of any contract unless specifically incorporated in writing into the contract.

22



Four bedroom home

The Mulberry's distinctive layout offers living space that includes a separate living room, with French doors that open to the garden, plus an extended kitchen / dining area running from the front to the rear of the house, finishing on a utility room with outside access. Upstairs are four bedrooms, three of which are double in size, with bedroom 1 boasting a fitted wardrobe and an en suite, as well as a family bathroom.





En suite2964mm x 2344mm9'9" x 7'8"Bedroom 23432mm x 3313mm11'3" x 10'11"Bedroom 34718mm x 2647mm15'6" x 8'8"Bedroom 43079mm x 2528mm10'1" x 8'4"Bathroom2373mm x 2093mm7'9" x 6'10"

Bedroom 1

4365mm x 4312mm 14'4" x 14'2"

FIRST FLOOR



GROUND FLOOR

 Living Room
 4970mm x 3407mm
 16'4" x 11'2"

 Kitchen / Dining
 6031mm x 2990mm
 19'10" x 9'10"

 Utility
 2990mm x 1766mm
 9'10" x 5'10"

 WC
 1778mm x 900mm
 5'10" x 2'11"

All images used are for illustrative purpose only. Dimensions given are illustrative for this house type and individual properties may differ. Please check with your Sales Executives in respect of individual properties. We give maximum dimensions within each room and these may include areas of fixtures and fittings including fitted furniture. These dimensions should not be used for carpet or flooring sizes, appliance spaces or items of furniture. All images, photographs and dimensions are not intended to be relied upon for, nor to form part of any contract unless specifically incorporated in writing into the contract.



Four bedroom home

The semi-detached Poplar offers contemporary living space set over three floors. The ground floor features an open plan kitchen/dining/family room, which also includes a utility area. There is also a cloakroom to the ground floor. The first floor consists of the living room, shower room and a double bedroom.

Three further bedrooms, two of which are doubles, and the family bathroom can be found on the second floor.



Bedroom 24777mm x 2674mm15'8" x 8'9"Bedroom 33019mm x 2675mm9'11" x 8'9"Bedroom 42851mm x 2092mm9'4" x 6'10"Bathroom2092mm x 1917mm6'10" x 6'4"



SECOND FLOOR



GROUND FLOOR



FIRST FLOOR

Dining / Family	4541mm x 2717mm	14'11" x 8'11"
Kitchen	3344mm x 3012mm	11'0" x 9'11"
Utility	2762mm x 1843mm	9'1" x 6'1"
WC	1693mm x 1000mm	5′7″ x 3′3″

 Living Room
 4855mm x 3764mm
 15'11" x 12'4"

 Bedroom 1
 4033mm x 2744mm
 13'3" x 9'0"

 Shower room
 2023mm x 1918mm
 6'8" x 6'4"

All images used are for illustrative purpose only. Dimensions given are illustrative for this house type and individual properties may differ. Please check with your Sales Executives in respect of individual properties. We give maximum dimensions within each room and these may include areas of fixtures and fittings including fitted furniture. These dimensions should not be used for carpet or flooring sizes, appliance spaces or items of furniture. All images, photographs and dimensions are not intended to be relied upon for, nor to form part of any contract unless specifically incorporated in writing into the contract.



HOMES 1, 2, 15, 16, 17, 310, 311, 312, 341, 342, 343, 344, 345, 348 & 349

Four bedroom home

The Cyprus offers flexible living over three storeys. The ground floor features a living / dining area opening onto the garden via French doors, with separate kitchen, plus a utility and cloakroom. The first floor features bedroom 1 with dressing room and en suite, bedroom 2 and a family bathroom. The second floor features two double bedrooms, one with an en suite.



Bedroom 2 4588mm x 4103mm 15'1" x 13'6" Bedroom 3 4588mm x 3074mm 15'1" x 10'1"



SECOND FLOOR



GROUND FLOOR



FIRST FLOOR

Living / Dining	4589mm x 4087mm	15′1″ x 13′5″	Bedroom 1	4086mm x 3889mm	13′5″ x 12′9″
Kitchen	3314mm x 3049mm	10'11" x 10'0"	En suite	2275mm x 1695mm	7'6" x 5'7"
Utility	2219mm x 2034mm	7′3″ x 6′8″	Bedroom 4	3155mm x 2639mm	10'4" x 8'8"
WC	2034mm x 1008mm	6'8" x 3'4"	Bathroom	3155mm x 1862mm	10'4" x 6'1"

All images used are for illustrative purpose only. Dimensions given are illustrative for this house type and individual properties may differ. Please check with your Sales Executives in respect of individual properties. We give maximum dimensions within each room and these may include areas of fixtures and fittings including fitted furniture. These dimensions should not be used for carpet or flooring sizes, appliance spaces or items of furniture. All images, photographs and dimensions are not intended to be relied upon for, nor to form part of any contract unless specifically incorporated in writing into the contract.



HOMES 3, 9, 22, 24, 25, 30, 307, 318, 329, 332, 334, 335 & 350

Four bedroom home

The double-fronted detached Elm features a light-filled, double-aspect living room and kitchen / dining space which both open on to the rear garden through French doors. The ground floor also features a utility room and cloakroom. Upstairs are three double bedrooms, one with an en suite, a family bathroom and a fourth single bedroom that's also perfect for use as a home office.





FIRST FLOOR

Bedroom 14066mm x 3468mm13'4" x 11'5"En suite2549mm x 1925mm8'4" x 6'4"Bedroom 24064mm x 3103mm13'4" x 10'2"Bedroom 33468mm x 2718mm11'5" x 8'11"Bedroom 42721mm x 2659mm8'11" x 8'9"Bathroom2370mm x 1700mm7'9" x 5'7"



GROUND FLOOR

 Living Room
 6872mm x 3442mm
 22'7" x 11'4"

 Kitchen
 4000mm x 3041mm
 13'2" x 10'0"

 Dining
 3041mm x 2872mm
 10'0" x 9'5"

 Utility
 2701mm x 1890mm
 8'10" x 6'2"

 WC
 1650mm x 1000mm
 5'5" x 3'3"

All images used are for illustrative purpose only. Dimensions given are illustrative for this house type and individual properties may differ. Please check with your Sales Executives in respect of individual properties. We give maximum dimensions within each room and these may include areas of fixtures and fittings including fitted furniture. These dimensions should not be used for carpet or flooring sizes, appliance spaces or items of furniture. All images, photographs and dimensions are not intended to be relied upon for, nor to form part of any contract unless specifically incorporated in writing into the contract.



Four bedroom home

The spacious detached Willow offers an impressive use of space. Downstairs is a separate kitchen with breakfast area and an open plan living / dining room, with French doors opening up to the garden.

There is also a cloakroom and utility room, which can be accessed through the single garage.

Upstairs are three double bedrooms with bedroom 1 benefiting from an en suite,
a single bedroom and family bathroom.





Bedroom 14643mm x 4234mm15'3" x 13'11"En suite2534mm x 1200mm8'4" x 3'11"Bedroom 23563mm x 3077mm11'8" x 10'1"Bedroom 33150mm x 2886mm10'4" x 9'6"Bedroom 43282mm x 2001mm10'9" x 6'7"Bathroom2100mm x 1888mm6'11" x 6'2"

FIRST FLOOR



 Living Room
 4980mm x 3611mm
 16'4" x 11'10"

 Dining
 4277mm x 3563mm
 14'1" x 11'8"

 Kitchen
 2953mm x 2680mm
 9'8" x 8'10"

 Breakfast
 2813mm x 2518mm
 9'3" x 8'3"

 Utility
 1870mm x 1599mm
 6'2" x 5'3"

 WC
 1850mm x 1014mm
 6'1" x 3'4"

GROUND FLOOR

All images used are for illustrative purpose only. Dimensions given are illustrative for this house type and individual properties may differ. Please check with your Sales Executives in respect of individual properties. We give maximum dimensions within each room and these may include areas of fixtures and fittings including fitted furniture. These dimensions should not be used for carpet or flooring sizes, appliance spaces or items of furniture. All images, photographs and dimensions are not intended to be relied upon for, nor to form part of any contract unless specifically incorporated in writing into the contract.



## THE WALNUT SPECIAL

HOMES 5, 19, 20, 28, 29, 302 & 303

Four bedroom home

The detached Walnut Special features flowing yet beautifully delineated living space creating a separate living room leading on to a kitchen / dining / family area with French doors out to the rear garden. The ground floor also features a utility room, cloakroom and a study area off the hallway. Upstairs three of the four bedrooms are double, including bedroom 1 with en suite, and a family bathroom.





Bedroom 13773mm x 3696mm12'5" x 12'2"En suite2639mm x 1475mm8'8" x 4'10"Bedroom 23773mm x 2921mm12'5" x 9'7"Bedroom 33385mm x 2949mm11'1" x 9'8"Bedroom 43375mm x 2717mm11'1" x 8'11"Bathroom2466mm x 2271mm8'1" x 7'5"

FIRST FLOOR



 Living Room
 4986mm x 3768mm
 16'4" x 12'4"

 Dining / Family
 5094mm x 3194mm
 16'9" x 10'6"

 Kitchen
 3401mm x 3375mm
 11'2" x 11'1"

 Utility
 2027mm x 1766mm
 6'8" x 5'10"

 Study
 1836mm x 1824mm
 6'0" x 6'0"

 WC
 1736mm x 1025mm
 5'8" x 3'4"

#### GROUND FLOOR

All images used are for illustrative purpose only. Dimensions given are illustrative for this house type and individual properties may differ. Please check with your Sales Executives in respect of individual properties. We give maximum dimensions within each room and these may include areas of fixtures and fittings including fitted furniture. These dimensions should not be used for carpet or flooring sizes, appliance spaces or items of furniture. All images, photographs and dimensions are not intended to be relied upon for, nor to form part of any contract unless specifically incorporated in writing into the contract.



Five bedroom home

The spacious double-fronted detached Ash offers impressive looks and space. Downstairs, both opening on to the rear garden through French doors are a large separate double-aspect living room and a separate kitchen / dining / family space. This floor also features a utility room, cloakroom and a useful study. The first floor features 5 bedrooms, four of them double, two with en suites - and a family bathroom.





Bedroom 1 4159mm x 3846mm 13'8" x 12'8" En suite 1 2463mm x 2171mm 8'1" x 7'2" 3830mm x 2760mm 12'7" x 9'1" Bedroom 2 En suite 2 2640mm x 2510mm 8'8" x 8'3" Bedroom 3 3665mm x 2576mm 12'0" x 8'5" Bedroom 4 3683mm x 2724mm 12'1" x 8'11" Bedroom 5 2775mm x 2553mm 9'1" x 8'5" Bathroom 2415mm x 2233mm 7'11" x 7'4"

FIRST FLOOR



 Living Room
 8223mm x 3639mm
 27'0" x 11'11"

 Kitchen / Dining
 5465mm x 4227mm
 17'11" x 13'11"

 Family Area
 3651mm x 3277mm
 12'0" x 10'9"

 Study
 3651mm x 2000mm
 12'0" x 6'7"

 Utility
 2683mm x 1668mm
 8'10" x 5'6"

 WC
 1801mm x 1037mm
 5'11" x 3'5"

GROUND FLOOR

All images used are for illustrative purpose only. Dimensions given are illustrative for this house type and individual properties may differ. Please check with your Sales Executives in respect of individual properties. We give maximum dimensions within each room and these may include areas of fixtures and fittings including fitted furniture. These dimensions should not be used for carpet or flooring sizes, appliance spaces or items of furniture. All images, photographs and dimensions are not intended to be relied upon for, nor to form part of any contract unless specifically incorporated in writing into the contract.



HOMES 4, 313, 314 & 330

Five bedroom home

The detached Oak's distinctive design allows spacious accommodation throughout. Downstairs features a separate living room, and an expansive dining / family area flowing into the kitchen. There are two cloakrooms and a utility room. Upstairs features three double bedrooms, two of which have en suites and built-in wardrobes. There are also two single bedrooms, one of which could be used for a study.





5955mm x 4023mm 19'7" x 13'2" Bedroom 1 En suite 1 2204mm x 1963mm 7'3" x 6'5" Bedroom 2 4843mm x 4380mm 15'11" x 14'5" En suite 2 2600mm x 1025mm 8'6" x 3'4" Bedroom 3 3712mm x 3563mm 12'2" x 11'8" Bedroom 4 2721mm x 2600mm 8'11" x 8'6" 2482mm x 2186mm 8'2" x 7'7" Bedroom 5 Bathroom 2695mm x 2600mm 8'10" x 8'6"

FIRST FLOOR



Living Room5955mm x 4023mm19'7" x 13'2"Dining / Family6372mm x 3843mm20'11" x 12'7"Kitchen4395mm x 4380mm14'5" x 14'5"Utility2350mm x 2317mm7'9" x 7'7"WC 11752mm x 956mm5'9" x 3'2"WC 21950mm x 1112mm6'5" x 3'3"

GROUND FLOOR

All images used are for illustrative purpose only. Dimensions given are illustrative for this house type and individual properties may differ. Please check with your Sales Executives in respect of individual properties. We give maximum dimensions within each room and these may include areas of fixtures and fittings including fitted furniture. These dimensions should not be used for carpet or flooring sizes, appliance spaces or items of furniture. All images, photographs and dimensions are not intended to be relied upon for, nor to form part of any contract unless specifically incorporated in writing into the contract.



Five bedroom home

The detached Wellingtonia's distinctive and impressive L-shaped design includes spacious accommodation throughout. Downstairs features a separate living room and expansive kitchen / dining / family area that leads on to the rear garden through French doors.

There's also a utility room, cloakroom, study and an integral double garage. Upstairs is the main bedroom suite which includes a separate dressing room and en suite with bath, plus four further bedrooms, two of which are double and one with en suite – and a family bathroom.





7900mm x 6003mm 25'11" x 19'8" Bedroom 1 Dressing 2825mm x 2073mm 9'3" x 6'10" En suite 1 2825mm x 2579mm 9'3" x 8'6" Bedroom 2 5168mm x 3679mm 17'0" x 12'1" En suite 2 2416mm x 1824mm 7′11″ x 6′0″ Bedroom 3 3799mm x 3679mm 12'6" x 12'1" Bedroom 4 3679mm x 2575mm 12'1" x 8'5" Bedroom 5 3666mm x 2348mm 12'0" x 7'9" Bathroom 2804mm x 2348mm 9'2" x 7'9"

### FIRST FLOOR



 Living Room
 6115mm x 3666mm
 20'1" x 12'0"

 Kitchen
 6115mm x 3166mm
 20'1" x 10'5"

 Dining / Family
 5208mm x 4010mm
 17'1" x 13'2"

 Study
 2574mm x 2303mm
 8'5" x 7'7"

 Utility
 2304mm x 2276mm
 7'7" x 7'6"

 WC
 2175mm x 977mm
 7'2" x 3'2"

#### GROUND FLOOR

All images used are for illustrative purpose only. Dimensions given are illustrative for this house type and individual properties may differ. Please check with your Sales Executives in respect of individual properties. We give maximum dimensions within each room and these may include areas of fixtures and fittings including fitted furniture. These dimensions should not be used for carpet or flooring sizes, appliance spaces or items of furniture. All images, photographs and dimensions are not intended to be relied upon for, nor to form part of any contract unless specifically incorporated in writing into the contract.



Synonymous with the quality of design and craftsmanship associated with all Allison Homes developments, all the houses at Kings Meadow benefit from a high standard specification.

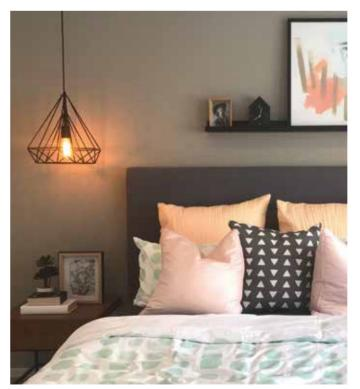
This includes contemporary kitchens with glass splashbacks and integrated stainless steel electric ovens (single or double according to individual homes), gas hobs and chimney-style extractors.


In all houses, the bathrooms and en suites feature white sanitaryware and heated towel rails, with en suites benefiting from full height tiling to the shower area. To help reduce energy bills, all homes feature an energy efficient boiler and thermostatic radiator valves to all habitable rooms, with white low energy LEDs to the kitchen, bathroom, en suite and cloakroom (where applicable).

42











Each home at Kings Meadow has been designed to maximise light and space and, according to plot, comes equipped with a full range of integrated appliances in the kitchen and sleek bathrooms and en suites, ensuring these are homes for contemporary living in every way.




## ALL ABOUT MAKINGTHE CUSTOMER OUR PRIORITY

We aim to make choosing, buying, and moving to your Allison home as stress-free as possible, to deliver exemplary customer service, and keep you fully informed right through your home buying experience.









After completing a pre-reservation form you sign a reservation agreement. Depending on the stage of construction you can choose to enhance your home from our 'JUST FOR YOU' range.

#### MEET THE TEAM

An appointment is made to meet your dedicated site manager who can answer questions on progress along the way. We also provide you with a main point of contact within our team.

#### IT'S ON ITS WAY

You'll receive an estimated completion date as well as regular updates, and while factors like weather can affect the build progress of your new Allison home, we'll always make every effort to meet our deadlines.

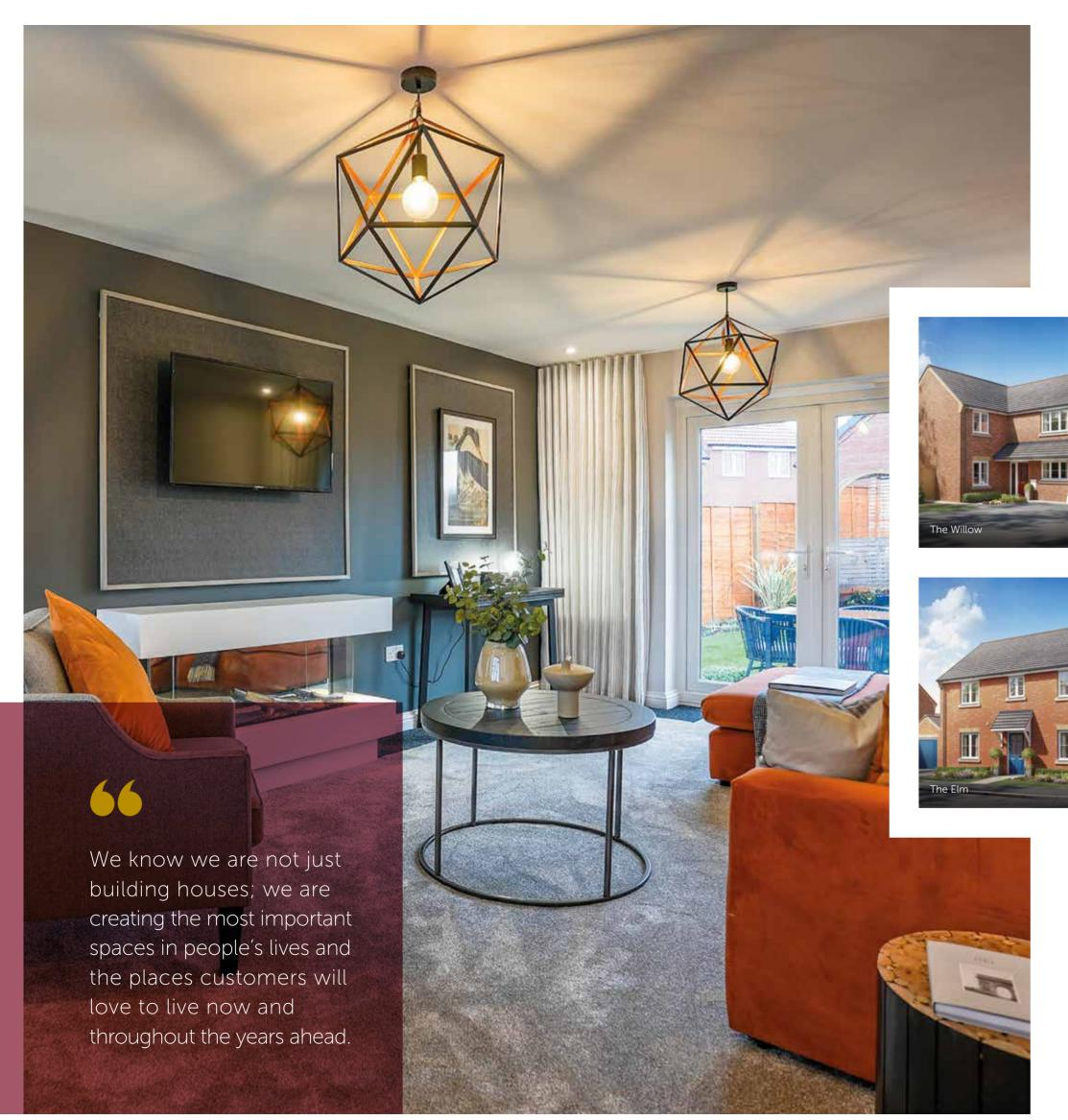
Before moving in you'll be invited to attend your new home demonstration. Don't miss this invaluable opportunity to familiarise yourself, from where everything is located to how it works.

#### **OUR COMMITMENT CONTINUES**

- After moving in there is a '14 Day Settling In' review where any issues that need sorting out are agreed
- Our dedicated Aftercare service team deal with any warranty aspects for two-years - in an emergency there's a dedicated telephone number in your handover pack
- On the 1st anniversary of owning your home, we make contact with you to ensure that you are enjoying your new home in every way

GOOD TO KNOW...

Your home is covered by a 10-year warranty from the NHBC, just one of the many benefits of a brand-new home.





We have never expected more from our home than we do today, from its energy-efficiency and environmental impact, to the different roles it is asked to play in our life. What has remained constant however is the central importance of our home, a place where we re-energise and unwind, increasingly work in - and where families grow. So, at Allison Homes we know we are not just building houses; we are creating the most important spaces in people's lives and the places customers will love to live now and throughout the years ahead.

That's why we ensure an Allison home is something exceptional. Our breadth of experience meets a forward-thinking outlook, and we listen to customer feedback and benefit from the insight and passion for homes of our 200 strong team. Then we design and build the best homes we can for modern, evolving lifestyles. We look at the familiar in a new light too, from redrawing kitchen designs for flexibility to work from home, to transforming underused space like garages for multi-use whether it's for storage, an office or a gym. And we always ensure living areas are a balance between that all-important family space and private space for everyone.

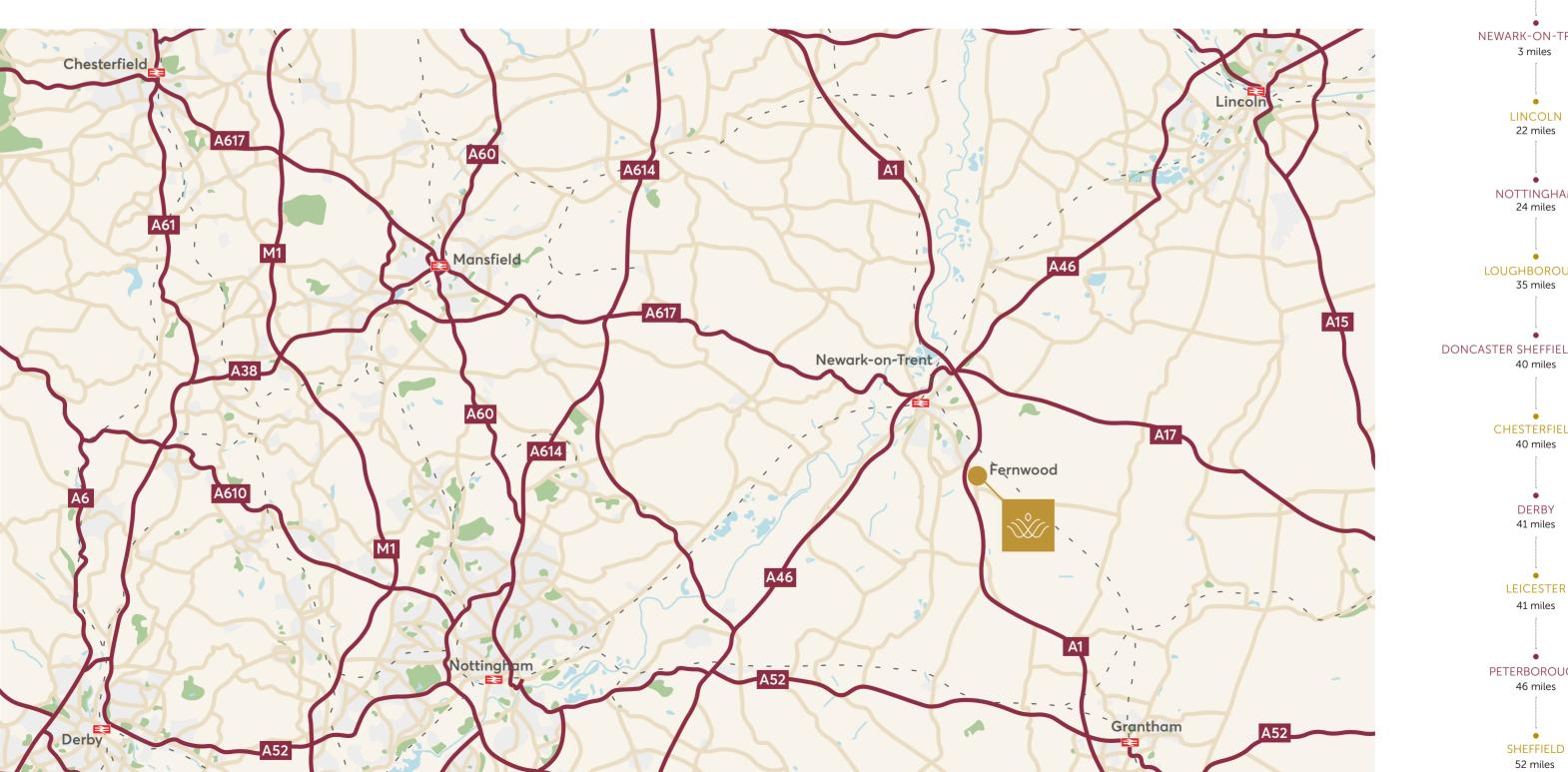
Once you have chosen your home, we understand delivering it on time and to the highest quality matters. Which is why, from site managers to suppliers, we work only with those who share our values of commitment and pride in the job. These relationships with everyone involved in your home are the most important things we build – and the foundations of a home that, inside and out, you can be as proud of as we are.

KINGS MEADOW KINGS MEADOW



At Kings Meadow you can enjoy excellent transport links, including local bus services into Newark if you don't wish to use the car. Newark Northgate station on the East Coast Main Line offers services to Grantham and Retford as well as fast trains into London King's Cross in under 90 minutes, while Newark Castle station's East Midlands Railway services run to Nottingham in 21 minutes, to Leicester in 73 minutes and on to the east coast.

By road, the A1 is easily accessed nearby with the A46 and A17 intersecting at Newark for travel across the region, while Doncaster Sheffield Airport with destinations from Florida and Tenerife to Antalya and Alicante is around 42 minutes' drive.



NEWARK-ON-TRENT 3 miles LINCOLN 22 miles NOTTINGHAM 24 miles LOUGHBOROUGH 35 miles DONCASTER SHEFFIELD AIRPORT 40 miles CHESTERFIELD 40 miles DERBY 41 miles LEICESTER 41 miles PETERBOROUGH 46 miles

Distances represent quickest routes by road. Information from Google Maps. Information correct at time of print.

48



07920 725 146 kings.meadow@allison-homes.com

ALLISON-HOMES.CO.UK