

Village map.

The properties
The village
The community

Austin Heath
Inspired in Warwick

Properties

Each of our homes at Austin Heath benefits from a combination of thoughtful design and proud craftsmanship, creating homes for you to fill with love, laughter and memories.

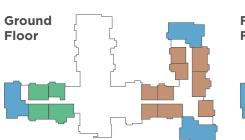
Apartment types

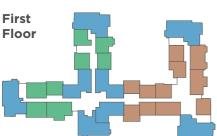
- The Blake The Newton
- The Shakespeare
- The Nelson
- The Byron The Churchill
- The Bronte The Christie The Darwin The Brierley
 - Village Centre Apartment
 - Assisted Living Apartment

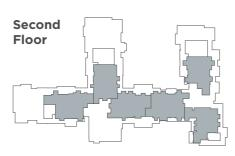


The Grange Village Centre Apartments

Our 57 eagerly awaited Village Centre Apartments, Panorama Apartments, Penthouse Apartments and Assisted Living Apartments are set within the vibrant state-of-the-art Village Centre, close to all amenities and facilities.







Panorama

Penthouse

Apartment types

The Blake



There are 24 Blake apartments, ranging from 535 ft² (50 m²) to 641 ft² (60 m²).

The Bronte



There are 6 Bronte apartments, ranging from 1,206 ft² (112 m²) to 1,310 ft² (122 m²).

The Christie



There are 2 Christie apartments, one 821 ft² (76 m²) the other 831 ft² (77 m²).

Panorama



There are 11 Panorama apartments, ranging from 1,073 ft² (100 m²) to 1,634 ft² (152 m²).

The Newton



There are 10 Newton apartments, ranging from 821 ft² (76 m²) to 893 ft² (83 m²).

The Darwin



There are 19 Darwin apartments, ranging from 955ft² (89 m²) to 1,315 ft² (122 m²).

The Brierley



There are 2 Brierley apartments, one 1.036 ft² (96 m²) the other 1,077 ft² (100 m²).

Penthouse



There are 6 Penthouse

The Shakespeare



There are 10 Shakespeare apartments, ranging from 952 ft² (88 m²) to 1,082 ft² (101 m²).

The Byron



There are 8 The Byron apartments, ranging from 1,286 ft² (119 m²) to 1,329 ft² (123 m²).

Village Centre



There are 20 Village Centre apartments. ranging from 471 ft² (44 m²) to 897 ft² (83 m²).

The Nelson



There are 25 Nelson apartments, ranging from 1,086 ft² (101 m²) to 1,155 ft² (107 m²).

The Churchill



There are 12 Churchill apartments, ranging from 1,307 ft² (121 m²) to 1,367 ft² (127 m²).

Assisted Living



There are 12 Assisted Living apartments. ranging from 485 ft² (45 m²) to 944 ft² (88 m²).



apartments, ranging from 2,007ft2 (186 m2) to 2,443 ft2 (227 m²).

Ask a village adviser for more detailed cottage and apartment plans.

All layouts/dimensions are for illustrative purposes only. Maximum distances shown.





www.austinheath.co.uk

T: 01926 334 201

E: sales.austinheath@inspiredvillages.co.uk

1 The Grange, Gallagher Square, Warwick, CV34 6AF

Follow us on f 💆 🗿 🕒 in











Warwick Gates LLP Registered address: One Coleman Street, London EC2R 5AA Registered in England and Wales: Company number OC394604







