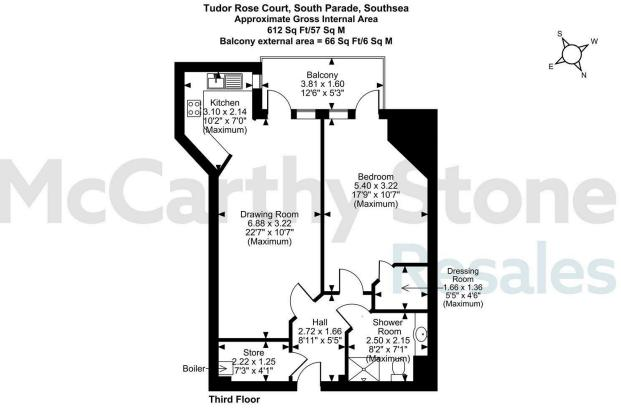
McCarthy Stone Resales

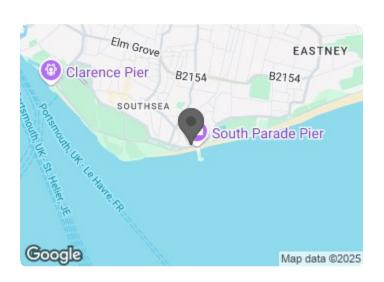


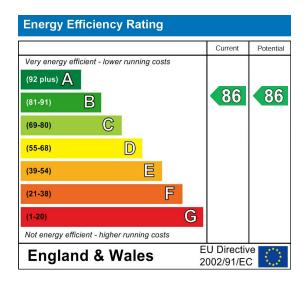
FOR ILLUSTRATIVE PURPOSES ONLY - NOT TO SCALE

The position & size of doors, windows, appliances and other features are approximate only.

© ehouse. Unauthorised reproduction prohibited. Drawing ref. dig/8631889/JPN

Council Tax Band: C





This floor plan is not drawn to scale and is for illustrative purposes only. Any measurements, floor areas (including any total floor area), openings and orientation are approximate and for guidance only. McCarthy Stone Resales do not take liability for any error, omission or misstatement. All parties must rely on their own inspections. It should not be assumed that any furniture or fittings contained in the photographs are included in any sale. All details referring to time and distances to localities are approximate. Details regarding any common charges and other applicable fees are provided by the seller and should not be relied on without verification and further checks made through a solicitor/conveyancer. Please contact the Property Consultant for further information that Appliances (including central heating) have not been tested, therefore it cannot be assumed that they are in good working order. All interested parties are advised to check availability and make an appointment before travelling to view the property to avoid disappointment or wasted time or travel expenses. The details contained within this brochure are for information purposes only and do not form part of any agreement. All purchases will be subject to contract terms. © All artwork (photos and floorplans) and written content are the sole property and copyright of McCarthy & Stone Resales Limited and are legally protected by UK & International copyright laws. Under no circumstance may you download, reproduce, publish or distribute any content for commercial purposes, without prior written permission from McCarthy Stone Resales. Unauthorised duplication or usage for commercial purposes is prohibited by the Copyright law and will be prosecuted.





McCarthy Stone Resales

35 Tudor Rose Court

South Parade, Southsea, PO4 0DE







Asking price £285,000 Leasehold

An opportunity to purchase a select southern facing apartment in Tudor Rose Court with breathtaking sea views from both the living room and the bedroom with panoramic balcony views.

SIMPLY STUNNING one bedroom 3rd floor apartment in an exclusive development for those aged 70 and over. This arguably has to be one of THE BEST OUTLOOKS from an apartment anywhere along this wonderful coastline. BENEFITTING from a SOUTH FACING BALCONY with VIEWS OF SOUTHSEA BEACH, THE SOLENT AND THE ISLE OF WIGHT.

Call us on 0345 556 4104 to find out more.

resales@mccarthyandstone.co.uk | mccarthyandstoneresales.co.uk

Tudor Rose Court, South Parade, Southsea, Hampshire, PO4 0SS

STUNNING - SIMPLY STUNNING! No other words needed to describe the outstanding coastal panarama that is to be enjoyed from this lovely apartment.

Opening the door from the living room or bedroom leads onto a balcony where every change in the seasons and elements that this fabulous outlook provides can be savoured.

Tudor Rose Court is a modern Retirement Living PLUS development on Southsea seafront with easy access to the promenade, cafes, restaurants and shops. An ideal option for those seeking a retirement with a view in Southsea and the South East.

The development offers a collection of 66 modern one and two bedroom retirement apartments in close proximity to numerous local amenities with idyllic sea views from communal areas, exclusively for those aged 70 and over. Set in a prominent location, homeowners will enjoy easy access to surrounding areas such as Portsmouth, Hayling Island, Gosport, Horndean and Emsworth.

Retirement Living PLUS gives you much more than a new apartment. Homeowners can enjoy on-site facilities, including a bistro serving hot and cold meals, a wellbeing suite, a homeowners' lounge and the beautifully landscaped gardens. If family members or friends wish to extend their stay they can book the beautifully appointed Guest Suite. Residents also benefit from a friendly and helpful management team, and a sociable environment where they can really get to know their neighbours.

Every apartment features a fully fitted and easily accessible kitchen, and a walk-in shower with slip-resistant tiling. Security and comfort is ensured for every homeowner, with intruder alarms, a camera entry system and an Estates Manager to ensure that every resident feels safe at all times within the complex. There is also wheelchair access and lifts to all floors for

those with limited mobility, and 24 hour staff on-site to offer assistance to residents should they ever require it. With a convenient location close to the town centre, our Southsea development is an obvious choice for your retirement.

Entrance Hall

With a solid entrance door with spy-hole, security intercom system that provides both a visual (via the home-owners TV) and verbal link to the main development entrance door. Emergency pull cord, walkin airing cupboard light and shelving.

Lounge with balcony and beachfront views

Feature fire surround and electric fire create a focal point to the center of the room. TV and BT points, fitted carpet and full-height curtains. A bright spacious lounge with a south facing balcony providing stunning south facing views over Southsea Beach, the Solent and the Isle of Wight.

Kitchen

There is an excellent range of wall and base units with contrasting worktops incorporating a stainless steel inset sink unit. Integrated appliances include; a four-ringed ceramic hob, built in microwave with a stainless-steel chimney extractor hood over, electric oven, concealed fridge and freezer. Tiled splash-back and ceiling spot light fittings. Ceramic tiled flooring.

Bedroom with balcony

With patio door to double width balcony providing stunning south facing views over Southsea Beach, the Solent and the Isle of Wight. Well-proportioned double bedroom. Walk-in wardrobe with hanging rail, shelving, emergency pull-cord, fitted carpets and full height curtains.





1 bed | £285,000

Wetroom

Modern white suite comprising of a Vitra comfort close-coupled WC, vanity wash-hand basin with cupboard unit below and worktop over with mirror, strip light and shaver point, walk-in level access shower with a thermostatically controlled shower on an adjustable slide. Fully tiled walls and ceramic flooring, electric heated towel rail, emergency pull cord and ceiling spot lights.

LEASEHOLD

999 Year lease from the 1st June 2017 Ground Rent: £435 per annum Ground Rent review date: June 2032

Service Charge

- Cleaning of communal windows
- Water rates for communal areas and apartments
- Electricity, heating, lighting and power to communal areas
- 24 hour emergency call system
- Upkeep of gardens and grounds
- Repairs and maintenance to the interior and exterior communal areas
- Contingency fund including internal and external redecoration of communal areas
- Buildings insurance
- One hour of domestic support per week is included in the service charge

Service charge: £8,648.46 per annum (for financial year ending 30/06/2025)

The Service charge does not cover external costs such as your Council Tax, electricity or TV. To find out more about service charges please contact your Property Consultant or Estates Manager.

Additional Information and Services

- Superfast Fibre Broadband available
- Mains water and electricity
- Electric room heating
- Mains drainage

Parking

No car parking space is included in the sale of the property.







