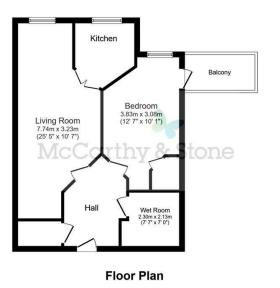
McCarthy Stone Resales

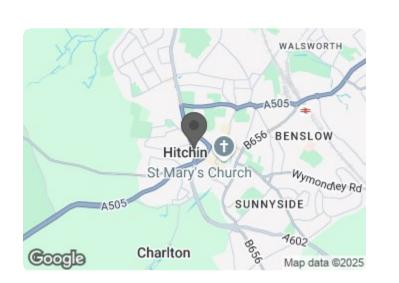
28 Park House

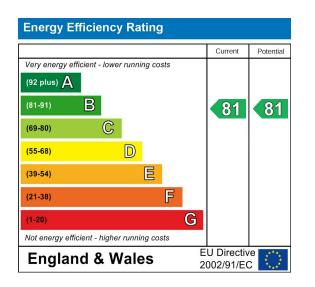
Old Park Road, Hitchin, SG5 2JR





Council Tax Band: B





This floor plan is not drawn to scale and is for illustrative purposes only. Any measurements, floor areas (including any total floor area), openings and orientation are approximate and for guidance only. McCarthy Stone Resales do not take liability for any error, omission or misstatement. All parties must rely on their own inspections. It should not be assumed that any furniture or fittings contained in the photographs are included in any sale. All details referring to time and distances to localities are approximate. Details regarding any common charges and other applicable fees are provided by the seller and should not be relied on without verification and further checks made through a solicitor/conveyancer. Please contact the Property Consultant for further information that Appliances (including central heating) have not been tested, therefore it cannot be assumed that they are in good working order. All interested parties are advised to check availability and make an appointment before travelling to view the property to avoid disappointment or wasted time or travel expenses. The details contained within this brochure are for information purposes only and do not form part of any agreement. All purchases will be subject to contract terms. © All artwork (photos and floorplans) and written content are the sole property and copyright of McCarthy & Stone Resales Limited and are legally protected by UK & International copyright laws. Under no circumstance may you download, reproduce, publish or distribute any content for commercial purposes, without prior written permission from McCarthy Stone Resales. Unauthorised duplication or usage for commercial purposes is prohibited by the Copyright law and will be prosecuted.









Asking price £295,000 Leasehold

ENJOY LUNCH ON US WHEN YOU TAKE A TOUR OF PARK HOUSE - BOOK NOW! A beautifully presented one bedroom retirement apartment on the first floor. ONE HOUR OS DOMESTIC ASSITANCE INCLUDED PER WEEK. Homeowners can enjoy a great array of activities from Film nights, Bingo, Games nights, Tea & Cake.



resales@mccarthyandstone.co.uk | mccarthyandstoneresales.co.uk

McCarthy & Stone Resales Limited, Trading as McCarthy Stone Resales • T: 0345 556 4104 • W: mccarthyandstoneresales.co.uk Registered Office: 100 Holdenhurst Road, Bournemouth, Dorset, BH8 8AQ. Registered in England and Wales No. 10716544



Park House, Old Park Road, Hitchin

1 bed | £295,000

Park House

Park House in Hitchin has been specifically designed for the over 70's and is fully equipped to support those looking for a little more support. Park House is one of McCarthy & Stones Retirement Living PLUS range and is facilitated to provide its homeowners with extra care. An Estate Manager is on hand to manage the day to day running of the development and attend to any gueries you may have.

Within the service charge homeowners are allocated 1 hour of domestic assistance per week, however, additional hours can be arranged by prior appointment. There are a range of personal care packages to suit your requirements - provided by the Your Life Care & Management team. In addition to the 1 hour of domestic assistance included in your service charge, there are an assortment of bespoke packages on offer to suit the individual needs of each homeowner. These comprise; Domestic support, Ironing & Laundry, Shopping, Personal care, Medication, Companionship (please speak to the Property Consultant for further details and a break down of charges). The development has a great community of Homeowners with a Homeowners association who support each homeowner, annual events and day trips. For your reassurance the development has 24-Hour on-site staffing, secure camera entry systems and 24-Hour emergency call system provided by a personal pendant with static call points in bathrooms and main bedroom.

Homeowners can enjoy a great array of activities from Film nights, Bingo, Games nights, Knit & Natter, Happy Hour, and Themed days which follow a yearly calendar of events. The development has a homeowners lounge, fitted with audio visual equipment and WiFi. This is a superb venue for socialising with friends and family. If your guests have travelled from afar, they can extend their stay by booking into the development Guest Suite (usually for a fee of £25 per night - subject to availability). For added convenience there is an onsite table service restaurant with freshly cooked meals provided everyday. It is a condition of purchase that residents must meet the age requirement of 70 years of age or over.

Local Area

Park House is conveniently located in the heart of Hitchin town centre, boasting an abundance of shops and super markets.



Waitrose is opposite the development and Sainsbury's, Iceland and Asda can also be found close by. The town of Hitchin is well placed for those who enjoy a trip into the capital as the railway station operates regular services direct to London Kings Cross. For those seeking adventures abroad, Luton Airport is just under 10 miles away by car.

Entrance Hall

Door leading to a walk in storage cupboard. Wall mounted thermostat control for the underfloor heating. Emergency call module. Doors leading to Shower Room, Bedroom, and Living Room.

Living Room

This immaculate living room benefits from having a large double glazed window. TV point with sky+ connectivity. Telephone point. A range of power points. Underfloor heating. Part-glazed double doors leading to kitchen.

Kitchen

A double glazed window sits above a stainless steel sink and drainer with mixer tap. Fully integrated appliances include fridge and freezer. Built in electric oven. Electric hob with tiled splashback and chrome extractor hood above. Down lighters beneath wall mounted cupboards. Tiled floor and under-floor heating.

Bedroom

Spacious bedroom benefitting from a patio door leading onto a private balcony. TV and telephone point. A range of power sockets. Walk in wardrobe with shelves and hanging rails. Central ceiling light fitting. Underfloor heating. Emergency pullcord.

Wet Room

Fully tiled modern fitted suite comprising; vanity unit with wash hand basin and mirror above; WC; Shower with grab rails. Wall mounted towel rail. Emergency pull-cord. Underfloor heating.

Service Charge

- 1 hour domestic assistance
- Cleaning of communal windows
- Water rates for communal areas and apartments
- ${\scriptstyle \bullet}$ Electricity, heating, lighting and power to communal areas
- 24 hour emergency call system



- Upkeep of gardens and grounds
- Repairs and maintenance to the interior and exterior communal areas
- Contingency fund including internal and external
- redecoration of communal areas
- Buildings insurance

The Service charge does not cover external costs such as your Council Tax, electricity or TV, but does include the cost of your Estate Manager, your water rates, our 24 hour emergency call system, the heating and maintenance of all communal areas, exterior property maintenance and gardening. To find out more about the service charges please contact your Property Consultant or Estate Manager.

Service charge: £9,894.37 per annum (up to financial year end 30/09/2025).

Lease Information

125 years from 1st January 2015

Ground Rent

Ground rent: £435 per annum Ground rent review date: January 2030

Car Parking

Parking is by allocated space subject to availability. The fee is usually £250 per annum, but may vary by development. Permits are available on a first come, first served basis. Please check with the Estate Manager on site for availability.

Additional Information & Services

- Ultrafast Full Fibre Broadband available
- Mains water and electricity
- Electric room heating
- Mains drainage







