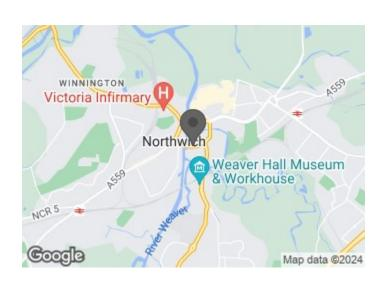
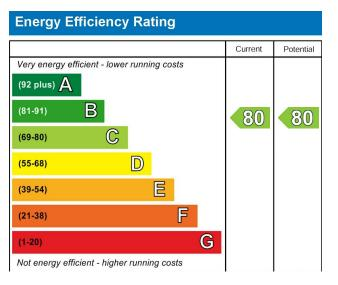


FOR ILLUSTRATIVE PURPOSES ONLY - NOT TO SCALE The position & size of doors, windows, appliances and other features are approximate only. © ehouse. Unauthorised reproduction prohibited. Drawing ref. dig/8549357/GSM

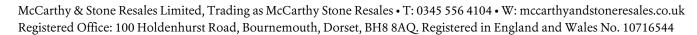
COUNCIL TAX BAND: B





McCARTHY STONE RESALES

This floor plan is not drawn to scale and is for illustrative purposes only. Any measurements, floor areas (including any total floor area), openings and orientation are approximate and for guidance only. McCarthy Stone Resales do not take liability for any error, omission or misstatement. All parties must rely on their own inspections. It should not be assumed that any furniture or fittings contained in the photographs are included in any sale. All details referring to time and distances to localities are approximate. Details regarding any common charges and other applicable fees are provided by the seller and should not be relied on without verification and further checks made through a solicitor/conveyancer. Please contact the Property Consultant for further information that Appliances (including central heating) have not been tested, therefore it cannot be assumed that they are in good working order. All interested parties are advised to check availability and make an appointment before travelling to view the property to avoid disappointment or wasted time or travel expenses. The details contained within this brochure are for information purposes only and do not form part of any agreement. All purchases will be subject to contract terms. © All artwork (photos and floorplans) and written content are the sole property and copyright of McCarthy & Stone Resales Limited and are legally protected by UK & International copyright laws. Under no circumstance may you download, reproduce, publish or distribute any content for commercial purposes, without prior written permission from McCarthy Stone Resales. Unauthorised duplication or usage for commercial purposes is prohibited by the Copyright law and will be prosecuted.





11 MARBURY COURT

CHESTER WAY, NORTHWICH, CW9 5FQ





A one bedroom FIRST FLOOR corner apartment with WALK OUT BALCONY aspect to the RIVER WEAVER. Situated within a DESIRABLE McCARTHY STONE Retirement Living Plus development CLOSE TO NORTHWICH TOWN CENTRE amenities, shops and facilities.

PRICE REDUCTION ASKING PRICE £185,000 LEASEHOLD

For further details, please call **0345 556 4104** resales@mccarthyandstone.co.uk | mccarthyandstoneresales.co.uk







MARBURY COURT, CHESTER WAY,

1 BEDROOMS £185,000

Marbury Court was built by McCarthy & Stone purpose built for retirement living plus formally assisted living. The development consists of 57 one and two-bedroom retirement apartments for the over 70s with design features to make day-to-day living easier.

As well as the privacy of your own apartment, there's the opportunity to lead a full and active social life. You can call into the homeowners' lounge whenever you feel like company, and it's a lovely place to meet up with friends or join in the many activities organised by homeowners and the Estate Management team. The lounge is also the perfect space to invite friends and family over for a special celebration.

Open every day, our table service restaurant serves tasty and nutritious lunches for our homeowners and their friends and family, at a very reasonable price. All the food is freshly prepared and we can cater for special dietary requirements. For a special occasion or celebration, you're also welcome to book our function room and there is a computer available to use here. Marbury Court also benefits from river views from the roof terrace and a guest suite for visitors who wish to stay (additional charges apply). For peace of mind, there is an Estate Manager on site and 24-hour emergency call system provided via a personal pendant alarm and with call points in all rooms.

LOCAL AREA

Marbury Court is situated in Northwich lying in the heart of the Cheshire Plain, at the confluence of the River Weaver and River Dane. It is only 18 miles from the beautiful City of Chester and within easy reach of both Liverpool and Manchester. Northwich is on the main railway line between Chester and Manchester and is only a short distance from the M56 and the M6.

ENTRANCE HALL

Front door with spy hole leads to the large entrance hall



- the 24-hour Tunstall emergency response pull cord system is situated in the hall. From the hallway there is a door to a walk-in storage cupboard/airing cupboard. Illuminated light switches, smoke detector, apartment security door entry system with intercom and emergency pull cord located in the hall. Doors lead to the lounge, bedroom and shower room.

THE APARTMENT

A one bedroom apartment with a walk out balcony offering views along the river. Beautifully presented.

LOUNGE

Spacious lounge benefiting from a walk out balcony offering beautiful river views. Ample room for dining, and useful shelved storage room off the lounge. There is a feature electric fire with surround which acts as an attractive focal point. TV and telephone points, Sky/Sky+ connection point. Two ceiling lights. Fitted carpets, curtains, raised electric power sockets. Leading through to open plan kitchen.

KITCHEN

Fully tiled and fitted kitchen with a range of modern low and eye level units and drawers with a roll top work surface. Stainless steel sink with mono lever tap and drainer. Electric operated window via a switch on wall and blind to window. Eye level oven, ceramic hob, cooker hood and integral fridge freezer.

BEDROOM

Double bedroom with a walk-in wardrobe housing rails and shelving. Ceiling lights, TV and phone point. Fitted carpet.

SHOWER ROOM

Fully tiled and fitted with suite comprising of level access shower with safety glass enclosure and chrome grab rail. Low level WC, vanity unit with wash basin and



mirror above. Shaving point, chrome heated radiator and extractor fan.

SERVICE CHARGE (BREAKDOWN)

- Cleaning of communal windows
- Water rates for communal areas and apartments

• Electricity, heating, lighting and power to communal areas

- 24-hour emergency call system
- Upkeep of gardens and grounds
- Repairs and maintenance to the interior and exterior communal areas
- Contingency fund including internal and external
- redecoration of communal areas
- Buildings insurance

The service charge does not cover external costs such as your Council Tax, electricity or TV, but does include the cost of your Estate Manager, your water rates, the 24-hour emergency call system, the heating and maintenance of all communal areas, exterior property maintenance and gardening. Find out more about service charges please contact your Property Consultant or Estate Manager.

Service charge £9,750.00 per annum (for financial year end 30th Sept 2024)

CAR PARKING PERMIT SCHEME

Parking is by allocated space subject to availability. The fee is £250 per annum. Permits are available on a first come, first served basis. Please check with the Estate Manager on site for availability.

LEASEHOLD

125 years from 2015 Ground rent £435 per annum Ground rent review: Jan-30

ADDITIONAL INFORMATION & SERVICES

- Ultrafast Full Fibre Broadband available
- Mains water and electricity
- Electric room heating
- Mains drainage







