

CULTIVATING MODERN BUSINESS IN A RURAL OASIS OF INNOVATION AND SUSTAINABILITY.



## CONTENTS.

INTRODUCTION	03
THE DEVELOPMENT	4 - 7
OUR OFFICE UNITS	8 - 9
FLOOR PLANS	10 - 14
SUSTAINABILITY	15
LOCATION & CONNECTIVITY	16 - 17



#### CONTEMPORARY INNOVATION

# MEETS RURAL TRANQUILLITY.

Welcome to Boxted Park, a groundbreaking development comprising of 23 Class E business units that are meticulously designed with a contemporary agricultural fusion concept.

Nestled in a rural setting, this extraordinary space provides the latest facilities to foster a sustainable and ecologically sound work environment.

Our units are for sale/freehold with lease hold options available and range from 955 ft $^2$  - 1,992 ft $^2$  (options to convert to smaller units available which start at 433 ft $^2$ ).

Escape the city's congestion while enjoying convenient access to the city, The A12 to London and the M25, and the Mainline railway route to London Liverpool Street in less than an hour.



## SERENE SETTINGS FOR THRIVING BUSINESSES

At Boxted Park, you'll discover a harmonious union of modern architectural design with the tranquillity of its rural surroundings. Our development is thoughtfully designed to blend naturally with the picturesque backdrop. Amid this seamless integration, you can relish the embrace of carefully landscaped community grounds that offer a visually pleasing environment and a serene space for work, connection, and relaxation.

- Rural setting
- Landscaped community areas
- Secure cycle racks
- Site security & CCTV surveillance
- Secure gated entrance








- Super-fast broadband
- Perimeter trunking with power outlets
- Energy efficient
- Heating/Cooling AC units
- Double-glazed aluminium windows and doors
- Planning Use case 'E' consent

- Kitchenette with integrated fridge and space for dishwasher
- Accessible contemporary WC facilities on the ground floor
- ♦ Naturally well-lit interior space
- Understairs storage area for storage/comms/ EV/solar equipment
- LED lighting

- Full decorated walls
- 10 year warranty
- ♦ Three-phase power supply
- Pre-installed infrastructure for EV and Solar Panel
- Pre-installed infrastructure to allow additional second-floor WC
- Optional carpeting/laminate





BOXTED PARK IS THE CANVAS FOR YOUR UNIQUE BUSINESS JOURNEY, WHERE MODERN DESIGN MEETS

WHERE MODERN DESIGN MEETS
LIMITLESS POSSIBILITIES.

Our innovative concept allows easy conversion into two separate office spaces for maximised utility. This adaptability suits your evolving needs and can turn unused areas into additional income, potentially providing a cost-free office space.



### FLOOR PLANS.



Type: A - 955 ft<sup>2</sup> (89 m<sup>2</sup>)



♦ Ground Floor 14′ 10″ x 31′ 10″ (5m x10m)

♦ First Floor 14' 10" x 31' 10" (5m x10m)

Type: B - 1004 ft<sup>2</sup> (93 m<sup>2</sup>)






<sup>♦</sup> Ground Floor 14' 10" x 33' 7" (5m x10m)
♦ First Floor 14' 10" x 33' 7 " (5m x10m)

Type: C - 1232 ft<sup>2</sup> (118 m<sup>2</sup>)






♦ Ground Floor 19' 8" x 31' 10" (6m x10m)
♦ First Floor 19' 8" x 31' 10" (6m x10m)

#### Type: D - 1992 ft² (185 m²)





- ♦ Ground Floor 30′ 9″ x 33′ 3″ (9m x10m)
- ♦ First Floor 30′ 9″ x 33′ 3″ (9m x10m)




Planning permission approved for Class E Commercial, Business and Service uses which include:

- ♦ General Office Use
- Financial Services
- ♦ Retail
- ♦ Medical Health Services
- Creche, Nursery or Day Centre
- ♦ Recreational or Leisure
- Research and Development
- ♦ Possible Light Industrial Use

### EFFICIENCY ALIGNED WITH ENVIRONMENTAL RESPONSIBILITY

We're proud to provide pre-installed infrastructure for EV charging points as a standard feature, promoting an eco-friendly commute culture within





The units have been carefully constructed with a deep commitment to eco-friendliness, utilising sustainable materials whenever possible. At Boxted Park, we have taken proactive steps to integrate eco-conscious options directly into the very fabric of our units. Each space comes equipped with pre-installed infrastructure for solar panel heating and individual EV car charging points.

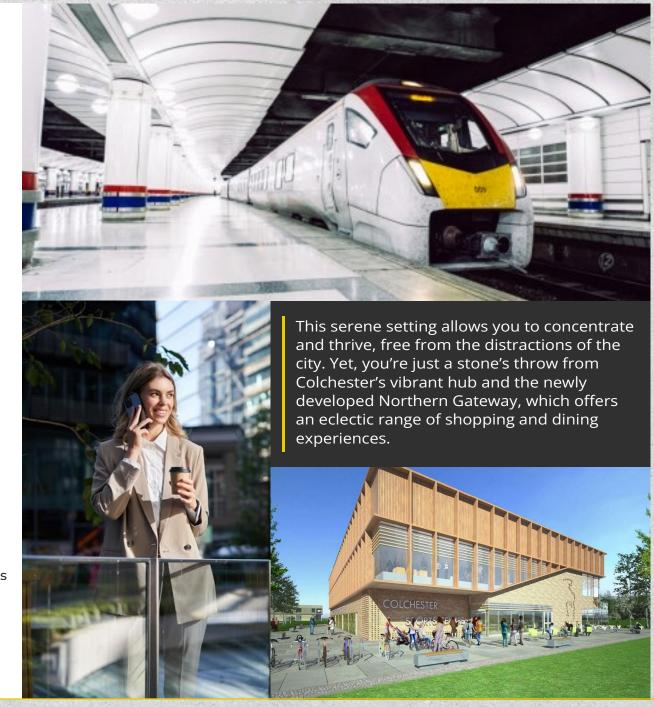
Sustainability isn't just a buzzword; It's a core value that defines Boxted Park.

#### WHERE WE ARE

## LOCATION & CONNECTIVITY

Our strategic positioning offers easy access to the A12, connecting to London, Ipswich, and the M25. The city's main train station is conveniently located only ten minutes away, allowing access to London, Norwich, Southend and other major cities in under an hour.

- Colchester 4 miles | 15 minute Drive
- Northern Gateway 2.7 miles | 10 minute drive
- The A12 2.7 miles | 10 minute drive
- Sudbury 13 miles | 24 minute drive
- Colchester Train Station 3.4 miles | 10 minutes drive
- London Liverpool Street 45 Minutes by Train
- Installation of 2 new bus stops with regular bus routes









A prestigious development by local and experienced developers Baahn Developments.

www.baahn.co.uk

For further information please contact Joint Sole Sale Agents



01206 576 999

www.michaelsproperty.co.uk



01206 845545

www.fennwright.co.uk

Whilst these particulars have been compiled with care to provide a fair description we cannot guarantee their accuracy and they do not constitute an offer or contract. Baahn Developments reserve the right to alter any specifications and plans without prior notice.