

HALE OFFICE:

212 ASHLEY ROAD, HALE, CHESHIRE WA15 9SN TEL: 0161 941 6633 FAX: 0161 941 6622

mail: hale@watersons.net

SALE OFFICE:

91-93 SCHOOL ROAD, SALE, CHESHIRE M33 7XA TEL: 0161 973 6688 FAX: 0161 976 3355

.....

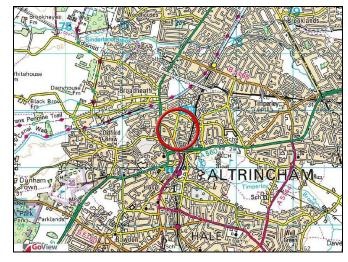
Email: sale@watersons.net

INDEPENDENT ESTATE AGENTS

VATERSONS



location



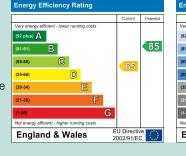


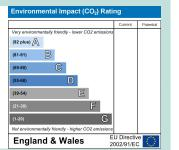


energy efficiency

In line with Government Legislation, we are now able to provide an

Energy Performance Certificate (EPC) rating (see table on the right)





AGENTS NOTES Please note that we have not tested any apparatus, equipment, fixtures, fittings or services and so cannot verify the they are in working order or fit for their purpose. Furthermore solicitors should confirm moveable items described in the sales particulars are in fact included in the sale since circumstances do change during marketing or negotiations. A final inspection is recommended prior to the exchange of contracts. Although we try to ensure accuracy measurements used in this trochure may be approximate. Therefore if intending purchasers need accurate measurements in order to have carpets fitted or ensure that existing furniture will fit they should take the measurements will need to resource that existing furniture will fit they should take the measurements the measurements that the properties of the propertie

41 Hawarden Road

Altrincham, WA14 1NQ



AN IMPRESSIVE SEMI DETACHED FAMILY HOME, IDEALLY LOCATED FOR THE TOWN CENTRE AND FEATURING A STUNNING DINING KITCHEN EXTENSION. 1203sqft.

Hall. Lounge. 400sqft Live In Dining Kitchen. Utility. Three Bedrooms. Two Bath/Showers. Driveway. Gardens

£485,000





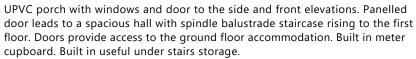
An updated and extended semi detached family home in an excellent location, within walking distance of Altrincham town centre, its facilities, the Metrolink and Altrincham Interchange and the popular Market Quarter.

The property enjoys a superb extension to the ground floor with the accommodation extending to some 1200 sqft with a Hall, Lounge, 400sqft Live In Dining Kitchen, Utility and Bathroom to the Ground Floor and Three Bedrooms and a Shower Room to the First Floor.

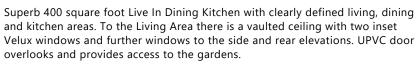


Externally, there is a driveway providing off road parking and to the rear there is a good size Garden.

Comprising:



Lounge with UPVC bay window to the front elevation. Cast iron stove to the chimney breast with slate hearth and wood surround. Coved ceiling.





The Dining Kitchen has ample space for a table and chairs. The Kitchen is fitted with an extensive range of base and eye level units with worktops over, inset into which is a one and a half bowl stainless steel sink and drainer unit with mixer tap over and tiled splashback. Integrated appliances include a stainless steel double oven, induction hob and contemporary extractor fan over. Space and plumbing for a dishwasher and fridge freezer. Concealed lighting to the eye level units. UPVC window to the rear elevation enjoying views over the



Utility Room with a range of base level units with worktop over, inset into which is a stainless steel sink and drainer unit with mixer tap over and tiled splashback. There is space and plumbing for a washing machine and dryer. UPVC window to the side elevation. Wall mounted gas central heating boiler.

Ground Floor Bathroom fitted with a contemporary white suite with chrome fittings, comprising a bath with shower attachment over, wash hand basin and WC. Extensive tiling to the walls. UPVC window to the front elevation. Chrome

To the First Floor Landing there is access to Three Bedrooms and a Family Shower Room. UPVC window to the side elevation. Loft access point, the loft is

Bedroom One with a UPVC window to the front elevation. There are built in wardrobes with sliding doors along one wall.





Bedroom Two with UPVC window to the rear elevation. Built in cupboard to one side of the chimney breast recess. Bedroom Three is an excellent size third bedroom with UPVC window to the rear elevation.

The Shower Room is fitted with a contemporary white suite with chrome fittings, comprising a large enclosed shower cubicle with thermostatic shower, wash hand basin with built in storage and WC. UPVC window to the front elevation. Chrome finish heated towel rail. Chrome finish LED lighting. Extractor fan. Part tiled walls. Built in airing cupboard.



Externally the property is approached via a paved driveway offering ample off road parking. There is a low maintenance paved garden with a well stocked border with a variety of plants, shrubs and trees. The garden is enclosed within brick walling and timber fencing.

To the rear there is a patio area adjacent to the back of the property, accessed via the live in kitchen. Beyond this the garden is mainly laid to lawn with well stocked borders with a variety of plants, shrubs and trees and is enclosed within timber fencing. Timber shed.

A well located, extended family home offered to sale with No Chain!

- Leasehold 998 years from 29 September 1925
- Council Tax Band B





