


A highly desirable extended 5 bedroom, 3 reception room Detached family home with 3 garden rooms/offices. Located in one of the most sought after roads in Sutton with schools including the well performing Harris Academy, Seaton House, Barrow Hedges and several well respected Grammar Schools. Direct links to several central London locations can be taken from Sutton Mainline station which is within reasonable walking distance.







\*3 Reception Rooms, Stunning 30' Kitchen/Dining Room & 14' Utility room \*5 Bedrooms & Family Bathroom & En-suite Shower Room \*Large well maintained rear garden with 3 Home offices/Workshops \*Double integral garage & Large Driveway for off road parking

### Storm porch

Front door leading to:

#### **Entrance Hall**

Doors leading to:

Living Room - 14' 9" x 13' 11" (4.49m x 4.24m) Front aspect, bay window, feature fireplace

Family Room - 14' 9" x 7' 7" (4.49m x 2.31m) Front aspect

**Ground floor WC** 

**Kitchen/Dining Room - 30' 2" x 19' 0" (9.19m x 5.79m)**Rear aspect, Storage cupboards, leading through to snug and utility room, bi fold doors out to rear garden

Snug - 12' 2" x 12' 0" (3.71m x 3.65m) Leading from Kitchen/Dining Room

**Utility Room - 14' 9" x 10' 10" (4.49m x 3.30m)**Rear aspect, door out to rear garden. Access from Kitchen/Dining room, internal door into double garage

# Stairs to first floor landing

Storage cupboards. Doors to:

Bedroom 1 - 15' 3" x 13' 9" (4.64m x 4.19m)

Front aspect, bay window, built in wardrobe cupboard

Bedroom 2 - 15' 1" x 8' 2" (4.59m x 2.49m)

Front aspect, bay window

Bedroom 3 - 12' 2" x 12' 2" (3.71m x 3.71m)

Rear aspect, fitted wardrobe cupboards

Bedroom 4 - 12' 0" x 10' 0" (3.65m x 3.05m)

Rear aspect, fitted wardrobe cupboard, door to En-suite shower room

En-Suite shower room - 8' 2" x 6' 5" (2.49m x 1.95m)

Rear aspect leading from bedroom 4

Bedroom 5 - 8' 10" x 8' 0" (2.69m x 2.44m)

Front aspect

Family Bathroom - 9' 4" x 8' 8" (2.84m x 2.64m)

Rear aspect

**Outside** 

Large Rear Garden

With 3 Home Office/Workshops

3 Home Office/Workshops

Integral Double Garage - 21' 4" x 16' 5" (6.50m x 5.00m)

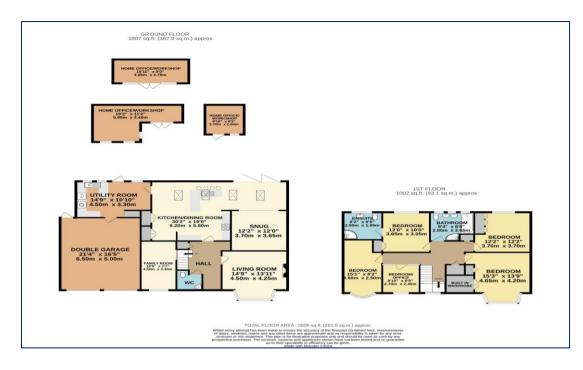
Front access & rear access into garden and internal access from utility room

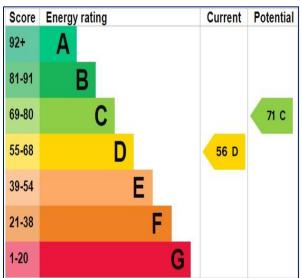
**Large Driveway for Off Street Parking to front** 













# Council Tax - G Local Authority: London Borough of Sutton Tenure - Freehold



95 Banstead Road Carshalton Surrey SM5 3NP



020 8642 5468



admin@cromwellscarshalton.com



www.cromwellsestateagents.uk

#### Disclaimer

These particulars are not an offer or contract, nor part of one. You should not rely on statements made by Cromwells in the particulars or by word of mouth or in writing ("information") as being factually accurate about the property, its condition or value. Neither Cromwells nor any joint agent has authority to make representations about the property, and accordingly any information given is entirely without responsibility on the part of the agents, seller(s) or lessor(s). Photographs show only certain parts of the property as they appeared at the time they were taken. Areas, measurements and distances are given as an approximate only. Any reference to alterations to or use of, any part of the property does not mean that any necessary planning, building regulations or other consents have been obtained