

THE MEADOWS

MODERN MOORLAND LIVING, MINUTES FROM THE CITY

The Meadows is nestled in the heart of Dartmoor National Park undoubtedly one of the UK's most beautiful areas.

Breath-taking landscapes, farreaching views and wonderful wildlife all add to the appeal of this magical location.

Situated on the edge of Dartmoor, the small and quaint village of Crapstone is a lovely and peaceful place to live, surrounded by friendly people and stunning countryside.

Its unique rural setting truly offers a true escape from the hustle and bustle of everyday life. Yet, with nature right on your doorstep, the thriving city of Plymouth is less than 30 minutes away.





A COLLECTION OF SUPERB NEW HOMES

The Meadows is an exclusive collection of modern and contemporary family homes situated in the wonderful Devon countryside.

Created by the award-winning team at Quoinstone, each property has been lovingly and carefully considered to fit in with this superb rural setting.



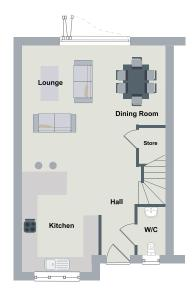
KITCHEN LOUNGE DINER	5.65 M X 8.9M, 18'6" X 29'2"
(L-SHAPED ROOM)	
MASTER BEDROOM	3.3M X 3.6M, 10'10" X 11'10" (MAX)
ENSUITE	3.3M X 1.2M, 10'10" X 3'11"
BEDROOM 2	3M X 3.85M, 9'10" X 12'8"
BEDROOM 3	2.5M X 3.1M, 8'2" X 10'2"
BATHROOM	2.2M X 1.9M, 7'3" X 6'3"
SINGLE GARAGE (16,21)	2.8M X 5.8M, 9'2" X 19'
SINGLE GARAGE (17,18,19,20)	2.9M X 5.8M, 9'6" X 19'

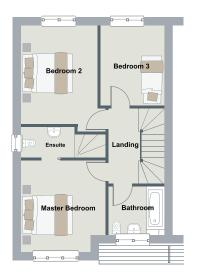
FLOOR PLANS

3-BEDROOM SEMI-DETACHED

These semi-detached three bedroomed homes offer contemporary design and spacious living spaces throughout.

The accommodation consists of an open plan lounge/dining room/kitchen with breakfast bar and bifold doors which open this impressive room directly on to the garden. Upstairs consists of three bedrooms, the master ensuite, and a family bathroom.







LOUNGE/KITCHEN/DINER
MASTER BEDROOM
ENSUITE
BEDROOM 2
BEDROOM 3
BATHROOM
DOUBLE GARAGE (10 &13)
DOUBLE GARAGE (15)

4.23M X 13M, 13'11" X 42'8"
3.7M X 3.9M, 12'2" X 12'10"
1.8M X 3.8M, 5'11" X 12'6" (MAX)
3.7M X 3.2M, 12'2" X 10'6"
3.7M X 2.4M, 12'2" X 7'10"
2.2M X 2M, 7'3" X 6'7"
6M X 5.4M, 19'8" X 17'9"
6M X 5.8M, 19'8" X 19'

3-BEDROOM BUNGALOWS

Located on a generous-sized plot, these wonderful three-bedroom bungalows provide easy access, especially for a potential purchaser with mobility issues.

A long and welcoming hallway leads through to a superb openplan lounge / dining room / kitchen. There is also a master en-suite and a family bathroom. FLOOR PLAN





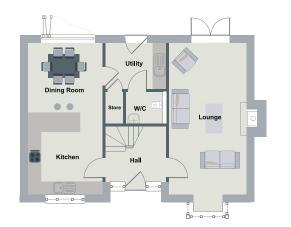
LOUNGE	3.4M X 6.9M, 10'2" X 22'7" (PLUS BAY)
KITCHEN DINER	3.4M X 6.9M, 10'2" X 22'7"
UTILITY	2.7M X 2.1M, 8'10" X 6'10"
WC	1.85M X 1.4M, 6'1" X 4'7"
MASTER BEDROOM	3.4M X 3.3M, 10'2" X 10'9"
ENSUITE	2.25M X 1.4M, 7'5" X 4'7"
BEDROOM 2	3.4M X 3.65M, 10'2" X 12'
BEDROOM 3	3.9M X 3.1M, 12'10" X 10'2" (MAX)
BEDROOM 4	3.4M X 1.95M, 10'2" X 6'5"
BATHROOM	2.25M X 1.95M, 7'5" X 6'5"
DOUBLE GARAGE	6M X 5.8M, 19'8" X 19'

4-BEDROOM DETACHED HOUSES

Contemporary and modern, these beautifully presented detached homes are simply perfect for a growing family.

A grand hallway leads to three large reception rooms, a wc and a handy utility room. Upstairs are four bedrooms - the master en-suite - and a bathroom.

FLOOR PLANS







LOUNGE	3.9M X 6.4M, 12'10" X 20' (PLUS BAY)
KITCHEN	4M X 3.9M, 13'1" X 12'6"
DINER	3M X 4.7M, 9'10" X 15'5"
STUDY/BEDROOM 5	3M X 2.15M, 9'10" X 7'1"
UTILITY	2.75M X 1.9M, 9' X 6'3"
MASTER BEDROOM	3.95M X 2.85M, 13' X 9'4" (MAX)
ENSUITE	2.7M X 1.35M, 8'9" X 4'4"
BEDROOM 2	2.85M X 3.2M, 9'4" X 10'6"
BATHROOM	3.25M X 1.9M, 10'8" X 6'3"
BEDROOM 3	3.9M X 3.3M, 12'10" X 10'10"
BEDROOM 4	3.9M X 2M, 12'10" X 6'7" (MAX)
DOUBLE GARAGE	5.85M X 5.6M, 19'2" X 18'4"
STUDIO	5.85M X 5.15M, 19'2" X 16'11"
SHOWER ROOM	3.2M X 1.3M, 10'6" X 4'3"

4 to 5-BEDROOM DETACHED HOUSES

You won't be short of space with this fabulous fivebedroom property which even has an additional study perfect for those working from home.

The heart of the home is a stunning kitchen / dining room that features modern high-spec appliances - not to mention the spectacular gallery landing.

FLOOR PLANS











HOMES THAT MOOR THAN MATCH YOUR EXPECTATIONS

Dartmoor National Park is extremely highly sought-after by people looking for a new home.

Its unique location, with the thriving city of Plymouth just down the road and the bustling market town of Tavistock only 15 minutes in the other direction, make it hugely popular with commuters.

It's just one of the reasons why properties here don't come available very often.

Each property at The Meadows is built to the highest specification, with wonderful open-plan layouts and modern and contemporary features.

Created by the award-winning team at Quoinstone, these homes have been lovingly and carefully considered to fit in with this superb rural setting.

SPECIFICATION

General internal features:

- Oak doors supplied by Howdens
- Denleigh chrome door furniture
- White finish UPVC casement windows
- Central heating system

Internal paint finishes:

- Walls White Dulux matt emulsion
- Woodwork White Dulux satin

Kitchens:

- Contemporary, handleless design
- Glass splashbacks
- Taps TBC
- Unit colour client's choice
- Worktop and upstand colour and material – client's choice

Bathrooms, ensuites and WCs:

- Villeroy and Boch sanitary ware
- Villeroy and Boch wall tiles
- Feature wall tile client's choice
- Vado taps and shower controls
- Heated towel rails

Media, TV and phone:

- Fibre to the premises (FTTP) broadband and phone
- Lounge media plate: 2nr double sockets, TV aerial, BT Data point

- Kitchen BT Data point to plots 9-15 only
- Bedrooms TV aerial point
- Master bedroom only has additional BT Data point
- Aerial provision in roof space

General external features:

- IG Doors GRP composite front door in Golden Oak colour
- White frames
- Chrome ironmongery including letterbox
- Anthracite Grey UPVC casement windows
- Slate roofs
- Timber close boarded boundary fences
- Outside water tap

External wall finishes:

• White Dulux Weathershield

Garages:

- Garador or similar up and over style door in Golden Oak colour
- Lighting and power

Flooring:

Buyers can select flooring preferred flooring finishes on reservation. Please ask our sales staff for more information on plot specific options.

Warranty:

Premier ten-year build warranty

Please note, this is a summary of the generic specification offered throughout the development. For more detailed information on the specification of different house types and individual plots, please contact a member of our sales staff.







DIRECTIONS

The village of Crapstone is a 20-25-minute drive from Plymouth city centre, or a 15-minute drive from Derriford Hospital in north Plymouth.

Drive north towards Tavistock on the main road out of Plymouth, the A386.

Head towards Yelverton, turning left after Yelverton Golf Club, signposted Crapstone. This is approx six miles from the Derriford Hospital roundabout.

Follow the road into the village of Crapstone, until you reach a crossroads. Take left turning and The Meadows is on your left.







Floor plans

Whilst every attempt has been made to ensure the accuracy of the floor plans contained here, measurements of doors, windows, rooms and any other items are approximate, therefore no responsibility is taken for any error, omission or misstatement.

These plans are for illustrative purposes only and should be used as such by any prospective purchaser. The services, systems and appliances shown have not been tested and no guarantee as to their operability or efficiency can be given.







01752 278499

newhomes@langtownandcountry.com www.langtownandcountry.com