

ISTINCTIVE COUNTRY LIVING

N EXCLUSIVE DEVELOPMENT OF 9 INDIVIDUALLY DESIGNED HOMES AND 8 BEAUTIFULLY REFURBISHED COTTAGES























COUNTRY LIFE AT ITS BEST

Farnley Tyas has historically proven to be the location for Huddersfield's most sought after homes

Yew Tree Farm offers a different way of life. The surrounding fields, with ancient woodlands that date back to the reign of Henry VIII, offer a sense of seclusion that transports you back to a bygone age. The village itself dates back to the 11th century, and a true community spirit still thrives today.

The area's heritage is reflected in the use of traditional building materials. Stone slate roofing and Yorkshire stone walls ensure that Yew Tree Farm homes are in keeping with the character of the village.













Hidden in the heart of Yorkshire's countryside, Farnley Tyas village has changed little over the past century.

Surrounded by strikingly dramatic scenery, the village offers a rare combination of country living within easy reach of major towns and cities.

It's a desirable lifestyle that can now be yours.

Yew Tree Farm is a select development of just nine country homes and eight cottages located on the fringe of the village, adjacent to St Lucius's Church.











SITE PLAN









5 3 Bedroom Semi-detached



6-8 2/3 Bedroom Terraces



9 4 Bedroom Detached



10 5 Bedroom Detached



11 4 Bedroom Detached



12 4 Bedroom Detached



13 3 Bedroom Detached



14 3 Bedroom Detached



15 3 Bedroom Detached



16 3 Bedroom Detached



17 4 Bedroom Detached

Computer generated images and site map are intended for illustrative purposes and should be treated as general guidance only

Nos.1 - 4 Yew Tree Farm



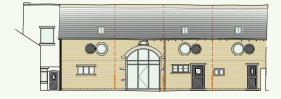
GROUND FLOOR	No.1	No.2	No.3	No.4
Entrance Hall Dining/Kitchen/Living tore VC	8'0" x 4'11" 27'6" x 14'5"*	8'0"x 4'11" 27'6"x 14'1"*	8'0"x 4'11" 27'6"x 13'11"*	8'0" x 4'11" 27'6" x 14'7"* 6'3" x 4'3" 6'0" x 4'3"



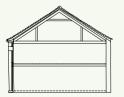
FIRST FLOOR

Landing Bedroom 1 Bedroom 2 Bathroom Dressing Room	3'4" x 7'0" 9'9" x 14'6" 10'0" x 15'2" 7'0" x 8'8"	3'4" x 7'0" 10'1" x 14'1" 9'9" x 14'1" 7'0" x 7'11"	3'4"x 7'0" 10'1"x 14'1" 9'9"x 14'1" 7'0"x 7'11"	3'4" x 7'0" 10'1" x 14'7" 9'9" x 14'4" 7'0" x 7'11" 7'7" x 10'3"
En Suite				4'7" x 10'3"
TOTAL SO FT.	820 sa ft	770 sa ft	770 sa ft	1063 sa ft

B. All measurements are approximate





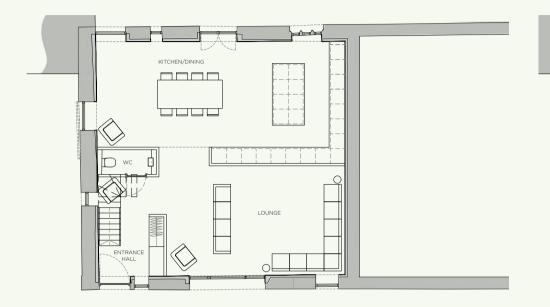


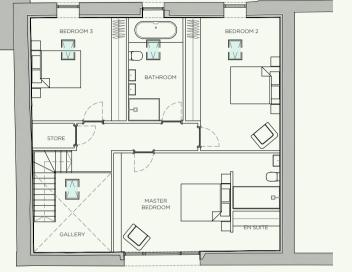






No.5 Yew Tree Farm





GROUND FLOOR

 Entrance Hall
 13'2"x 8'10"

 Dining/Kitchen
 16'2"x 33'0"

 Lounge
 14'x 6"x 23'8"

 Cloakroom/WC
 3'4"x 7'11"

NB. All measurements are approximate

FIRST FLOOR

 Gallery
 10'5"x 13'6"

 Master Bedroom
 13'1"x 15'6"

 En suite
 13'1"x 6'3"

 Bedroom 2
 17'0"x 12'6"*

 Bedroom 3
 13'8" x 12'9"

 Bathroom
 13'9"x 7'3"

 Store
 3'3"x 5'10"

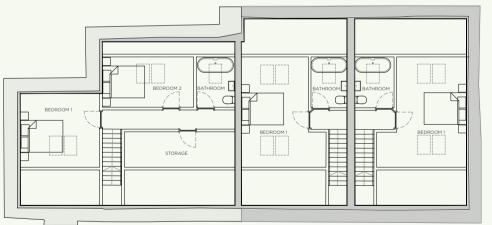
TOTAL SQ FT. 2,040 sq ft.



Nos.6 - 8 Yew Tree Farm



GROUND FLOOR	No.6	No.7	No.8
Entrance Hall	8'10" x 11'4"	9'4" x 5'10"	9'4"x 6'1"
Living/Kitchen	16'3" x 20'7" *	20'9" x 16'4"	21'0" x 17'1"
Dining Area	7'11" x 11'6"		
Study/Bedroom	8'10" x 11'6"	7'7" x 10'2"	7'7" x 10'9"
En suite	8'10" x 5'3"		
Utility	8'10" x 5'11"		

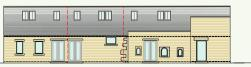


FIRST FLOOR

Landing	13'9" x 3'4"	3'4" x 7'0"	3'4" x 7'0"
Bedroom 1	11'5" x 12'3"	17'1"x 13'1"*	17'1"x 11'4"*
Bedroom 2	7'9" x 14'1"		
Bathroom	7'9" x 6'0"	7'10" x 5'7"	7'10" x 6'1"
Storage (approx)	17'1" x 5'6"		
TOTAL SQ FT.	1,237 sq ft	753 sq ft	792 sq ft

NB. All measurements are approximate









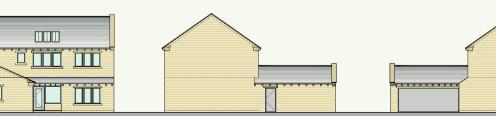




No.9 Yew Tree Farm





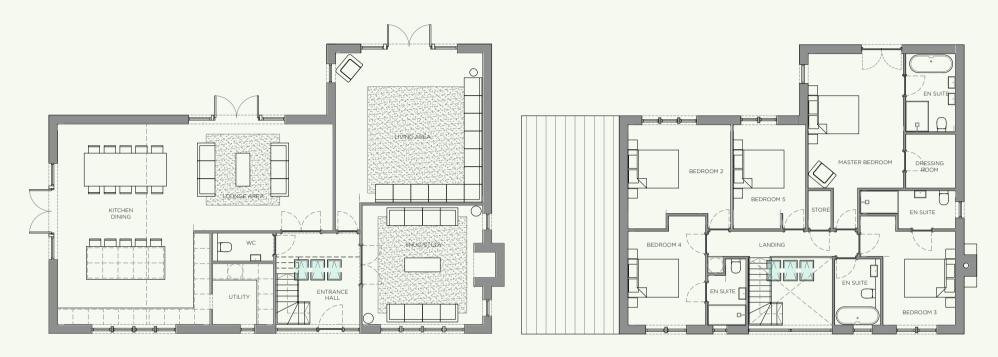








No.10 Yew Tree Farm



GROUND FLOOR

ntrance Hall	11'10" x 10'10"
itchen/Dining	25'11" x 19'8"
ounge Area	13'9" x 18'1"
iving Area	19'4" x 19'0" *
tudy/Snug	15'3" x 14'5"
tility	7'10" x 7'10"
loakroom/WC	3'7" x 7'10"

arage 21'0" x 20'0"

IB. All measurements are approximate

FIRST FLOOR

THOTTEOUR	
Landing	13'5" x 5'0"
Master Bedroom	17'5" x 12'4" *
En Suite	10'1" x 6'5"
Dressing Room	7'0" x 6'5"
Bedroom 2	13'6" x 13'4" *
Bedroom 3	14'1" x 12'4" *
En suite	12'4" x 4'11" *
Bedroom 4	14'1" x 10'0" *
EnSuite	8'7" x 4'11"
Bedroom 5	13'5" x 9'4"
Bathroom	8'6" x 5'11"
TOTAL SQ.FT.	2,863 sq ft.

* Max











No.11 Yew Tree Farm





GROUND FLOOR

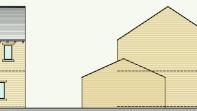
OILO OI ID I LO	010
Entrance Hall	12'10" x 8
Kitchen/Dining	17'8" x 2-
Living Area	11'8" x 1
Lounge	12'6" x 16
Study	10'4" x 1.
Cloakroom	5'5" x 3
WC	4'7" x 3
Garage	10'8" v 10

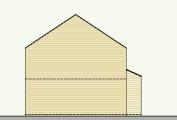
NB. All measurements are approximate * Max

FIRST FLOOR

III THOU	
Gallery	8'10" x 13'5"
Master Bedroom	13'0" x 16'11"
Dressing Room	11'2" x 8'8"
En Suite	11'2"x 7'11"
Bedroom 2	12'4" x 10'10"
EnSuite	6'11" x 4'3"
Bedroom 3	11'10" x 12'10" *
Bedroom 4	8'8" x 11'6"
Bathroom	6'3" x 8'10"
Storage	2'0" x 4'2"
TOTAL SQ FT.	2,539 sq ft.



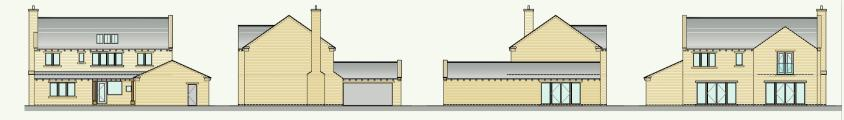






No.12 Yew Tree Farm







No.13 Yew Tree Farm



GROUND FLOOR

 Entrance Hall
 10'6" x 9'0"

 Kitchen Area
 13'11" x 11'10"

 Dining/Living Area
 11'10" x 19'9"

 Snug/Study
 10'6" x 10'1"

 Utility/Boot Room
 8'5" x 6'3"

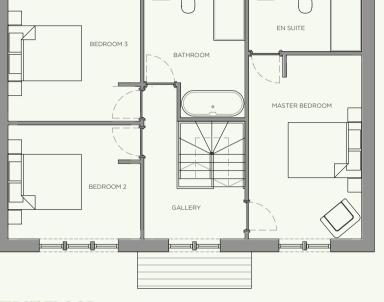
 WC
 4'8" x 5'3"

 Cloakroom
 3'4" x 5'3"

NB. All measurements are approximate







FIRST FLOOR

 Gallery
 13'7"x 9'10"

 Master Bedroom
 16'5"x 10'1"

 En Suite
 5'11"x 10'1"

 Bedroom 2
 10'2"x 11'10"

 Bedroom 3
 12'2"x 11'10"

 Bathroom
 11'10"x 9'0"*

TOTAL SQ FT. 1,420 sq ft.









No.14 Yew Tree Farm



GROUND FLOOR

Entrance Hall	10'6" x 11'1
Kitchen/Dining	22'8" x 11'1
Living Area	11'10" x 9
Lounge	22'8" x 10
Cloakroom/WC	5'0" x 2'1



Landing	10'6" x 9'1
Master Bedroom	16'9" x 10
En Suite	5'7" x 10
Bedroom 2	10'2" x 11'1
Bedroom 3	12'3" x 11'1
Bathroom	11'10" x 9'1

TOTAL SQ FT. 1,420 sq ft.







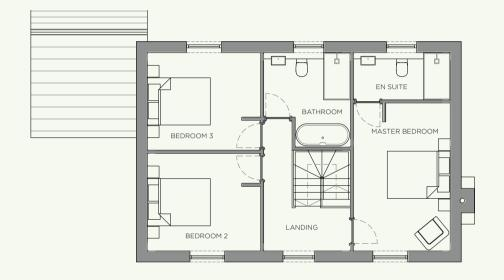


No.15 Yew Tree Farm BEDROOM 3 BEDROOM 3

GROUND FLOOR

Entrance Hall	10'6" x 9'0"
Kitchen	20'8" x 11'10"
Dining/Living Area	9'10" x 19'7"
Snug	10'6" x 10'1"
Cloakroom/WC	5'0" x 2'10"
Garage	19'8" x 9'10"

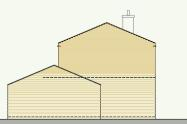
NB. All measurements are approximate

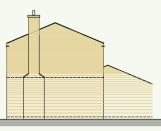


FIRST FLOOR

Landing	11'10" x 9'0"
Master Bedroom	15'5" x 10'1"
En Suite	4'11" x 10'1"
Bedroom 2	10'2" x 11'10"
Bedroom 3	10'2" x 11'10"
Bathroom	9'10" x 9'0" *
TOTAL SQ FT.	1,506 sq ft.







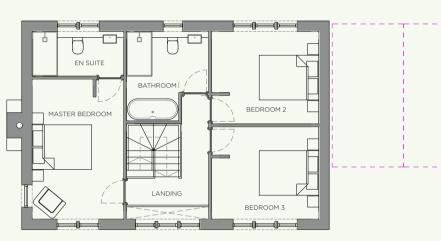






No.16 Yew Tree Farm





GROUND FLOOR

Entrance Hall	10'6" x 9'0'
Kitchen/Dining	20'8" x 11'10'
Living Area	9'10" x 9'4'
Lounge	20'8" x 10'1'
Cloakroom/WC	5'0" x 2'10'

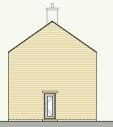
NB. All measurements are approximate Max

FIRST FLOOR

Landing	13'10" x 9'0"
Master Bedroom	15'5" x 10'1"
En suite	4'11" x 10'1"
Bedroom 2	10'2" x 11'10"
Bedroom 3	10'2" x 11'10"
Bathroom	10'10" x 9'0" *
TOTAL SO FT.	1,304 sq ft



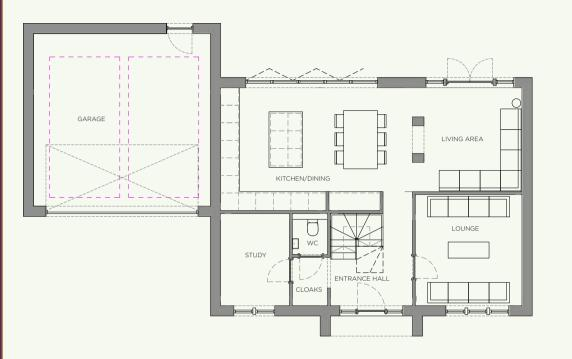


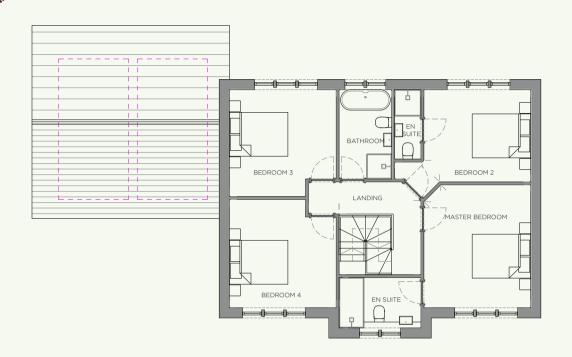






No.17 Yew Tree Farm





GROUND FLOOR

entrance Hall	10'4" x 9'2"
titchen/Dining	13'9" x 21'6"
iving Area	11'8" x 12'4"
ounge/Snug	12'6"x 12'4"
tudy	10'4" x 7'9"
lloakroom	5'5" x 3'11"
VC	4'7"X3'11"
Garage	19'10" x 19'4"

NB. All measurements are approximate

FIRST FLOOR

Landing	12'8" x 10'5" *
Master Bedroom	13'9"x 12'0"*
En Suite	5'8"x 9'2"
Bedroom 2	10'5" x 12'0" *
En Suite	7'3" x 3'0"
Bedroom 3	12'2" x 12'0" *
Bedroom 4	12'0" x 12'0" *
Bathroom	10'0" x 5'11"

TOTAL SQ FT. 2,055 sq ft.











BUILT ON TRADITION







At Yew Tree Farm we have designed each home without compromise using only the finest quality interior fixtures and fittings you would expect in homes of this echelon.



External Envelope

- Natural coursed stone external walls
- Softwood timber windows with double glazed units
- Natural stone features to openings
- Stone slates to roof with lead flashings at abutments

Kitchen

- Individually designed fitted kitchen and utility room
- Ceramic tiled flooring and skirting upstand to kitchen area
- Low voltage chrome downlighters for ceiling lights
- Flat skimmed painted ceiling

Hallway

- Flat skimmed painted ceiling.
- Staircase with hardwood handrail and spindles low voltage chrome downlighters for ceiling lights

Living Room

• Feature fire surround and hearth with Class A flue for provision of wood burning stove where shown

Bathrooms

- Individually designed bathroom furniture and fittings
- Flat skimmed painted ceilings
- Heated chrome towel rails
- Low voltage chrome down lighters to ceilings
- Ceramic tiled flooring and skirting upstand
- Ceramic half tiled walls, and fully tiled to shower cubicles

Heating & Hot Water

- Heating will be provided via an A+ rated gas fired boiler or heat pump (to meet Building Regulations) feeding under floor heating to the ground floor
- Stelrad soft line radiators to first floor with individual thermostatic valves
- Electric under floor heating to bathrooms at first floor









Internal Doors & Woodwork

- Oak vertically panelled doors
- Ironmongery to be contemporary chrome lever handles on back plates
- Painted large section skirting boards, architrave and plinth blocks

Externals

- Turf to front and rear gardens with topsoil to borders 600mm wide
- Boundary to be constructed in natural stone or fencing to enhance the views in accordance with the planning consent
- Tarmac finished access road
- Paving blocks to driveway
- 600mm square flags to paths and patios
- External tap and power point
- Stainless steel outdoor wall lighting to front and rear

Electrical

- Brushed chrome fittings to principle ground floor rooms
- Low voltage chrome downlighters for ceiling lights to kitchens, bathrooms and en-suites
- 13 amp double power outlet points.
- Double coaxial and Category 6 wiring to TV points
- Smoke detectors to comply with building regulations.
- Heat detectors to kitchen

Security

- Manually operated vertically timber boarded garage door
- House alarm
- Window locks





Life at Yew
Tree Farm offers
a wealth of
opportunity.

For those who love the outdoors, life at Yew Tree Farm offers a wealth of opportunity. Rural pursuits from clay pigeon shooting to off-road horse riding are all available on Farnley Estates' land, while neighbouring villages are home to established sports clubs.











Yorkshire was voted the third most beautiful place in the world*, and the dramatic scenery in and around Farnley Tyas adds gravitas to this claim.

The village is situated a couple of miles from Huddersfield town centre, and a similar distance from Holmfirth, where Last of the Summer Wine was filmed. Yet, perhaps surprisingly, many of the North's major cities are within easy reach. Leeds, Sheffield and Manchester are all within an hour's drive-time of Farnley Tyas.

By rail, London is just two hours from the major Yorkshire stations, which can be accessed from neighbouring villages via the TransPennine Express railway.









John Radcliffe & Sons was established in 1802 and is the oldest company in Huddersfield. For over 200 years they have developed many important properties in the area, including a number of the town's major heritage buildings. Their excellent reputation for the highest standard of workmanship, professionalism and accuracy lies at the very core of each project, and has contributed to the continuing success of this family business. John Radcliffe & Sons recently delivered Beech Farm and Park Farm, both highly successful developments in Farnley Tyas.

ORANGE.

Orange Design Studio are an award winning architectural practice specialising in bespoke residential design, contemporary extensions, bespoke homes & housing developments. Orange Design Studio believes in creating beautifully crafted buildings that deliver and exceed clients expectations.

bramleys

FOR FURTHER INFORMATION PLEASE CONTACT:

Paul Keighley 01484 530361

www.yewtreefarm.info

Important Notice: This brochure is designed to give a general idea of the type of home on the development and how it could be decorated and furnished: they are not however, to be taken as part of the specification or contract. Dimensions are as accurate as practicable, but they may vary depending on internal finishes. The latest materials are always used, therefore, certain modifications are always inevitable. Each prospective purchaser should, therefore, check the plans and specification of the home in which they are interested with the sales staff. The marketing name may not always be retained. Images used in this brochure show previous developments and are for illustrative purposes only. Specification may differ from imagery, please ask sales staff for details. Some of the images in this brochure may be computer generated. February 2024