





Parkview offers an exclusive opportunity to own an apartment in one of the greenest corners of Greenwich Peninsula.

Enveloped by nature, these studio, 1 and 2 bedroom apartments are situated at the heart of Peninsula Gardens – a unique neighbourhood where homes have previously sold out in record time.

Here, residents enjoy direct access out onto the acres of green space of Central Park, as well as the signature podium garden that makes Peninsula Gardens so special.





### 10 reasons to buy in Peninsula Gardens

It's little wonder Peninsula Gardens is proving so popular with all this on offer.



### 10 minutes from the City

connected to the best the city has to offer.

### 48 acres of open space





### Home to The O2



### Premium design



### Amenities on your doorstep

and the successful Pan Asian restaurant. EatFan.

### Voted one of TIME's World's **Greatest Places**\*

**PARKVIEW** 



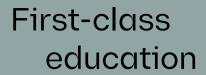


[6] [7] PENINSULA OVERVIEW PARKVIEW GARDENS



### Heightened wellbeing

Life thrives by the water and so will you, with an abundance of green and blue space to feed your mental wellbeing, bolster your physical health and boost creativity.



With 10 world-class universities and 430 schools within 45 minutes — including two universities on the Peninsula itself — every step of the learning journey is well covered





### Gross rental yields of up to 6%

This is based on established rental values already being achieved on Greenwich Peninsula in the surrounding Upper Riverside and Lower Riverside neighbourhoods

### 14% price growth\*

The Peninsula has flourished over the last 5 years, achieving an average price growth of over 14%, but with so much more to come there's still time to get in early.



\*Taken from a sample of Greenwich Peninsula historic re-sales data using compounded average growth rate of 2.8% per annum



GREENWICH PENINSULA, THE O RIVER THAMES

[8]



PENINSULA GREENWICH PENINSULA PARKVIEW
GARDENS

## City vibes Right by the river

[01]

#### THE

[01] Riverside path

Lower Riverside during Urban Village Fete

[03] Bureau restaurant 8

[05] London's first-ever elevated riverside park



Surrounded on three sides by 1.6 miles of the famous River Thames, Greenwich Peninsula brings the buzz of the city to a stunning waterside setting.



[03]

[05]





[04]



increasingly aware of the need to address placemaking, in their effort to weave new buildings, residents and neighbourhoods into real, live hubs of activity and thriving parts of the metropolis. Greenwich Peninsula is raising the game in the field..."

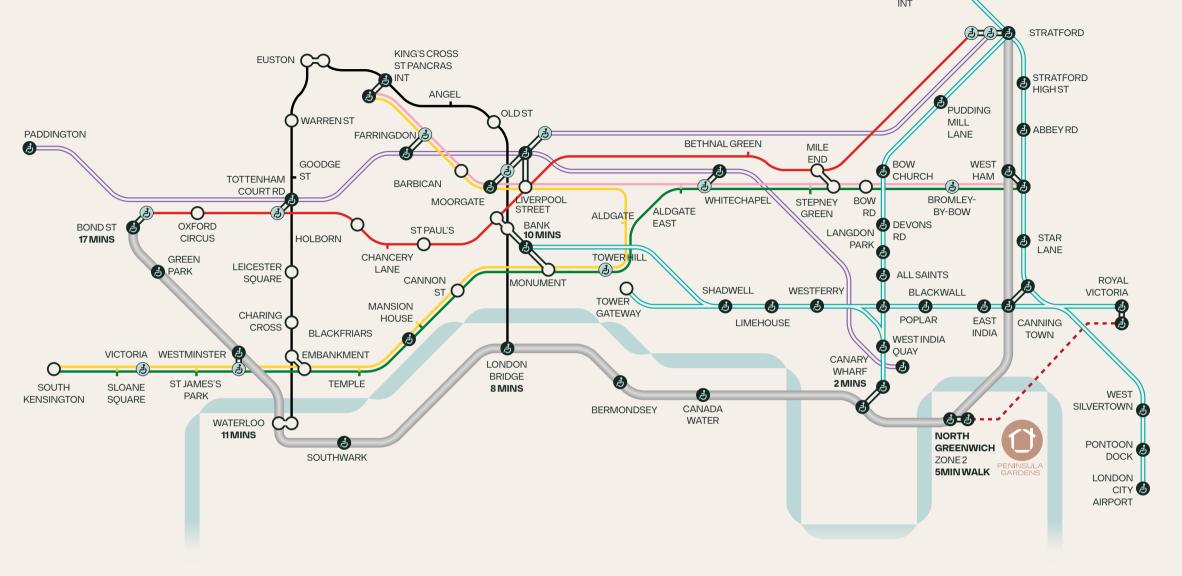
Wallpaper\* Magazine

[12]

CONNECTIVITY

Travel times calculated using Google Maps

STRATFORD



# Unique location Completely connected

Despite its island-like location, Greenwich Peninsula couldn't feel more connected.



PARKVIEW

PENINSULA EDUCATION PARKVIEW GARDENS

### Global institutions Local schools



UNIVERSITY OF GREENWICH

Canary Wharf offers the perfect backdrop for student's ambitions at The University of Greenwich

London has long been a renowned destination for education and Greenwich has always been at the heart of it.

From easy access to some of the most recognisable universities in the world, including Ravensbourne University on the Peninsula itself, to community nurseries, primary schools and secondary schools – this is where people come to learn.



Scan here to read our Education Guide

#### LONDON SCHOOL OF ECONOMICS

Distance: 26 mins

lse.ac.uk

#### UNIVERSITY COLLEGE LONDON

Distance: 32 mins ucl.ac.uk

#### KING'S COLLEGE LONDON

Distance: 24 mins kcl.ac.uk

#### UNIVERSITY OF EAST LONDON

Distance: 27 mins uel.ac.uk

#### IMPERIAL COLLEGE LONDON

Distance: 32 mins imperial.ac.uk

#### UNIVERSITY OF THE ARTS LONDON

Distance : 20 mins arts.ac.uk

#### LONDON METROPOLITAN UNIVERSITY

Distance: 25 mins londonmet.ac.uk

#### **GOLDSMITHS UNIVERSITY OF LONDON**

Distance: 19 mins gold.ac.uk

#### UNIVERSITY OF GREENWICH

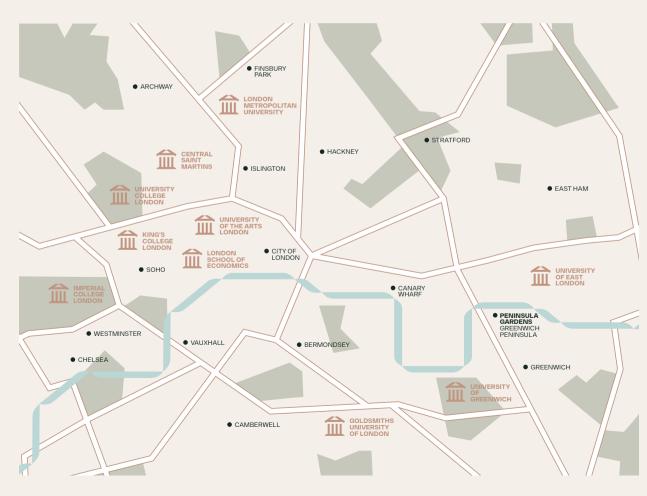
Distance: 20 mins gre.ac.uk

#### CENTRAL SAINT MARTINS

Distance: 27 mins

 $arts.ac.uk/colleges/central\hbox{-}saint\hbox{-}martins$ 

### 10 world-leading universities within 35 mins\*



\*Travel times from North Greenwich station. [17]

PENINSULA INVESTMENT OPPORTUNITIES

GARDENS

PARKVIEW

## Already established Always growing

Greenwich Peninsula is Europe's largest single-owned regeneration project, with £8.4 billion being invested into the Zone 2 postcode over three decades.

10 years into that journey and Greenwich Peninsula is already home to 5,000 residents, which will grow to 34,000 as the area continues to flourish.

Design District lies at the heart of the cultural regeneration of the area. And it's proving to be a bonus for homeowners too since proximity to Creative Clusters adds as much as 6% per year to the value of residential property.\*

Source: Dataloft March 2022 review of 'Creative Places Create Value'. Creative Land Trust et al. 2021

If ever there was a time to consider Greenwich Peninsula, it's now.



£8.4 billion regeneration project



**1,800 creatives** supported by the Design District



**Rental Growth of 36%** from 2018-2023
across the Peninsula\*



120,000 workers just one stop away at Canary Wharf



Average 14% price growth over 5 years\*\*



Gross rental yields of up to **6%** 

## The best of the Peninsula



#### Art and Culture

- ① The O2 Arena
- 02 NOW Gallery
- 3 Design District
- Morden Wharf Terrace
- 05 Hollywood Bowl
- 06 Crazy Putt Adventure Golf
- 7 Cineworld Cinema
- 08 Magazine London
- ①9 The Tide



#### **Retail and Groceries**

- 10 Outlet Shopping at The O2
- 11 IKEA
- Greenwich Peninsula Market
- Co-Op Food
- 14 Tesco Express



#### **Health and Wellness**

- 15 Greenwich Yacht Club
- 16 The Greenwich Centre
- 17 InterContinental London Hotel Spa
- 18 Golf Driving Range
- 19 Outrivals Gym



#### Food and Drinks

- 20 Canteen Food Hall & Bar
- 21 Santo Cafe + Bar
- 22 Brew by Numbers
- 23 The Pilot
- 24 Rico Sabor
- 25 EatFan Greenwich Peninsula
- 26 The Joint
- 27 Coffee Couch
- 28 Greenwich Kitchen
- 29 Manna Eating
- 30 Saikei Chinese Restaurant

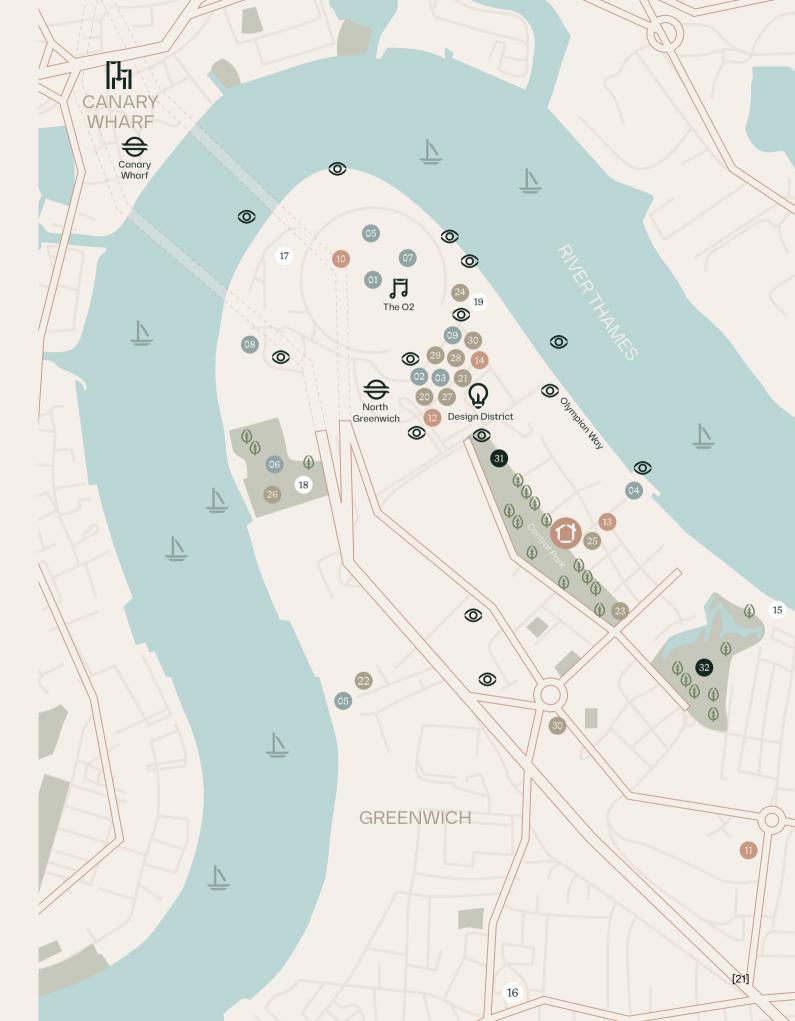


### **Green Spaces**

- 31 Central Park
- 32 Greenwich Peninsula Ecology Park



GREENWICH PENINSULA ART TRAIL



**DESIGN DISTRICT** 

## A home for creativity A place for new ideas

[01]

LIFESTYLE

CREATIVITY AT THE PENINSULA

[01] Canteen Food Ha & Bar

[02] Bureau co-working space

[03] Bureau restaurant





[02]

Creativity runs right through the Peninsula. And it all stems from one place: Design District.

[03]



Design District is the first permanent home for the creative industries, with 14 new buildings supporting 1,800 creatives. From dedicated workplaces to co-working areas, bars and cafes, this is London's newest home for the creative industries.

[23]

PENINSULA LIFESTYLE PARKVIEW GARDENS

HOSPITALITY

### Moments shared Memories made

[01]



### HOSPITALITY AT THE PENINSULA

[01] The Joint, Golf Driving Range [02] Bureau restaurant [03] Canteen Food Hall & Bar


[04] Seafood Disco outdoor seating area [02]



Whether it's nights spent dancing at The O2, days spent outlet shopping or lunchtimes in the sunshine at Canteen Food Hall & Bar, there's always something bubbling away on the Peninsula.

Greenwich Peninsula is all about experiences. From those special occasions with friends and family to finding a new favourite place each day.

[03]





[04]

[24]

PENINSULA
GARDENS
LIFESTYLE
PARKVIEW

ARTS & CULTURE

# Somewhere to go Something to do

London is renowned for its culture. Four out of five visitors put it down as the primary reason they visit the capital.
And the Peninsula extends this cultural heritage.



[02]



CULTURE AT THE PENINSULA

[01] Performance on The Tide

[02] The Mermaid by Damien Hirst


[03] Urban Village Fete
[04] Demon with Bowl b
Damien Hirst



[03]

Riverside walks are dotted with originals by Damien Hirst, Antony Gormley and Conrad Shawcross. A full calendar of events starts with Urban Village Fete followed by jazz on the Peninsula and Turning Tides festival. And then there's all the outdoor cinema screenings and community events to get involved in.

[04



[26]

PENINSULA
GARDENS

LIFESTYLE
PARKVIEW

**HEALTH & WELLNESS** 

### Wellbeing at the core With room to breathe



WELLNESS AT THE PENINSULA

[01] Views of Design District, Lower Riverside and Central Park [02] Golf Driving Range [03] Central Park


Life thrives by the water.
And with a range of riverside walks, parks, sports facilities and wellness groups available, anyone can find their path to wellbeing on the Peninsula.



Just downstream from the canals of Stratford, the sporting legacy of the 2012 Olympics has had a lasting impact on Greenwich Peninsula. The elevated pathways of The Tide are perfect for a relaxing stroll, while cycle lanes weave through the Peninsula. There are local rowing and sailing clubs, as well as one of the most successful driving ranges in Europe. While the communal hub – Aperture – offers a resident's gym and welcoming co-working spaces.

[2]





[01]

[28]

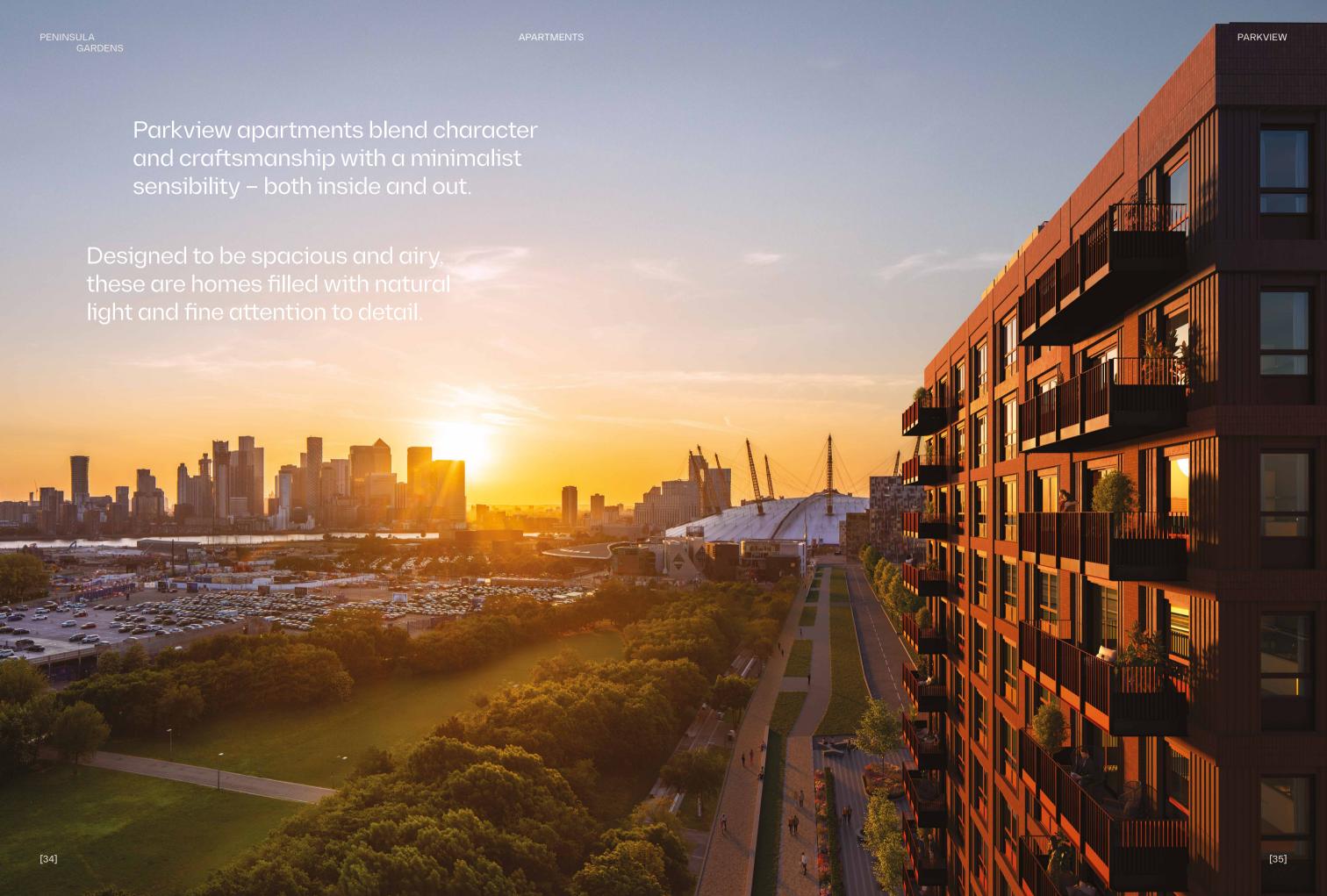


### Welcome to Parkview

Nestled in the quietest of corners, Parkview offers the kind of peaceful, secluded setting that's hard to find elsewhere in London.

With prime views out over Central Park, the podium gardens or towards the River Thames, these are generously appointed apartments – filled with natural light – that reveal the essence of living amid natural green spaces close to the water's edge.








### PODIUM GARDENS

This is a peaceful spot where residents can gather, pause and unwind, surrounded by evergreen trees and seasonal flowers.

[36]

### THE PARKVIEW LOBBY

As a warm and inviting introduction to the building, visitors are greeted by muted colour palettes that seem to usher in the nature that lies just beyond the windows.



[38]




RESIDENTS LOUNGE THE RIVERWAY Whether it's to relax, to socialise or even to work, this is a space reserved exclusively for residents of Peninsula Gardens to come together whenever they like.



Delightfully characterful yet decidedly uncomplicated, there is a very clear direction to the interiors at Parkview.

Individual apartments are deliberately designed to be a canvas onto which residents can make their own mark.




[43]

### LIVING SPACES

Inside every apartment, these gloriously expansive rooms make the most of the panoramic views beyond their walls.



[44]





Soft textures and warm colours in these bedrooms create an enchanting contrast to the sleek off-white porcelain features of the adjoining en suite bathrooms.



[47]



### KITCHEN SCHEME 01

### Daybreak

From the cabinetry to the worktops, natural colours including muted green silestone and oak flooring reinforce the freshness and lightness of the space, while quality materials add a layer of refined elegance.


### KITCHEN SCHEME 02

### Sunrise

Oak flooring helps connect the kitchen to the outdoors which inspire it. And more subtly, the honey almond coloured cabinetry and the deep green utility cupboards are designed to link to the park next door.




[48]



### BEDROOMS & BATHROOMS

From the sophisticated finishing touches to the elegant flourishes, these rooms are designed for comfort and indulgence.



[50]



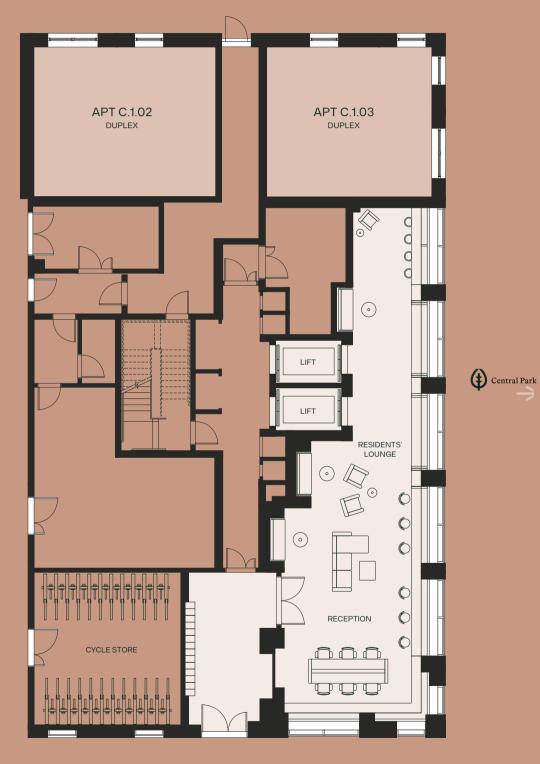
### FLOOR PLANS

At Parkview, the difference is in the details. With communal spaces and apartments designed to meet the demands of modern living, this is a place that combines both convenience and character. From the residents lounge and coworking space on the ground floor to the far-reaching views from the upper floors, there is plenty more to discover...

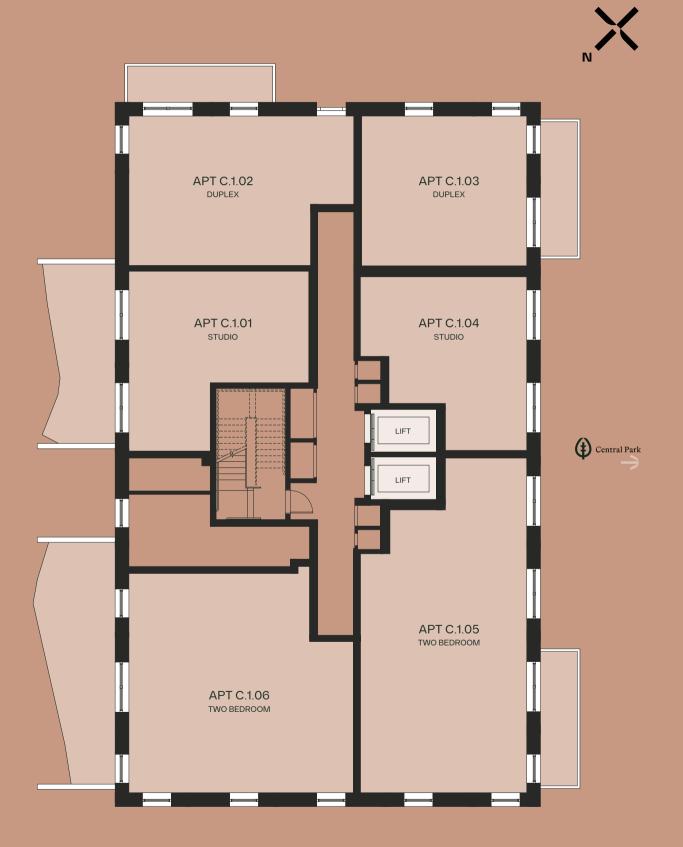
### Ground Floor

PENINSULA GARDENS







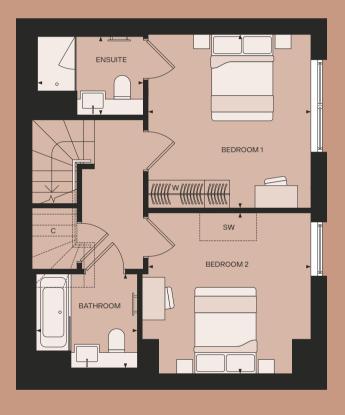


### LEVELS GF-01 DUPLEX



FLOORPLANS

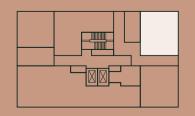




AREA	DIMENSIONS
Kitchen / Living / Dining	11' 11" x 30' 5" / 3.64m x 9.26m
Bedroom 1	11' 10" x 12' 7" / 3.60m x 3.84m
Bedroom 2	11' 10" x 11' 8" / 3.60m x 3.55m
Bathroom	7' 3" x 6' 9" / 2.22m x 2.06m
WC	5' 10" x 5' 5" / 1.79m x 1.66m
Ensuite	7' 7" x 5' 7" / 2.30m x 1.70m
Balcony	4' 10" x 19' 8" / 1.47m x 5.98m
TOTAL INTERNAL AREA	1,057 sqft / 98.2 sqm
TOTAL EXTERNAL AREA	110 sqft / 10.3 sqm

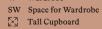
- Measurement Points
- C Cupboard
- U Utility Cupboard
- W Wardrobe
- SW Space for Wardrobe

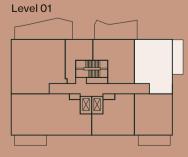
#### Level 00





- Measurement Points
- C Cupboard
- U Utility Cupboard
- W Wardrobe





[56]

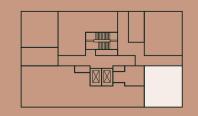
### LEVELS GF-01 DUPLEX



ADE 4	DIMENIOLONIO
AREA	DIMENSIONS
Kitchen / Living / Dining	16' 6" x 16' 9" / 5.03m x 5.11m
Bedroom 1	12' 3" x 10' 6" / 3.73m x 3.20m
Bedroom 2	12' 3" x 11' 3" / 3.73m x 3.43m
WC	5'10" x 4' 9" / 1.79m x 1.45m
Bathroom	7' 3" x 6' 9" / 2.22m x 2.06m
Balcony	18' 1" x 4' 11" / 5.51m x 1.51m
TOTAL INTERNAL AREA	903 sqft / 83.9 sqm
TOTAL EXTERNAL AREA	96 sqft / 8.3 sqm

- Measurement Points
- C Cupboard
- U Utility Cupboard
- W Wardrobe
- SW Space for Wardrobe

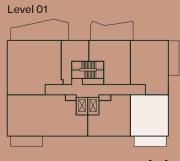
### Level 00





- Measurement Points C Cupboard
- U Utility Cupboard
- W Wardrobe
- SW Space for Wardrobe





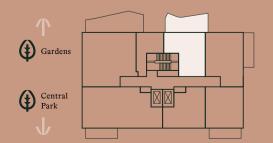
### LEVEL 01 STUDIO

PENINSULA



- Measurement Points
- C Cupboard
- U Utility Cupboard
- W Wardrobe
- SW Space for Wardrobe
- Tall Cupboard

AREA	DIMENSIONS
Kitchen / Living / Dining	14' 8" x 14' 11" / 4.47m x 4.54m
Bedroom	9' 2" x 10' 9" / 2.79m x 3.26m
Bathroom	5' 7" x 8' 11" / 1.70m x 2.73m
Terrace	24' 4" x 9' 3" / 7.42m x 2.81m
TOTAL INTERNAL AREA	460 sqft / 42.7 sqm
TOTAL EXTERNAL AREA	218 sqft / 20.8 sqm



### Apt C.1.04

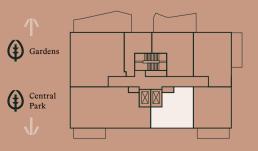
LEVEL 01 STUDIO





- Measurement Points
- C Cupboard
- U Utility Cupboard
  W Wardrobe
- SW Space for Wardrobe
- Tall Cupboard

TOTAL INTERNAL AREA	439 sqft / 40.8 sqm
Bathroom	6' 9" x 7' 3" / 2.06m x 2.22m
Bedroom	11' 1" x 11' 0" / 3.37m x 3.34m
Kitchen / Living / Dining	12' 9" x 14' 1" / 3.88m x 4.30m
AREA	DIMENSIONS



[60]

PENINSULA

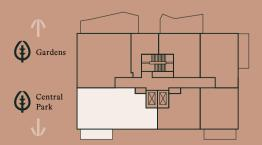
**GARDENS** 

LEVEL 01 **TWO BEDROOMS** 



AREA	DIMENSIONS
Kitchen / Living / Dining	32' 3" x 11' 4" / 9.84m x 3.44m
Bedroom 1	12' 7" x 12' 6" / 3.85m x 3.81m
Bedroom 2	14' 8" x 11' 3" / 4.46m x 3.42m
Bathroom	7' 3" x 6' 9" / 2.22m x 2.06m
Ensuite	7' 7" x 5' 7" / 2.30m x 1.71m
Balcony	18' 1" x 4' 11" / 5.51m x 1.51m
TOTAL INTERNAL AREA	912 sqft / 84.7 sqm
TOTAL EXTERNAL AREA	96 sqft / 8.3 sqm

- Measurement Points C Cupboard
- U Utility Cupboard
- W Wardrobe
- SW Space for Wardrobe
- Tall Cupboard



### Apt C.1.06

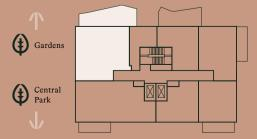




TOTAL EXTERNAL AREA	302 sqft / 28.1 sqm
TOTAL INTERNAL AREA	844 sqft / 78.4 sqm
Terrace	32' 9" x 10' 5" / 9.97m x 3.18m
Ensuite	5' 7" x 7' 7" / 1.71m x 2.30m
Bathroom	7' 3" x 6' 9" / 2.22m x 2.06m
Bedroom 2	14' 8" x 9' 6" / 4.47m x 2.90m
Bedroom 1	14' 1" x 9' 10" / 4.29m x 3.00m
Kitchen / Living / Dining	29' 7" x 10' 5" / 9.01m x 3.17m
AREA	DIMENSIONS

- Measurement Points
- C Cupboard
- U Utility Cupboard
- W Wardrobe
- SW Space for Wardrobe



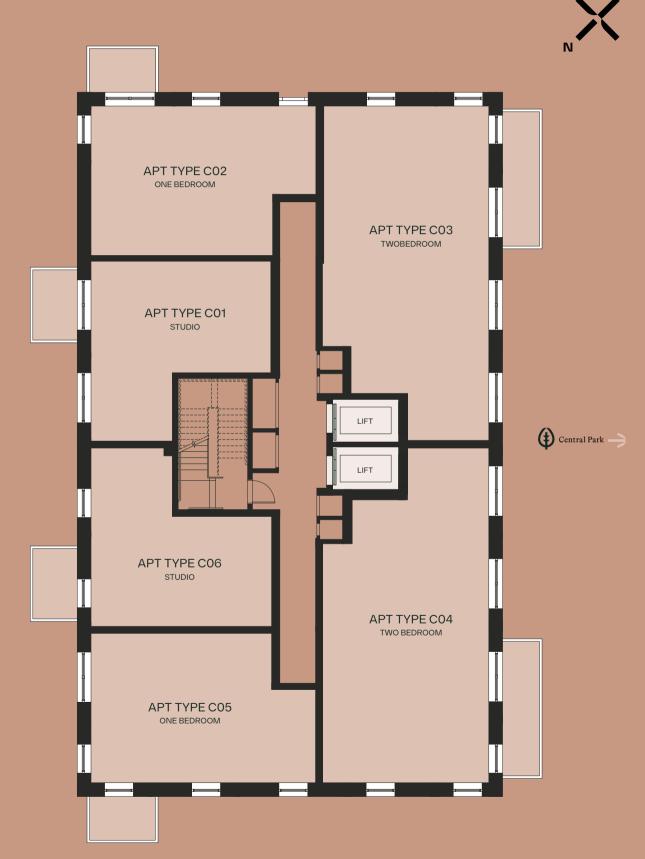


[62]

#### PENINSULA GARDENS

### FLOOR PLANS

LEVELS 02-11

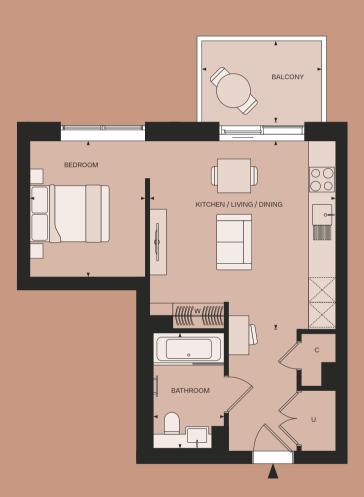


### Apt type C01

### N

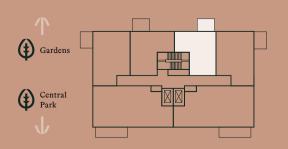
### LEVELS 02-11 STUDIO

C.2.01 C.3.01 C.4.01 C.5.01 C.6.01 C.7.01 C.8.01 C.9.01
C.11.01



- Measurement Points
- C Cupboard
- U Utility Cupboard
- W Wardrobe
- SW Space for Wardrobe
- Tall Cupboard

AREA	DIMENSIONS
Kitchen / Living / Dining	14' 8" x 14' 11" / 4.46m x 4.54m
Bedroom	10' 9" x 9' 2" / 3.26m x 2.79m
Bathroom	5' 7" x 8' 11" / 1.70m x 2.73m
Balcony	6'0" x 9'6" / 1.83m x 2.88m
TOTAL INTERNAL AREA	460 sqft / 42.7 sqm
TOTAL EXTERNAL AREA	59 sqft / 5.3 sqm



### Apt type C02



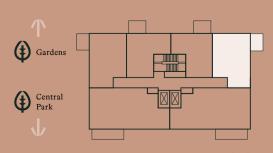
### LEVELS 02-11 ONE BEDROOM

A	PT
С	.2.02
_	.3.02
_	.5.02
_	.7.02
_	.8.02
_	.10.02
C	.11.02



- Measurement Points
- C Cupboard
- U Utility Cupboard
- W Wardrobe
- SW Space for Wardrobe

TOTAL EXTERNAL AREA	60 sqft / 4.93 sqm
TOTAL INTERNAL AREA	565 sqft / 52.5 sqm
Balcony	6' 0" x 8' 11" / 1.82m x 2.71m
Bathroom	7' 3" x 6' 9" / 2.22m x 2.06m
Bedroom	11' 11" x 10' 8" / 3.64m x 3.25m
Kitchen / Living / Dining	20' 1" x 19' 4" / 6.13m x 5.90m
AREA	DIMENSIONS



[66]

PENINSULA FLOORPLANS
GARDENS

PARKVIEW

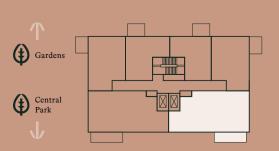
### Apt type C03

### N

### LEVELS 02-11 TWO BEDROOMS



TOTAL EXTERNAL AREA	96 sqft / 8.3 sqm
TOTAL INTERNAL AREA	912 sqft / 84.7 sqm
Balcony	18' 1" x 4' 10" / 5.51m x 1.47m
Ensuite	7' 7" x 5' 7" / 2.30m x 1.70m
Bathroom	7' 3" x 6' 9" / 2.22m x 2.06m
Bedroom 2	14' 8" x 11' 1" / 4.46m x 3.37m
Bedroom 1	12' 8" x 12' 6" / 3.85m x 3.81m
Kitchen / Living / Dining	32' 3" x 11' 0" / 9.83m x 3.35m
AREA	DIMENSIONS



■ Measurement Points

U Utility Cupboard

SW Space for Wardrobe

C Cupboard

W Wardrobe

Tall Cupboard

### Apt type C04



### LEVELS 02-11 TWO BEDROOMS



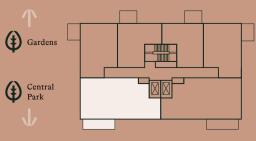
AREA	DIMENSIONS
Kitchen / Living / Dining	32' 3" x 11' 4" / 9.84m x 3.45m
Bedroom 1	12' 7" x 12' 6" / 3.85m x 3.81m
Bedroom 2	14' 8" x 11' 3" / 4.46m x 3.42m
Bathroom	7' 3" x 6' 9" / 2.22m x 2.05m
Ensuite	7' 7" x 5' 7" / 2.30m x 1.71m
Balcony	18' 1" x 4' 11" / 5.51m x 1.51m
TOTAL INTERNAL AREA	912 sqft / 84.7 sqm
TOTAL EXTERNAL AREA	96 sqft / 8.3 sqm

Measurement PointsC Cupboard

U Utility Cupboard W Wardrobe

SW Space for Wardrobe

---



[68]

### Apt type C05

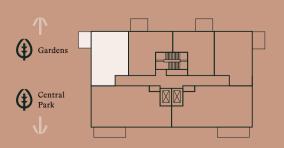
### **LEVELS 02-11 ONE BEDROOM**

APT C.2.05 C.3.05 C.4.05 C.5.05 C.6.05 C.7.05 C.8.05 C.9.05 C.10.05 C.11.05



- Measurement Points
- C Cupboard
- U Utility Cupboard
- W Wardrobe SW Space for Wardrobe
- Tall Cupboard

AREA	DIMENSIONS
Kitchen / Living / Dining	20' 3" x 19' 5" / 6.18m x 5.92m
Bedroom	12' 6" x 10' 8" / 3.82m x 3.25m
Bathroom	7' 3" x 6' 9" / 2.22m x 2.06m
Balcony	5' 11" x 8' 11" / 1.79m x 2.71m
TOTAL INTERNAL AREA	565 sqft / 52.5 sqm
TOTAL EXTERNAL AREA	60 sqft / 4.85 sqm



### Apt type C06



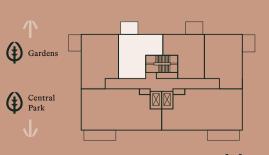
### **LEVELS 02-11 STUDIO**

APT
C.2.06
C.3.06 C.4.06
C.5.06
C.6.06 C.7.06
C.8.06
C.9.06 C.10.06
C.11.06



- Measurement Points
- C Cupboard
- U Utility Cupboard
- W Wardrobe
- SW Space for Wardrobe Tall Cupboard

AREA **DIMENSIONS** Kitchen / Living / Dining 14' 8" x 15' 0" / 4.47m x 4.57m Bedroom 9' 2" x 10' 9" / 2.79m x 3.26m 5' 7" x 9' 0" / 1.70m x 2.74m Bathroom Balcony 9' 6" x 5' 11" / 2.88m x 1.79m TOTAL INTERNAL AREA 460 sqft / 42.7 sqm TOTAL EXTERNAL AREA 59 sqft / 5.15 sqm



[70]

PENINSULA PARKVIEW **SPECIFICATIONS GARDENS** 

### Stylish by form Smart in function

Every aspect of every single apartment is carefully considered right down to the last detail. Each stage of the build is a celebration of craftsmanship so that the form and function of individual elements will stand the test of time.



[01] BATHROOM SCHEME

Off-white porcelain tiling seamlessly flows into a white silestone vanity and the warm grey largescale ceramic tiles lining the shower.



[02] BEDROOM SCHEME

Rich wool carpets soften dark green laminate wardrobes with wood laminate interiors and matt black handles.



[72] [73] SPECIFICATIONS

PENINSULA GARDENS





[01]

#### [01] KITCHEN SCHEME

*Daybreak:* Pure white cabinetry is complemented by muted green silestone worktops and a black textured high-level feature shelf.

#### [02] KITCHEN SCHEME

Sunrise: A palette of honey almond cabinetry harmoniously flows into marble effect silestone worktops for a natural aesthetic.

### Clear quality Understated elegance

A combination of organic finishes, colour and tactile designs flow through the whole building, prompting a sense of calm within every space. Subtly placing people at ease, their gaze will soon rest upon the superior materials that set Parkview apartments out from others elsewhere.



[74]

### Specifications

#### HALL/LIVING AREA

Flooring	Engineered timber flooring		
Access control system	Orcomm door entry system	Orcomm door entry system	
Utility cupboard	Dark green painted utility cupboards with Beko v	Dark green painted utility cupboards with Beko washer dryer	
Sockets and switches	Brushed stainless steel sockets	Brushed stainless steel sockets	
Television and phone line	Connection socket		
KITCHEN	SCHEME ONE [DAYBREAK]*	SCHEME TWO [SUNRISE] **	
Flooring	Engineered timber flooring	Engineered timber flooring	
Cabinetry	Matt white kitchen cabinetry with lighting to underside of wall units	Honeyed almond kitchen cabinetry with lighting to underside of wall units	
Worktop	Muted green silestone	Marble effect silestone	
Splashback	Muted green silestone	Marble effect silestone	
Ironmongery	Brushed stainless steel	Brushed stainless steel	
Sink	Undermounted stainless steel	Undermounted stainless steel	
Taps	Brushed stainless steel	Brushed stainless steel	
	Bosch – oven, microwave and electric hob	Bosch – oven, microwave and electric hob	
Appliances	Beko – fridge freezer & dishwasher	Beko – fridge freezer & dishwasher	

#### BEDROOMS

Paint finish

Taps

Sockets at splashback level

Flooring	Carpet – 100% wool beige finish
Wardrobe	Dark green matt laminated doors with matt black handles
Ironmongery	Brushed stainless steel
Paint finish	Matt off-white to all walls Matt soft-nude feature wall in primary bedroom

Elica – extractor fan

with one USB port

White moisture resistant paint

1810 - Brushed stainless steel

Brushed stainless steel, white inserts

Elica – extractor fan

with one USB port

White moisture resistant paint

1810 - Brushed stainless steel

Brushed stainless steel, white inserts

#### FAMILY BATHROOM

Floor tile	Off-white porcelain floor tile
Wall tile	Off-white porcelain wall tile
Counter top	White silestone
Cabinetry	Mirror cabinet with shaver socket
Paint finish	White moisture resistant paint
Feature wall paint finish	Muted green moisture resistant paint
Basin	White ceramic from Laufen
Bath	White acrylic from Rocca
Toilet	Concealed cistern and discreet white flushplates
Splashback	White silestone
Ironmongery	Brushed stainless steel
Тарѕ	Crosswater - brushed stainless steel
Shower head	Rainfall and microphone

#### **EN SUITE**

Floor tile	Off-white porcelain floor tile
Wall tile	Off-white porcelain wall tile
Counter top	White silestone
Cabinetry	Mirror cabinet with shaver socket
Feature wall paint finish	Honeyed almond resistant paint
Paint finish	Off- white moisture resistant paint
Basin	Sanitaryware from Laufen
Toilet	Concealed cistern and discreet white flushplates
Splashback	White silestone
Ironmongery	Brushed stainless steel
Тарѕ	Crosswater – brushed stainless steel
Shower head	Rainfall

#### **ADDITIONAL**

Heating	Underfloor heating in bedroom and living spaces. Electric towel rail in bathrooms and ensuites.
Lighting	LED spotlights throughout
Doors	Oversized internal doors
Broadband	High-speed Fibre Broadband (subject to individual resident contract)
Ventilation	Mechanical extract ventilation (MEV)
Wireless Smart Technology	Avande Select Smarthome Technology (optional upgrade)

PENINSULA
SPECIFICATIONS
PARKVIEW
GARDENS

### Smart Home Technology\*

Your new home comes with an optional smart technology upgrade portal called Avande Select.























Audio

inema

Lig

ighting

ity Sł

Gami

aming

Netwo

etwork

Integration

ition Consultatio

### Trust

Avande Select is a trusted partner to Knight Dragon.

They have designed and continue to support smart technology solutions to their developments across London and the South East.

### **Designed Smart**

All the products on the Avande Select portal have been designed to work for your home. Your portal already knows the amount of lights, the circuits in your home, the measurements of windows and the mechanical systems. Whatever you choose is guaranteed to be compatible with your home. Avande Select is designed for you to be one click away from a smart home!

### **Future Proof**

Smart Technology is always evolving, that's its nature. With your Select portal you can always stay at the cutting edge.

As industry specialists, they get to know about these innovations before the general public and they upgrade your portal immediately.

So by the time everyone else is talking about it...you already have it!

### Flexibility

Whether it's enhanced security, immersive home cinema or intelligent lighting and heating to reduce your energy bills, upgrading your home to a smart home is simple on your portal.

Just purchase what you want, select your property, and you'll be up and running in no time.

They are part of the team, so any smart upgrades from the Avande Connect through the Select portal double up will not affect your warranty.

\*Available as an upgrade to all apartments within Parkview at an additional cost.

SPEAK TO YOUR SALES AGENT FOR MORE
INFORMATION, OR HEAD TO THE
AVANDESELECT.COM WEBSITE TO VISIT THE PORTAL



## A development you can trust in

Leading the 30-year transformation of Greenwich Peninsula is global property developer, Knight Dragon. Specialising in entrepreneurial urban regeneration, it is the singular driving force behind one of the largest regeneration project in Europe.

Backing the entirety of this masterplan are Knight Dragon founders and international entrepreneurs Sammy Lee and Dr. Henry Cheng — Chairman of Knight Dragon and New World Developments and Executive Director of Chow Tai Fook Jewellery Group, Rosewood Hotels and K11 malls. Their combined expertise overseeing world-class property developments provides a truly unique and global approach and only adds to the credibility of the Peninsula.

Knight Dragon has already designed and delivered homes in the Lower and Upper Riverside neighbourhoods, as well as delivering the diverse architecture of the Design District. And with further experience taking the prime West End lifestyle to a whole other level with The Knightsbridge development, their knowledge of London is undeniable.

From the vision to the detail, the opportunity to the execution, they think global and act local to create truly outstanding properties of the highest quality.



GREENWICH PENINSULA
Upper Riverside



"My ambition is for Greenwich Peninsula to be a unique cultural destination for Londoners and visitors to this global city."

Knight Dragon founder, Sammy Lee



Property development spanning 4 continents



Over **20 years**of internationally
renowned
experience



1 million sq ft already built on the Peninsula

[80]

#### LEGAL

#### DISCLAIMER

The information contained in this brochure and any other materials supplied to you by Knight Dragon Developments Limited (the "Company") in relation to the Property at Greenwich Peninsula (the "Information") does not form part of any offer or contract and must not be relied upon as statements or representations of fact. The Company does not represent that the Information is accurate, comprehensive, verified or complete, and shall accept no liability for the accuracy or completeness of the Information or for any reliance placed by any person on the Information. No representations, warranties or undertakings are given in relation to the Property. Any representation, condition or warranty which might be implied or incorporated into the Information by statute, common law or otherwise is excluded to the fullest extent permitted by law. All of the text, photographs, images and plans shown in relation to the Property are indicative and are not necessarily comprehensive. Any areas, measurements or distances given are approximate only. Any reference to alterations to, or use of any part of the Property is not a statement that any necessary planning, building regulations or other consent has been obtained. These matters must be verified by any

intending buyer/lessee. Any intending buyer/lessee must satisfy himself by inspection or otherwise as to the correctness of any information given about the Property. The Company will not be liable to any recipient of the Information for any loss or damage, whether in contract, tort (including negligence), breach of statutory duty, or otherwise, even if foreseeable, arising under or in connection with use of, or inability to use, the Information. In particular, The Company will not be liable for: loss of profits, sales, business, or revenue; business interruption; loss of anticipated savings; loss of business opportunity, goodwill or reputation; or any indirect or consequential loss or damage. Nothing in this disclaimer shall exclude the Company's liability for death or personal injury resulting from the Company's negligence. All intellectual property rights whether registered or unregistered in any information, content, materials, data or processes contained in the Information belong to the Company or its licensed source. All rights of the Company in such intellectual property are hereby reserved. No part of the Information may be reproduced in any material form (including storing it in any medium by electronic means) without the written permission of the copyright owner.

