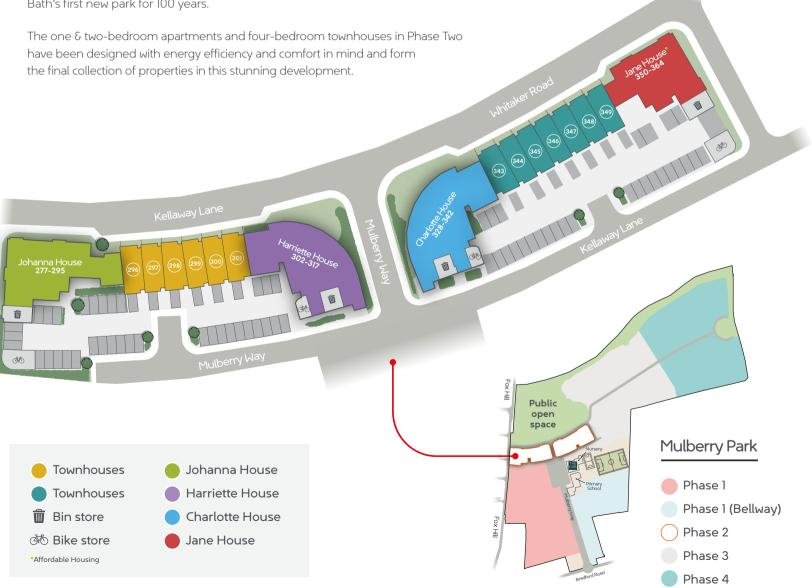




# The Final Chapter

Mulberry Park is an award-winning development of high quality homes located in the sought-after neighbourhood of Combe Down. Situated on the southern slopes of Bath, within easy reach of both the historic city centre and the stunning natural surroundings, it offers the perfect blend of city and country living.

Considered one of the area's finest new residential communities the development also benefits from a new primary school, children's nursery and state-of-the-art leisure facilities, along with Bath's first new park for 100 years.



# Johanna House Apartments

Third floor



#### Second floor



### First floor



#### Ground floor



Type J1Type J4Type J2Type J5Type J3

## Harriette House Apartments

Third floor



#### Second floor



#### First floor



### Ground floor



### Penthouses

Type H1Type H4Type H2Type H5

Type H3 Type H6

# Charlotte House Apartments

Third floor



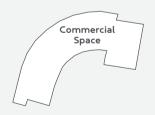
Second floor




First floor



Ground floor



#### Penthouses



Type C3

Type C6

\*Shared ownership



Curo Group give notice that this site plan computer generated image has been prepared for illustrative purposes only and is indicative only. This should not be relied upon as accurately describing any of the specific properties described, nor does this constitute a contract or warranty. The purpose is to give a feel for the development. External materials, finishes and landscaping and the positions of garages may vary throughout the development. Please note the site plan is not drawn to scale. Details correct at time of print, April 2024.