# YOUR ONESURVEY HOME REPORT

#### **ADDRESS**

10 Alder Place Kilmarnock KA1 2HR

#### PREPARED FOR

Robert McKay

#### INSPECTION CARRIED OUT BY:



HOME REPORT GENERATED BY:



### **Document Index**

Document	Status	Prepared By	Prepared On
Single Survey	Final	Kilmarnock - Allied Surveyors Scotland Ltd	05/06/2025
Mortgage Certificate	Final	Kilmarnock - Allied Surveyors Scotland Ltd	05/06/2025
Property Questionnaire	Final	Mr. Robert McKay	
EPC	FileUploaded	Kilmarnock - Allied Surveyors Scotland Ltd	05/06/2025

#### **Important Notice:**

This report has been prepared for the purposes and use of the person named on the report. In order to ensure that you have sight of a current and up to date copy of the Home Report it is **essential** that you log onto www.onesurvey.org (free of charge) to download a copy personalised in your own name. This enables both Onesurvey and the Surveyor to verify that you have indeed had sight of the appropriate copy of the Home Report prior to your purchasing decision. This personalised report can then be presented to your legal and financial advisers to aid in the completion of your transaction. **Failure to obtain a personalised copy may prevent the surveyor having any legal liability to you as they will be unable to determine that you have relied on this report prior to making an offer to purchase.** 

Neither the whole, nor any part of this report may be included in any published document, circular or statement, nor published in any way without the consent of Onesurvey Ltd. Only the appointed Chartered Surveyor can utilise the information contained herein for the purposes of providing a transcription report for mortgage/loan purposes.

PART 1

## SINGLE SURVEY

A report on the condition of the property, with categories being rated from 1 to 3.



## Single Survey

## Survey report on:

Surveyor Reference	MA/0795
Executry Of	Mr. Robert McKay
Selling address	10 Alder Place
	Kilmarnock
	KA1 2HR
Date of Inspection	05/06/2025
Prepared by	Nick Davis, MSc MRICS
	Kilmarnock - Allied Surveyors Scotland Ltd

#### SINGLE SURVEY TERMS AND CONDITIONS (WITH MVR)

#### **PART 1 - GENERAL**

#### 1.1 THE SURVEYORS

The Seller has engaged the Surveyors to provide the Single Survey Report and a generic Mortgage Valuation Report for Lending Purposes. The Seller has also engaged the Surveyors to provide an Energy Report in the format prescribed by the accredited Energy Company.

The Surveyors are authorised to provide a transcript or retype of the generic Mortgage Valuation Report on to Lender specific pro-forma. Transcript reports are commonly requested by Brokers and Lenders. The transcript report will be in the format required by the Lender but will contain the same information, inspection date and valuation figure as the generic Mortgage Valuation Report and the Single Survey. The Surveyors will decline any transcript request which requires the provision of information additional to the information in the Report and the generic Mortgage Valuation Report until the Seller has conditionally accepted an offer to purchase made in writing.

Once the Seller has conditionally accepted an offer to purchase made in writing, the Purchaser's lender or conveyancer may request that the Surveyors provide general comment on standard appropriate supplementary documentation. In the event of a significant amount of documentation being provided to the Surveyors, an additional fee may be incurred by the Purchaser. Any additional fee will be agreed in writing.

If information is provided to the Surveyors during the conveyancing process which materially affects the valuation stated in the Report and generic Mortgage Valuation Report, the Surveyors reserve the right to reconsider the valuation. Where the Surveyors require to amend the valuation in consequence of such information, they will issue an amended Report and generic Mortgage Valuation Report to the Seller. It is the responsibility of the Seller to ensure that the amended Report and generic Mortgage Valuation Report are transmitted to every prospective Purchaser.

The individual Surveyor will be a member of the Royal Institution of Chartered Surveyors who is competent to survey, value and report upon Residential Property. <sup>1</sup>

If the Surveyors have had a previous business relationship within the past two years with the Seller or Sellers Agent or relative to the property, they will be obliged to indicate this by ticking the adjacent box.

 $\square$ 

The Surveyors have a written complaints handling procedure. This is available from the offices of the Surveyors at the address stated.

#### 1.2 THE REPORT

The Surveyors will not provide an amended Report on the Property, except to correct factual inaccuracies.

<sup>&</sup>lt;sup>1</sup> Which shall be in accordance with the current RICS Valuation Standards (the Red Book) and RICS Codes of Conduct

The Report will identify the nature and source of information relied upon in its preparation.

The Surveyor shall provide a Market Value of the Property, unless the condition of the Property is such that it would be inappropriate to do so. A final decision on whether a loan will be granted rests with the Lender who may impose retentions in line with their lending criteria. The date of condition and value of the property will be the date of inspection.

To date, Purchasers have normally obtained their own report from their chosen Surveyor. By contrast, a Single Survey is instructed by the Seller and made available to all potential Purchasers in expectation that the successful Purchaser will have relied upon it. The Royal Institution of Chartered Surveyors rules require disclosure of any potential conflict of interest when acting for the Seller and the Purchaser in the same transaction. The Single Survey may give rise to a conflict of interest and if this is of concern to any party they are advised to seek their own independent advice.

The Report and any expressions or assessments in it are not intended as advice to the Seller or Purchaser or any other person in relation to an asking price or any other sales or marketing decisions.

The Report is based solely on the Property and is not to be relied upon in any manner whatsoever when considering the valuation or condition of any other property.

If certain minor matters are mentioned in the Report it should not be assumed that the Property is free of other minor defects.

Neither the whole nor any part of the Report may be published in any way, reproduced or distributed by any party other than the Seller, prospective purchasers and the Purchaser and their respective professional advisers without the prior written consent of the Surveyors.

#### 1.3 LIABILITY

The Report is prepared with the skill and care reasonably to be expected of a competent residential surveyor who is a member of the Royal Institution of Chartered Surveyors.

The Report is addressed to the Seller and was prepared in the expectation that it (or a complete copy) along with these Terms and Conditions (or a complete copy) would (or, as the case might be, would have been) be disclosed and delivered to

- the Seller;
- any person(s) noting an interest in purchasing the Property from the Seller;
- any person(s) who make(s) (or on whose behalf is made) an offer to purchase the Property, whether or not that offer is accepted by the Seller;
- the Purchaser: and
- the professional advisers of any of these.

The Surveyors acknowledge that their duty of skill and care in relation to the Report is owed to the Seller and to the Purchaser. The Surveyors accept no responsibility or liability whatsoever in relation to the Report to persons other than the Seller and the Purchaser. The Seller and Purchaser should be aware that if a Lender seeks to rely on this Report they do so at their own risk. In particular, the Surveyors accept no responsibility or liability whatsoever to any Lender in relation to the Report. Any such Lender relies upon the Report entirely at their own risk.

#### 1.4 GENERIC MORTGAGE VALUATION REPORT

The Surveyors undertake to the Seller that they will prepare a generic Mortgage Valuation Report, which will be issued along with the Single Survey. It is the responsibility of the Seller to ensure that the generic Mortgage Valuation Report is provided to every potential Purchaser.

#### 1.5 TRANSCRIPT MORTGAGE VALUATION FOR LENDING PURPOSES

The Surveyors undertake that on being asked to do so by a prospective purchaser, or his/her professional advisor or Lender, they will prepare a Transcript Mortgage Valuation Report for Lending Purposes on terms and conditions to be agreed between the Surveyors and Lender and solely for the use of the Lender and upon which the Lender may rely. The decision as to whether finance will be provided is entirely a matter for the Lender. The Transcript Mortgage Valuation Report will be prepared from information contained in the Report and the generic Mortgage Valuation Report. 2

#### 1.6 INTELLECTUAL PROPERTY

All intellectual property rights whatsoever (including copyright) in and to the Report, excluding the headings and rubrics, are the exclusive property of the Surveyors and shall remain their exclusive property unless they assign the same to any other party in writing.

#### 1.7 PAYMENT

The Surveyors are entitled to refrain from delivering the Report to anyone until the fee and other charges for it notified to the Seller have been paid. Additional fees will be charged for subsequent inspections and Reports.

#### 1.8 CANCELLATION

The Seller will be entitled to cancel the inspection by notifying the Surveyor's office at any time before the day of the inspection.

The Surveyor will be entitled not to proceed with the inspection (and will so report promptly to the Seller) if after arriving at the property, the Surveyor concludes that it is of a type of construction of which the surveyor has insufficient specialist knowledge to be able to provide the inspection satisfactorily. The Surveyor will also be entitled not to proceed if after arriving at the property, the surveyor concludes that the property is exempt under Part 3 of The Housing (Scotland) Act 2006 as detailed in the (Prescribed Documents) Regulations 2008. If there is a potential threat to their health or personal safety, the inspection may be postponed or cancelled, at the Surveyor's discretion.

In the case of cancellation or the inspection not proceeding, the Surveyor will refund any fees paid by the Seller for the inspection and Report, except for

expenses reasonably incurred and any fee due in light of the final paragraph of this section.

In the case of cancellation by the Seller, for whatever reason, after the inspection has taken place but before a written report is issued, the Surveyor will be entitled to raise an Invoice equivalent to 80% of the agreed fee.

#### 1.9 PRECEDENCE

If there is any incompatibility between these Terms and Conditions and the Report, these Terms and Conditions take precedence.

#### 1.10 DEFINITIONS

- the "Lender" is the party who has provided or intends or proposes to
  provide financial assistance to the Purchaser towards the purchase of the
  Property and in whose favour a standard security will be granted over the
  Property;
- the "Transcript Mortgage Valuation Report for Lending Purposes" means
  a separate report, prepared by the Surveyor, prepared from information in
  the Report and the generic Mortgage Valuation Report, but in a style and
  format required by the Lender. The Transcript Mortgage Valuation Report
  for Lending Purposes will be prepared with the skill and care reasonably
  to be expected from a surveyor who is a member of the Royal Institution
  of Chartered Surveyors and who is competent to survey, value and report
  on the Property;
- the "Generic Mortgage Valuation Report" means a separate report, prepared by the Surveyor from information in the Report but in the Surveyor's own format.
- the "Market Value" is The estimated amount for which a property should exchange on the date of valuation between a willing buyer and a willing seller in an arm's-length transaction after proper marketing wherein the parties had each acted knowledgeably, prudently and without compulsion
- the "Property" is the property which forms the subject of the Report;
- the "Purchaser" is the person (or persons) who enters into a contract to buy the Property from the Seller;
- a "prospective Purchaser" is anyone considering buying the Property.
- the "Report" is the report, of the kind described in Part 2 of these Terms and Conditions and in the form set out in part 1 of Schedule 1 of the Housing (Scotland) Act 2006 (Prescribed Documents) Regulations 2008;
- the "Seller" is/are the proprietor(s) of the Property;
- the "Surveyor" is the author of the Report on the Property; and

<sup>2</sup> Which shall be in accordance with the current RICS Valuation Standards (the Red Book) and RICS Rules of Conduct.

- the "Surveyors" are the firm or company of which the Surveyor is an employee, director, member or partner (unless the Surveyor is not an employee, director, member or partner, when the "Surveyors" means the Surveyor) whose details are set out at the head of the Report.
- the "Energy Report" is the advice given by the accredited Energy Company, based on information collected by the Surveyor during the Inspection, and also includes an Energy Performance Certificate, in a Government approved format.

#### PART 2 - DESCRIPTION OF THE REPORT

#### 2.1 THE SERVICE

The Single Survey is a Report by an independent Surveyor, prepared in an objective way regarding the condition and value of the Property on the day of the inspection, and who is a member of the Royal Institution of Chartered Surveyors. It includes an Energy Report as required by Statute and this is in the format of the accredited Energy Company. In addition, the Surveyor has agreed to supply a generic Mortgage Valuation Report.

#### 2.2 THE INSPECTION

The Inspection is a general surface examination of those parts of the Property which are accessible: in other words, *visible and readily available for examination from ground and floor levels, without risk of causing damage to the Property or injury to the Surveyor.* 

All references to visual inspection refer to an inspection from within the property at floor level and from ground level within the site and adjoining public areas, without the need to move any obstructions. Any references to left or right are taken facing the front of the property.

The Inspection is carried out with the Seller's permission, without causing damage to the building or contents. Furniture, stored items and insulation are not moved.

Unless identified in the report the Surveyor will assume that no harmful or hazardous materials have been used in the construction. The presence or possible consequences of any site contamination will not be researched.

The Surveyor will not carry out an asbestos inspection, and will not be acting as an asbestos inspector in completing a Single Survey of properties that may fall within the Control of Asbestos in the Workplace Regulations. In the case of flats it will be assumed that there is a duty holder, as defined in the Regulations and that a Register of Asbestos and effective Management Plan is in place, which does not require any expenditure, or pose a significant risk to health. No enquiry of the duty holder will be made.

#### 2.3 THE REPORT

The Report will be prepared by the Surveyor who carried out the property inspection and will describe various aspects of the property as defined by the headings of the Single Survey report with the comments being general and unbiased. The report on the location, style and condition of the property, will be concise and will be restricted to matters that could have a material effect upon value and will omit items that, in the Surveyor's opinion, are not

significant. If certain minor matters are mentioned, it should not be interpreted that the property is free of any other minor defects.

Throughout the report, the following repair categories will be used to give an overall opinion of the state of repair and condition of the property.

- 2.3.1 Category 3: Urgent repairs or replacement are needed now. Failure to deal with them may cause problems to other parts of the property or cause a safety hazard. Estimates for repairs or replacement are needed now.
- 2.3.2 <u>Category 2</u>: Repairs or replacement requiring future attention, but estimates are still advised.
- 2.3.3 Category 1: No immediate action or repair is needed.

**WARNING**: If left unattended, even for a relatively short period, Category 2 repairs can rapidly develop into more serious Category 3 repairs. The existence of Category 2 or Category 3 repairs may have an adverse effect on marketability, value and the sale price ultimately achieved for the property. This is particularly true during slow market conditions when the effect can be considerable.

Parts of the property, which cannot be seen or accessed, will not be reported upon and this will be stated. If the Surveyor suspects that a defect may exist within an unexposed area and which could have a material effect upon the value, he may recommend further investigation by specialist contractors.

#### 2.4 SERVICES

Surveyors are not equipped or qualified to test the services and therefore no comment can be interpreted as implying that the design, installation and function of the services are in accordance/compliance with regulations, safety and efficiency expectations. However, comment is made where there is cause to suspect significant defects or shortcomings with the installations. No tests are made of any services or appliances.

#### 2.5 ACCESSIBILITY

A section is included to help identify the basic information interested parties need to know to decide whether to view a property.

#### 2.6 ENERGY REPORT

A section is included that makes provision for an Energy Report, relative to the property. The Surveyor will collect physical data from the property and provide such data in a format required by an accredited Energy Company. The Surveyor cannot of course accept liability for any advice given by the Energy Company.

#### 2.7 VALUATION AND CONVEYANCER ISSUES

The last section of the Report contains matters considered relevant to the Conveyancer (Solicitor). It also contains the Surveyor's opinion both of the market value of the property and of the re-instatement cost, as defined below.

"Market Value" The estimated amount for which a property should exchange on the date of valuation between a willing buyer and a willing seller in an

arm's-length transaction after proper marketing wherein the parties had each acted knowledgeably, prudently and without compulsion. In arriving at the opinion of the Market Value the Surveyor also makes various standard assumptions covering, for example, vacant possession; tenure and other legal considerations; contamination and hazardous materials; the condition of un-inspected parts; the right to use mains services; and the exclusion of curtains, carpets etc. from the valuation. In the case of flats, the following further assumptions are made that:

- \*There are rights of access and exit over all communal roadways, corridors, stairways etc. and to use communal grounds, parking areas, and other facilities;
- \*There are no particularly troublesome or unusual legal restrictions;
- \*There is no current dispute between the occupiers of the flats or any outstanding claims or losses; and the costs of repairs to the building are shared among the co-proprietors on an equitable basis.

Any additional assumption, or any found not to apply, is reported.

"Re-instatement cost" is an estimate for insurance purposes of the current cost of rebuilding the Property in its present form unless otherwise stated. This includes the cost of rebuilding the garage and permanent outbuildings, site clearance and professional fees, but excludes VAT (except on the fees).

Sellers or prospective Purchasers may consider it prudent to instruct a reinspection and revaluation after a period of 12 weeks (or sooner if appropriate) to reflect changing circumstances in the market and/or in the physical condition of the Property

#### 1. INFORMATION AND SCOPE OF INSPECTION

This section tells you about the type, accommodation, neighbourhood, age and construction of the property. It also tells you about the extent of the inspection and highlights anything that the Surveyor could not inspect.

All references to visual inspection refer to an inspection from within the property without moving any obstructions and externally from ground level within the site and adjoining public areas. Any references to left or right in a description of the exterior of the property refer to the view of someone standing facing that part of the property from the outside.

The inspection is carried out without causing damage to the building or its contents and without endangering the occupiers or the Surveyor. Heavy furniture, stored items and insulation are not moved. Unless identified in the report the Surveyor will assume that no harmful or hazardous materials or techniques have been used in the construction. The presence or possible consequences of any site contamination will not be researched.

Services such as TV/cable connection, internet connection, swimming pools and other leisure facilities will not be inspected or reported on.

Description	The subjects comprise a detached bungalow.
Accommodation	Ground floor- entrance porch, hallway/reception, open plan lounge/dining room, three bedrooms, kitchen, utility area and bathroom with WC.
Gross internal floor area (m2)	155 sq metres approximately.
Neighbourhood and location	The subjects form part of a private residential development, set within the Grange district, on the periphery of Kilmarnock town centre, where surrounding properties in the immediate development are of similar age and style.
	The subjects are located within the vicinity of the Grange/Annanhill campus.
	The property is set at the end of a cul-de-sac.
	Most local amenities and transport links are readily available.
Age	58 years approximately.
Weather	Overcast with occasional showers. Period of mixed weather prior to inspection.
Chimney stacks	Where visible, chimney stacks are of a decorative blockwork design, and brick design, protected at roof level by lead/similar apron flashings.
	No flue linings were inspected or tested.  Visually inspected with the aid of binoculars where required.

Roofing including roof space	The main roof is pitched, timber framed and overlaid in original concrete interlocking tiles.
	Limited inspection of the attic space revealed the structure to be of a timber frame design, insulated at joist level.
	Insulation material, roof design and stored items restricted inspection accordingly.
	The attic space has been mainly floored and is a particularity large area.
	Insulation at joist level is of both foil and quilt design.
	The attics is accessed via a traditional pull down ladder within the utility area.
	Sloping roofs were visually inspected with the aid of binoculars where required.
	Flat roofs were visually inspected from vantage points within the property and where safe and reasonable to do so from a 3m ladder externally. Flat roofs have a limited life and depending on their age and quality of workmanship can fail at any time.
	Roof spaces were visually inspected and were entered where there was safe and reasonable access, normally defined as being from a 3m ladder within the property. If this is not possible, then physical access to the roof space may be taken by other means if the Surveyor deems it safe and reasonable to do so.
	Roofs are prone to water penetration during adverse weather but it is not always possible for surveyors to identify this likelihood in good or dry weather. All roofs should be inspected and repaired by reputable tradesmen on an annual basis and especially after storms.
Rainwater fittings	Rainwater fittings are of a PVC style.
	Visually inspected with the aid of binoculars where required.
Main walls	The main outer walls appear to be of brick and blockwork construction, with decorative blockwork outer leaf finishes and areas of roughcast/render thereafter.
	Visually inspected with the aid of binoculars where required. Foundations and concealed parts were not exposed or inspected.

Windows, external doors and joinery  Windows are predominately of replacement double glazed PVC framed style.  A single glazed window unit was noted within the bathroom.  Main entrance at front is double glazed and PVC framed, with screens to side.  Rear entrance door is PVC clad and part glazed.  External and roffline joinery is predominately of low maintenance of PVC.  PVC weatherboard detail noted at left hand gable upper wall.  Internal and external doors were opened and closed where keys were available.  Random windows were opened and closed where possible.  Doors and windows were not forced open.  External decorations  Areas of painted external render were noted.  Visually inspected.  Conservatories / porches  No conservatories or porches.  Communal areas  Mo internal communal circulation areas.  Garages and permanent outbuildings  There is a single car detached garage of brick construction, rendered externally and overlaid in a flat felt/similar roof covering.  Roller electric vehicular door to front, with timber clad rear entrance door and a window unit.  Limited internal inspections were available.  Visually inspected.  Outside areas and boundaries  The subjects incorporate a generous elevated plot, with tarmac entrance driveway.  The property incorporates garden areas to front, side and rear, predominately defined by areas of brick and blockwork walling, retaining in part.  Grounds are overlaid in areas of extensive lawn and concrete hardstandings, split level.  Some decorative stone borders and low level walling exists within the feu. A range of trees, shrubs and bushes were noted.  There is a fish pond set at side grounds.  A vehicular access lane also exists outwith rear boundary. We have not inspected this access.		
Main entrance at front is double glazed and PVC framed, with screens to side.  Rear entrance door is PVC clad and part glazed.  External and roofline joinery is predominately of low maintenance of PVC. PVC weatherboard detail noted at left hand gable upper wall.  Internal and external doors were opened and closed where keys were available.  Random windows were opened and closed where possible.  Doors and windows were not forced open.  External decorations  Areas of painted external render were noted.  Visually inspected.  Conservatories / porches  No conservatories or porches.  Communal areas  No internal communal circulation areas.  Garages and permanent outbuildings  There is a single car detached garage of brick construction, rendered externally and overlaid in a flat fell/similar roof covering.  Roller electric vehicular door to front, with timber clad rear entrance door and a window unit.  Limited internal inspections were available.  Visually inspected.  Outside areas and boundaries  The subjects incorporate a generous elevated plot, with tarmac entrance driveway.  The property incorporates garden areas to front, side and rear, predominately defined by areas of brick and blockwork walling, retaining in part.  Grounds are overlaid in areas of extensive lawn and concrete hardstandings, split level.  Some decorative stone borders and low level walling exists within the feu.  A range of trees, shrubs and bushes were noted.  There is a fish pond set at side grounds.  A vehicular access lane also exists outwith rear boundary. We have not inspected this area.	•	
side. Rear entrance door is PVC clad and part glazed. External and roofline joinery is predominately of low maintenance of PVC. PVC weatherboard detail noted at left hand gable upper wall.  Internal and external doors were opened and closed where keys were available.  Random windows were opened and closed where possible.  Doors and windows were not forced open.  External decorations  Areas of painted external render were noted.  Visually inspected.  Conservatories / porches  No conservatories or porches.  Communal areas  No internal communal circulation areas.  There is a single car detached garage of brick construction, rendered externally and overlaid in a flat fell/similar roof covering.  Roller electric vehicular door to front, with timber clad rear entrance door and a window unit.  Limited internal inspections were available.  Visually inspected.  Outside areas and boundaries  The subjects incorporate a generous elevated plot, with tarmac entrance driveway.  The property incorporates garden areas to front, side and rear, predominately defined by areas of brick and blockwork walling, retaining in part.  Grounds are overlaid in areas of extensive lawn and concrete hardstandings, split level.  Some decorative stone borders and low level walling exists within the feu.  A range of trees, shrubs and bushes were noted.  There is a fish pond set at side grounds.  A vehicular access lane also exists outwith rear boundary. We have not inspected this area.		A single glazed window unit was noted within the bathroom.
External and roofline joinery is predominately of low maintenance of PVC. PVC weatherboard detail noted at left hand gable upper wall.  Internal and external doors were opened and closed where keys were available.  Random windows were opened and closed where possible.  Doors and windows were not forced open.  External decorations  Areas of painted external render were noted.  Visually inspected.  Conservatories / porches  No conservatories or porches.  Communal areas  No internal communal circulation areas.  There is a single car detached garage of brick construction, rendered externally and overlaid in a flat felt/similar roof covering.  Roller electric vehicular door to front, with timber clad rear entrance door and a window unit.  Limited internal inspections were available.  Visually inspected.  Outside areas and boundaries  The subjects incorporate a generous elevated plot, with tarmac entrance driveway.  The property incorporates garden areas to front, side and rear, predominately defined by areas of brick and blockwork walling, retaining in part.  Grounds are overlaid in areas of extensive lawn and concrete hardstandings, split level.  Some decorative stone borders and low level walling exists within the feu.  A range of trees, shrubs and bushes were noted.  There is a fish pond set at side grounds.  A vehicular access lane also exists outwith rear boundary. We have not inspected this area.		· · · · · · · · · · · · · · · · · · ·
PVC weatherboard detail noted at left hand gable upper wall.  Internal and external doors were opened and closed where keys were available.  Random windows were opened and closed where possible.  Doors and windows were not forced open.  External decorations  Areas of painted external render were noted.  Visually inspected.  Conservatories / porches  No conservatories or porches.  Communal areas  Garages and permanent outbuildings  There is a single car detached garage of brick construction, rendered externally and overlaid in a flat felt/similar roof covering.  Roller electric vehicular door to front, with timber clad rear entrance door and a window unit.  Limited internal inspections were available.  Visually inspected.  Outside areas and boundaries  The subjects incorporate a generous elevated plot, with tarmac entrance driveway.  The property incorporates garden areas to front, side and rear, predominately defined by areas of brick and blockwork walling, retaining in part.  Grounds are overlaid in areas of extensive lawn and concrete hardstandings, split level.  Some decorative stone borders and low level walling exists within the feu.  A range of trees, shrubs and bushes were noted.  There is a fish pond set at side grounds.  A vehicular access lane also exists outwith rear boundary. We have not inspected this area.		Rear entrance door is PVC clad and part glazed.
Internal and external doors were opened and closed where keys were available.  Random windows were opened and closed where possible.  Doors and windows were not forced open.  External decorations  Areas of painted external render were noted.  Visually inspected.  Conservatories / porches  No conservatories or porches.  Communal areas  Garages and permanent outbuildings  There is a single car detached garage of brick construction, rendered externally and overlaid in a flat felt/similar roof covering.  Roller electric vehicular door to front, with timber clad rear entrance door and a window unit.  Limited internal inspections were available.  Visually inspected.  Outside areas and boundaries  The subjects incorporate a generous elevated plot, with tarmac entrance driveway.  The property incorporates garden areas to front, side and rear, predominately defined by areas of brick and blockwork walling, retaining in part.  Grounds are overlaid in areas of extensive lawn and concrete hardstandings, split level.  Some decorative stone borders and low level walling exists within the feu.  A range of trees, shrubs and bushes were noted.  There is a fish pond set at side grounds.  A vehicular access lane also exists outwith rear boundary. We have not inspected this area.		External and roofline joinery is predominately of low maintenance of PVC.
were available. Random windows were opened and closed where possible. Doors and windows were not forced open.  External decorations Areas of painted external render were noted. Visually inspected.  Conservatories / porches No conservatories or porches.  Communal areas No internal communal circulation areas.  Garages and permanent outbuildings There is a single car detached garage of brick construction, rendered externally and overlaid in a flat felt/similar roof covering. Roller electric vehicular door to front, with timber clad rear entrance door and a window unit. Limited internal inspections were available. Visually inspected.  Outside areas and boundaries  The subjects incorporate a generous elevated plot, with tarmac entrance driveway. The property incorporates garden areas to front, side and rear, predominately defined by areas of brick and blockwork walling, retaining in part.  Grounds are overlaid in areas of extensive lawn and concrete hardstandings, split level. Some decorative stone borders and low level walling exists within the feu. A range of trees, shrubs and bushes were noted. There is a fish pond set at side grounds. A vehicular access lane also exists outwith rear boundary. We have not inspected this area.		PVC weatherboard detail noted at left hand gable upper wall.
External decorations  Areas of painted external render were noted.  Visually inspected.  No conservatories or porches.  Communal areas  No internal communal circulation areas.  Garages and permanent outbuildings  There is a single car detached garage of brick construction, rendered externally and overlaid in a flat felt/similar roof covering.  Roller electric vehicular door to front, with timber clad rear entrance door and a window unit.  Limited internal inspections were available.  Visually inspected.  Outside areas and boundaries  The subjects incorporate a generous elevated plot, with tarmac entrance driveway.  The property incorporates garden areas to front, side and rear, predominately defined by areas of brick and blockwork walling, retaining in part.  Grounds are overlaid in areas of extensive lawn and concrete hardstandings, split level.  Some decorative stone borders and low level walling exists within the feu. A range of trees, shrubs and bushes were noted.  There is a fish pond set at side grounds.  A vehicular access lane also exists outwith rear boundary. We have not inspected this area.		
External decorations  Areas of painted external render were noted.  Visually inspected.  No conservatories or porches.  Communal areas  No internal communal circulation areas.  Garages and permanent outbuildings  There is a single car detached garage of brick construction, rendered externally and overlaid in a flat felt/similar roof covering.  Roller electric vehicular door to front, with timber clad rear entrance door and a window unit.  Limited internal inspections were available.  Visually inspected.  Outside areas and boundaries  The subjects incorporate a generous elevated plot, with tarmac entrance driveway.  The property incorporates garden areas to front, side and rear, predominately defined by areas of brick and blockwork walling, retaining in part.  Grounds are overlaid in areas of extensive lawn and concrete hardstandings, split level.  Some decorative stone borders and low level walling exists within the feu.  A range of trees, shrubs and bushes were noted.  There is a fish pond set at side grounds.  A vehicular access lane also exists outwith rear boundary. We have not inspected this area.		Random windows were opened and closed where possible.
Conservatories / porches  No conservatories or porches.  Communal areas  No internal communal circulation areas.  Garages and permanent outbuildings  There is a single car detached garage of brick construction, rendered externally and overlaid in a flat felt/similar roof covering.  Roller electric vehicular door to front, with timber clad rear entrance door and a window unit.  Limited internal inspections were available.  Visually inspected.  Outside areas and boundaries  The subjects incorporate a generous elevated plot, with tarmac entrance driveway.  The property incorporates garden areas to front, side and rear, predominately defined by areas of brick and blockwork walling, retaining in part.  Grounds are overlaid in areas of extensive lawn and concrete hardstandings, split level.  Some decorative stone borders and low level walling exists within the feu.  A range of trees, shrubs and bushes were noted.  There is a fish pond set at side grounds.  A vehicular access lane also exists outwith rear boundary. We have not inspected this area.		Doors and windows were not forced open.
Conservatories / porches  No internal communal circulation areas.  Garages and permanent outbuildings  There is a single car detached garage of brick construction, rendered externally and overlaid in a flat felt/similar roof covering.  Roller electric vehicular door to front, with timber clad rear entrance door and a window unit.  Limited internal inspections were available.  Visually inspected.  Outside areas and boundaries  The subjects incorporate a generous elevated plot, with tarmac entrance driveway.  The property incorporates garden areas to front, side and rear, predominately defined by areas of brick and blockwork walling, retaining in part.  Grounds are overlaid in areas of extensive lawn and concrete hardstandings, split level.  Some decorative stone borders and low level walling exists within the feu.  A range of trees, shrubs and bushes were noted.  There is a fish pond set at side grounds.  A vehicular access lane also exists outwith rear boundary. We have not inspected this area.	External decorations	Areas of painted external render were noted.
Communal areas  No internal communal circulation areas.  There is a single car detached garage of brick construction, rendered externally and overlaid in a flat felt/similar roof covering.  Roller electric vehicular door to front, with timber clad rear entrance door and a window unit.  Limited internal inspections were available.  Visually inspected.  Outside areas and boundaries  The subjects incorporate a generous elevated plot, with tarmac entrance driveway.  The property incorporates garden areas to front, side and rear, predominately defined by areas of brick and blockwork walling, retaining in part.  Grounds are overlaid in areas of extensive lawn and concrete hardstandings, split level.  Some decorative stone borders and low level walling exists within the feu.  A range of trees, shrubs and bushes were noted.  There is a fish pond set at side grounds.  A vehicular access lane also exists outwith rear boundary. We have not inspected this area.		Visually inspected.
Garages and permanent outbuildings  There is a single car detached garage of brick construction, rendered externally and overlaid in a flat felt/similar roof covering.  Roller electric vehicular door to front, with timber clad rear entrance door and a window unit.  Limited internal inspections were available.  Visually inspected.  Outside areas and boundaries  The subjects incorporate a generous elevated plot, with tarmac entrance driveway.  The property incorporates garden areas to front, side and rear, predominately defined by areas of brick and blockwork walling, retaining in part.  Grounds are overlaid in areas of extensive lawn and concrete hardstandings, split level.  Some decorative stone borders and low level walling exists within the feu.  A range of trees, shrubs and bushes were noted.  There is a fish pond set at side grounds.  A vehicular access lane also exists outwith rear boundary. We have not inspected this area.	Conservatories / porches	No conservatories or porches.
outbuildings  externally and overlaid in a flat felt/similar roof covering.  Roller electric vehicular door to front, with timber clad rear entrance door and a window unit.  Limited internal inspections were available.  Visually inspected.  Outside areas and boundaries  The subjects incorporate a generous elevated plot, with tarmac entrance driveway.  The property incorporates garden areas to front, side and rear, predominately defined by areas of brick and blockwork walling, retaining in part.  Grounds are overlaid in areas of extensive lawn and concrete hardstandings, split level.  Some decorative stone borders and low level walling exists within the feu.  A range of trees, shrubs and bushes were noted.  There is a fish pond set at side grounds.  A vehicular access lane also exists outwith rear boundary. We have not inspected this area.	Communal areas	No internal communal circulation areas.
and a window unit.  Limited internal inspections were available.  Visually inspected.  Outside areas and boundaries  The subjects incorporate a generous elevated plot, with tarmac entrance driveway.  The property incorporates garden areas to front, side and rear, predominately defined by areas of brick and blockwork walling, retaining in part.  Grounds are overlaid in areas of extensive lawn and concrete hardstandings, split level.  Some decorative stone borders and low level walling exists within the feu.  A range of trees, shrubs and bushes were noted.  There is a fish pond set at side grounds.  A vehicular access lane also exists outwith rear boundary. We have not inspected this area.		
Outside areas and boundaries  The subjects incorporate a generous elevated plot, with tarmac entrance driveway.  The property incorporates garden areas to front, side and rear, predominately defined by areas of brick and blockwork walling, retaining in part.  Grounds are overlaid in areas of extensive lawn and concrete hardstandings, split level.  Some decorative stone borders and low level walling exists within the feu.  A range of trees, shrubs and bushes were noted.  There is a fish pond set at side grounds.  A vehicular access lane also exists outwith rear boundary. We have not inspected this area.		
Outside areas and boundaries  The subjects incorporate a generous elevated plot, with tarmac entrance driveway.  The property incorporates garden areas to front, side and rear, predominately defined by areas of brick and blockwork walling, retaining in part.  Grounds are overlaid in areas of extensive lawn and concrete hardstandings, split level.  Some decorative stone borders and low level walling exists within the feu.  A range of trees, shrubs and bushes were noted.  There is a fish pond set at side grounds.  A vehicular access lane also exists outwith rear boundary. We have not inspected this area.		Limited internal inspections were available.
boundaries  driveway.  The property incorporates garden areas to front, side and rear, predominately defined by areas of brick and blockwork walling, retaining in part.  Grounds are overlaid in areas of extensive lawn and concrete hardstandings, split level.  Some decorative stone borders and low level walling exists within the feu.  A range of trees, shrubs and bushes were noted.  There is a fish pond set at side grounds.  A vehicular access lane also exists outwith rear boundary. We have not inspected this area.		Visually inspected.
predominately defined by areas of brick and blockwork walling, retaining in part.  Grounds are overlaid in areas of extensive lawn and concrete hardstandings, split level.  Some decorative stone borders and low level walling exists within the feu. A range of trees, shrubs and bushes were noted.  There is a fish pond set at side grounds.  A vehicular access lane also exists outwith rear boundary. We have not inspected this area.		, , ,
hardstandings, split level.  Some decorative stone borders and low level walling exists within the feu.  A range of trees, shrubs and bushes were noted.  There is a fish pond set at side grounds.  A vehicular access lane also exists outwith rear boundary. We have not inspected this area.		predominately defined by areas of brick and blockwork walling, retaining
A range of trees, shrubs and bushes were noted.  There is a fish pond set at side grounds.  A vehicular access lane also exists outwith rear boundary. We have not inspected this area.		
There is a fish pond set at side grounds.  A vehicular access lane also exists outwith rear boundary. We have not inspected this area.		Some decorative stone borders and low level walling exists within the feu.
A vehicular access lane also exists outwith rear boundary. We have not inspected this area.		A range of trees, shrubs and bushes were noted.
inspected this area.		There is a fish pond set at side grounds.
Visually improved		•
visually inspected.		Visually inspected.

Ceilings	Ceilings are of plasterboard design, finished with timber boarding, together with a number of polystyrene finishes and linings.  Visually inspected from floor level.
Internal walls	Internal walls are predominately plastered hard with a number of plasterboard linings and partitions thereafter.
	Visually inspected from floor level.
	Using a moisture meter, walls were randomly tested for dampness where considered appropriate.
Floors including sub floors	Flooring is of suspended timber/similar design throughout, overlaid in a mixture of fixed coverings.
	No sub floor inspections were available.
	Surfaces of exposed floors were visually inspected. No carpets or floor coverings were lifted.
	Sub-floor areas were inspected only to the extent visible from a readily accessible and unfixed hatch by way of an inverted "head and shoulders" inspection at the access point.
	Physical access to the sub floor area may be taken if the Surveyor deems it is safe and reasonable to do so, and subject to a minimum clearance of 1m between the underside of floor joists and the solum as determined from the access hatch.
Internal joinery and kitchen	Internal joinery and door surrounds are of a traditional timber style.
fittings	Kitchen and utility fittings comprise a mid age range of wall and base mounted units with a stainless steel sink within kitchen and a ceramic sink within utility area.
	No comment can be made that internal glazing panels are of toughened or safety glass.
	Built-in cupboards were looked into but no stored items were moved.
	Kitchen units were visually inspected excluding appliances.
Chimney breasts and	There is an open fire within the lounge - no tests were carried out.
fireplaces	Visually inspected. No testing of the flues or fittings was carried out.
Internal decorations	Paper, emulsion and tile finishes.
	Visually inspected.
Cellars	There are no cellars pertaining to the subjects.

Electricity	Mains electricity supply.
	The electrical fuse box features circuit breaker fuses and where visible exposed wiring is encased in both PVC and rubber connected to 13 amp power points, some of which are mixed style.
	Accessible parts of the wiring were visually inspected without removing fittings. No tests whatsoever were carried out to the system or appliances.
	Visual inspection does not assess any services to make sure they work properly and efficiently and meet modern standards. If any services are turned off, the Surveyor will state that in the report and will not turn them on.
Gas	Mains gas supply.
	Accessible parts of the system were visually inspected without removing fittings. No tests whatsoever were carried out to the system or appliances.
	Visual inspection does not assess any services to make sure they work properly and efficiently and meet modern standards. If any services are turned off, the Surveyor will state that in the report and will not turn them on.
Water, plumbing and	Mains water supply.
bathroom fittings	Plumbing where visible is of copper and PVC style.
	Sanitary fittings to the bathroom incorporates an older style four piece suite including WC and bath.
	Visual inspection of the accessible pipework, water tanks, cylinders and fittings without removing any insulation.
	No tests whatsoever were carried out to the system or appliances.
	Concealed areas around baths and shower trays cannot be inspected however water spillage over a period of time can result in unexpected defects to hidden parts of the building fabric.
Heating and hot water	Space heating and hot water is provided via a wall mounted gas fired, modern combination boiler located within the attic space. This serves water filled radiators to the main apartments.
	The heating system was not in operation at the time of inspection.
	Accessible parts of the system were visually inspected apart from communal systems, which were not inspected.
	No tests whatsoever were carried out to the system or appliances.
Drainage	The drainage system was not inspected or tested.
	Drainage covers etc were not lifted.
	Neither drains nor drainage systems were tested.

## Fire, smoke and burglar alarms

A number of ceiling mounted smoke detectors noted, however improvement should be carried out in line with regulations in force.

Visually inspected.

No test whatsoever were carried out to any systems or appliances.

There is now a requirement in place for compliant interlinked fire, smoke and heat detectors in residential properties. The new fire smoke and alarm standard came into force in Scotland in February 2022, requiring a smoke alarm to be installed in the room most frequently used for living purposes and in every circulation space on each floor. A heat alarm also requires to be installed in each kitchen. The alarms need to be ceiling mounted and interlinked. Where there is a carbon fuelled appliance such as a boiler, open fire or wood burner etc. a carbon monoxide detector is also required.

The surveyor will only comment on the presence of a smoke detector etc. but will not test them, ascertain if they are in working order, interlinked and / or fully compliant with the fire and smoke alarm standard that was introduced in 2022.

We have for the purposes of the report, assumed the system is fully compliant, if not then the appropriate compliant system will required to be installed prior to sale. This of course should be confirmed by your legal advisor.

## Any additional limits to inspection

No access was gained above ceiling linings or behind fixed timber goods or sanitary ware.

We have not tested all window/doors and associated handles to avoid excessive physical contact.

We have not tested any elements of the electrical, heating and plumbing system and it would be prudent to do so prior to purchase.

No furniture, fixtures/fittings or breakable items were moved during the course of our inspection. It would be prudent to check behind/under prior to purchase.

Due to ever changing climate conditions, it would therefore be prudent to conduct appropriate background checks with regard to potential flood risks in and around the area, by reference to SEPA flood map/similar.

Potential purchasers should satisfy themselves with regard to Fire Safety regulations and fire escape arrangements pertaining to the subject property, prior to purchase.

We have not inspected both sides of all boundary walling, externally.

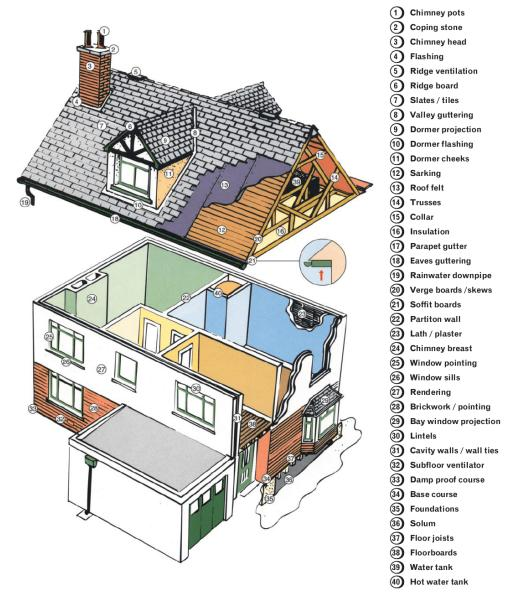
Limited attic space inspections available.

Limited garage inspections were also available.

An inspection for Japanese Knotweed was not carried out. This is a plant which is subject to control regulation, is considered to be invasive and one which can render a property unsuitable for some mortgage lenders. It is therefore assumed that there is no Japanese Knotweed within the boundaries of the property or its neighbouring property. Identification of Japanese Knotweed is best undertaken by a specialist contractor. If it exists removal must be undertaken in a controlled manner by specialist contractors. This can prove to be expensive.

Normal maintenance is not treated as a repair for the purposes of the Single Survey. When a category 1 rating is provided this means the property must continue to be maintained in the normal way.

#### Sectional Diagram showing elements of a typical house



Reference may be made in this report to some or all of the above component parts of the property. This diagram may assist you in locating and understanding these items.

#### 2. CONDITION

This section identifies problems and tells you about the urgency of any repairs by using one of the above 3 categories:

Category 3	Category 2	Category 1
to other parts of the property or cause a safety	Repairs or replacement requiring future attention, but estimates are still advised.	No immediate action or repair is needed.

Structural movement		
Repair category:		
Notes:	No significant evidence of settlement ot movement nortes	

Dampness, rot and infestation		
Repair category:	2	
Notes:	Scattered woodworm boreholes were noted within the attic space. In the absence of valid guarantees for previous treatment works, further advice should be obtained via a reputable timber and damp specialist.	
	Woodworm infestation was also noted to a free standing stick, located within an electrical cupboard within entrance porch.	

Chimney stacks	
Repair category:	2
Notes:	Chimney stacks display weathering and wear and tear, together with pockets of frost action.
	Routine maintenance expenditures should be anticipated.

Category 3	Category 2	Category 1
to other parts of the property or cause a safety	Repairs or replacement requiring future attention, but estimates are still advised.	No immediate action or repair is needed.

Roofing including roof space	
Repair category:	2
Notes:	Roof tiling appears to be in generally fair condition, however incorporates weathered and worn tiling.
	Evidence of past ridge repairs were noted.
	Some loose and misaligned PVC verge details were noted.
	Localised staining was evident within accessible attic space areas.
	Routine maintenance expenditures should be anticipated, naturally increasing overtime.
	Some stained masonry was noted to the chimney breast within attic space.

Rainwater fittings	
Repair category:	
Notes:	General wear and tear noted to joints and junctions, within the limitations of our inspection.

Main walls	
Repair category:	2
Notes:	The outer walls were found to be generally neat and tidy however display a degree of weathering and wear and tear.
	One or two cracked window sills were noted.
	Furthermore render at front elevation is bossed.
	A degree of current maintenance /repair is therefore required.

Category 3	Category 2	Category 1
	Repairs or replacement requiring future attention, but estimates are still advised.	No immediate action or repair is needed.

Windows, external doors and joinery	
Repair category:	2
Notes:	Window are of mid age design and display wear and tear to handles, hinges and operating mechanisms, where tested at random locations.
	Some cracked and misaligned external PVC window surrounds were noted, together with worn and cracked mastic sealant.
	Windows and doors would benefit from a degree of selective upgrade.

External decorations	
Repair category:	
Notes:	The property was found to be in generally good external decorative order, subject to some recent paintwork.

Conservatories / porches	
Repair category:	
Notes:	No conservatories or porches.

Communal areas	
Repair category:	
Notes:	No internal communal circulation areas.

Garages and permanent outbuildings	
Repair category:	2
Notes:	Weathering and wear and tear noted throughout the external garage structure, which also incorporates some and worn render. Flat roof coverings have a more limited lifespan.
	A degree of wear and tear was noted to vehicular entrance door and rear pedestrian door and window.
	Older style electrical installation noted, with some exposed wiring evident. We are unaware if these wires and cables are live. Advice should be obtained via a reputable and qualified electrician.

Category 3	Category 2	Category 1
to other parts of the property or cause a safety	Repairs or replacement requiring future attention, but estimates are still advised.	No immediate action or repair is needed.

Outside areas and boundaries	
Repair category:	2
Notes:	Whilst the garden grounds were found to be generally well presented, and tended, some leaning damaged and defective boundary walling was noted, which requires current repair. Cost estimates should be obtained via a reputable building contractor. Failure to do so may lead additional defects.
	Liability for maintenance of boundary walling should be confirmed by reference to title deeds.
	Areas of frost damage and undulation/misalignment were noted to tarmac entrance driveway. Furthermore, some cracked and off level hardstandings were noted at side and rear garden grounds, which require localised repair.
	Shrubs, trees and bushes should be tended annually.
	A fish pond exists within rear grounds and should children or pets be present edge protection should be installed.

Ceilings	
Repair category:	2
Notes:	Some worn plasterwork and finishes were noted to ceilings and polystyrene tiles should be removed as they can represent a fire accelerant.

Internal walls	
Repair category:	
Notes:	General plaster wear and tear noted.

Floors including sub-floors	
Repair category:	
Notes:	Weight testing of flooring at various points throughout the property proved it to be generally level.

Category 3	Category 2	Category 1
to other parts of the property or cause a safety	Repairs or replacement requiring future attention, but estimates are still advised.	No immediate action or repair is needed.

Internal joinery and kitchen fittings	
Repair category:	2
Notes:	Some missing and loose cupboard doors and utility unit doors were noted.
	High levels of wear and tear were noted to the kitchen and utility area and sanitary fittings. Potential purchasers may wish to upgrade.

Chimney breasts and fireplaces	
Repair category:	
Notes:	Moisture meter readings taken within the lounge were found to be within a tolerable limit.
	Should the appliance be required for use, servicing should be carried out.

Internal decorations	
Repair category:	2
Notes:	Decoration is of an older and traditional style, and is worn/faded at a number of locations.
	Some loose tiling was also evident.
	The property would benefit from comprehensive decoration.

Cellars	
Repair category:	
Notes:	There are no cellars pertaining to the subjects.

Category 3	Category 2	Category 1
to other parts of the property or cause a safety	Repairs or replacement requiring future attention, but estimates are still advised.	No immediate action or repair is needed.

Electricity	
Repair category:	2
Notes:	Mixed age and style electrical installation noted. It is appreciated that the system incorporates circuit breaker arrangements.
	Precautionary advice should be obtained via reputable and qualified electrician.

Gas	
Repair category:	
Notes:	No evidence is available to confirm recent testing or servicing. Failure to test the service regularly increases safety risks. Ideally a current test certificate should be made available.

Water, plumbing and bathroom fittings	
Repair category:	2
Notes:	Older style sanitary fittings noted to the bathroom, displaying high levels of user wear and tear.
	Some slightly loose flooring was noted behind WC, however fixed flooring prevented testing.
	Potential purchasers may wish to budget for upgrade.

Heating and hot water	
Repair category:	
Notes:	Modern and recently installed central heating boiler noted.
	Any supporting service/warranty documentation should be made available.
	General wear and, tear noted to radiators and valves thereafter.

Category 3	Category 2	Category 1
to other parts of the property or cause a safety	Repairs or replacement requiring future attention, but estimates are still advised.	No immediate action or repair is needed.

Drainage	
Repair category:	1
Notes:	The drainage system was not inspected or tested.

Set out below is a summary of the condition of the property which is provided for reference only. You should refer to the comments above for detailed information.

Structural movement	1
Dampness, rot and infestation	2
Chimney stacks	2
Roofing including roof space	2
Rainwater fittings	1
Main walls	2
Windows, external doors and joinery	2
External decorations	1
Conservatories / porches	
Communal areas	
Garages and permanent outbuildings	2
Outside areas and boundaries	2
Ceilings	2
Internal walls	1
Floors including sub-floors	1
Internal joinery and kitchen fittings	2
Chimney breasts and fireplaces	1
Internal decorations	2
Cellars	
Electricity	2
Gas	1
Water, plumbing and bathroom fittings	2
Heating and hot water	1
Drainage	1

#### Remember

The cost of repairs may influence the amount someone is prepared to pay for the property. We recommend that relevant estimates and reports are obtained in your own name.

### Warning

If left unattended, even for a relatively short period, Category 2 repairs can rapidly develop into more serious Category 3 repairs. The existence of Category 2 or Category 3 repairs may have an adverse effect on marketability, value and the sale price ultimately achieved for the property. This is particularly true during slow market conditions where the effect can be considerable.

#### 3. ACCESSIBILITY INFORMATION

#### **Guidance Notes on Accessibility Information**

Three steps or fewer to a main entrance door of the property: In flatted developments the 'main entrance' would be the flat's own entrance door, not the external door to the communal stair. The 'three steps or fewer' are counted from external ground level to the flat's entrance door. Where a lift is present, the count is based on the number of steps climbed when using the lift.

<u>Unrestricted parking within 25 metres:</u> For this purpose, 'Unrestricted parking' includes parking available by means of a parking permit. Restricted parking includes parking that is subject to parking restrictions, as indicated by the presence of solid yellow, red or white lines at the edge of the road or by a parking control sign, parking meters or other coinoperated machines.

1. Which floor(s) is the living accommodation on?	Ground
2. Are there three steps or fewer to a main entrance door of the property?	[ ]YES [x]NO
3. Is there a lift to the main entrance door of the property?	[ ]YES [x]NO
4. Are all door openings greater than 750mm?	[ ]YES [x]NO
5. Is there a toilet on the same level as the living room and kitchen?	[x]YES [ ]NO
6. Is there a toilet on the same level as a bedroom?	[x]YES [ ]NO
7. Are all rooms on the same level with no internal steps or stairs?	[x]YES [ ]NO
8. Is there unrestricted parking within 25 metres of an entrance door to the building?	[x]YES [ ]NO

#### 4. VALUATION AND CONVEYANCER ISSUES

This section highlights information that should be checked with a solicitor or licensed conveyancer. It also gives an opinion of market value and an estimated re-instatement cost for insurance purposes.

#### Matters for a solicitor or licensed conveyancer

No obvious recent alterations or extensions.

Confirm the exact extent of garden grounds and boundaries, together with maintenance liabilities, by reference to title deeds.

It should be confirmed that the rear access roadway is not a maintenance liability of subject property.

Liability for maintenance of boundary walling should be confirmed by reference to titel deeds.

Where items of maintenance or repair have been identified, the purchaser should satisfy themselves as to the costs and implications of these issues prior to making an offer to purchase.

The property is in an area of known past Coal Mining activity and it would be prudent to obtain a report in this regard prior to purchase.

#### Estimated re-instatement cost (£) for insurance purposes

425000

Four hundred and twenty five thousand pounds

#### Valuation (£) and market comments

265.000

Taking current market conditions into account together with points detailed within our report we are of the opinion that the current market value of the heritable property is fairly stated in the capital sum of TWO HUNDRED AND SIXTY FIVE THOUSAND POUNDS.

Report author:	Nick Davis, MSc MRICS			
Company name:	Kilmarnock - Allied Surveyors Scotland Ltd			
Address:	91 John Finnie Street Kilmarnock KA1 1BG			
Signed:	Electronically Signed: 288948-7e8020c8-175a			
Date of report:	05/06/2025			

# MORTGAGE VALUATION **REPORT**

Includes a market valuation of the property.





Mortgage Valuation Report				
Property:	10 Alder Place Kilmarnock	Executry of M	Ir. Robert McKay	
	KA1 2HR	Tenure: Owne	ership	
Date of Inspection:	05/06/2025	Reference:	MA/0795	

This report has been prepared as part of the seller's instructions to carry out a Single Survey on the property referred to above. The purpose of this report is to summarise the Single Survey for the purpose of advising a potential lender on the suitability of the property for mortgage purposes. The decision as to whether mortgage finance will be provided is entirely a matter for the lender. You should not rely on this report in making your decision to purchase but consider all the documents provided in the Home Report. Your attention is drawn to the additional comments elsewhere within the report which set out the extent and limitations of the service provided. This report should be read in conjunction with the Single Survey Terms and Conditions (with MVR). In accordance with RICS Valuation – Global Standards 2017 this report is for the use of the party to whom it is addressed or their named client or their nominated lender. No responsibility is accepted to any third party for the whole or any part of the reports contents. Neither the whole or any part of this report may be included in any document, circular or statement without prior approval in writing from the surveyor.

#### 1.0 LOCATION

The subjects form part of a private residential development, set within the Grange district, on the periphery of Kilmarnock town centre, where surrounding properties in the immediate development are of similar age and style.

The subjects are located within the vicinity of the Grange/Annanhill campus.

The property is set at the end of a cul-de-sac.

Most local amenities and transport links are readily available.

None.

Most local amenities and transport links are readily available.								
2.0	DESCRIPTIO	2.1 Age: 58 years approximately.						
The subjects	The subjects comprise a detached bungalow.							
3.0	CONSTRUC	TION						
The outer wa	lls are of brick	cavity design.	The roof is pito	hed, timber fra	med and tiled	•		
4.0	ACCOMMOD	DATION						
	Ground floor- entrance porch, hallway/reception, open plan lounge/dining room, three bedrooms, kitchen, utility area and bathroom with WC.					chen, utility		
5.0	SERVICES (I	No tests have	been applied	to any of the	services)			
Water:	Mains	Electricity:	Electricity: Mains Gas: Mains Drainage: Mains					
<b>Central Heat</b>	ing:	Gas fired to steel radiators.						
6.0 OUTBUILDINGS								
Garage:	ge: Single car detached garage.							

Others:

7.0	GENERAL CONDITION - A building survey has not been carried out, nor has any inspection been made of any woodwork, services or other parts of the property which were covered, unexposed or inaccessible. The report cannot therefore confirm that such parts of the property are free from defect. Failure to rectify defects, particularly involving water penetration may result in further and more serious defects arising. Where defects exist and where remedial work is necessary, prospective purchasers are advised to seek accurate estimates and costings from appropriate
	Contractors or Specialists before proceeding with the purchase. Generally we will not test or report on boundary walls, fences, outbuildings, radon gas or site contamination.

In general terms the subjects have been adequately maintained with regards to age and style. Points noted are considered commensurate with a property of this age and type capable of remedy in the course of routine maintenance.

Whilst the garden grounds were found to be generally well presented, and tended, some leaning damaged and defective boundary walling was noted, which requires current repair. Cost estimates should be obtained via a reputable building contractor. Failure to do so may lead additional defects.

Liability for maintenance of boundary walling should be confirmed by reference to title deeds.

Areas of frost damage and undulation/misalignment were noted to tarmac entrance driveway. Furthermore, some cracked and off level hardstandings were noted at side and rear garden grounds, which require localised repair.

Shrubs, trees and bushes should be tended annually.

A fish pond exists within rear grounds and should children or pets be present edge protection should be installed. Window are of mid age design and display wear and tear to handles, hinges and operating mechanisms, where tested at random locations.

Some cracked and misaligned external PVC window surrounds were noted, together with worn and cracked mastic sealant.

Windows and doors would benefit from a degree of selective upgrade.

Scattered woodworm boreholes were noted within the attic space. In the absence of valid guarantees for previous treatment works, further advice should be obtained via a reputable timber and damp specialist.

Woodworm infestation was also noted to a free standing stick, located within an electrical cupboard within entrance porch.

Some missing and loose cupboard doors and utility unit doors were noted.

High levels of wear and tear were noted to the kitchen and utility area and sanitary fittings. Potential purchasers may wish to upgrade.

may wish to u	pgrade.					
8.0	ESSENTIAL REPAIR WORK (as a condition of any mortgage or, to preserve the condition of the property)					
None.						
8.1 Retention	recommended:	Nil				
9.0	ROADS & FOOTPATHS					
Made up and	adopted.					
10.0	<b>BUILDINGS INSURANCE</b>	425000 GROSS EXTERNAL 174 Square				
	(£):		FLOOR AREA		metres	
	This figure is an opinion of an appropriate sum for which the property and substantial outbuildings should be insured against total destruction on a re-instatement basis assuming reconstruction of the property in its existing design and materials. Furnishings and fittings have not been included. No allowance has been included for inflation during the insurance period or during re-construction and no allowance has been made for VAT, other than on professional fees. Further discussions with your insurers is advised.					
11.0	GENERAL REMARKS					

No obvious recent alterations or extensions.

Confirm the exact extent of garden grounds and boundaries, together with maintenance liabilities, by reference to title deeds.

It should be confirmed that the rear access roadway is not a maintenance liability of subject property.

Liability for maintenance of boundary walling should be confirmed by reference to titel deeds.

Where items of maintenance or repair have been identified, the purchaser should satisfy themselves as to the costs and implications of these issues prior to making an offer to purchase.

The property is in an area of known past Coal Mining activity and it would be prudent to obtain a report in this regard prior to purchase.

12.0	VALUATION On the assumption of vacant possession and that the property is unaffected by any adverse planning proposals, onerous burdens, title restrictions or servitude rights. It is assumed that all necessary Local Authority consents, which may have been required, have been sought and obtained. No investigation of any contamination on, under or within the property has been made as we consider such matters to be outwith the scope of this report. All property built prior to the year 2000 may contain asbestos in one or more of its components or fittings. It is impossible to identify without a test. It is beyond the scope of this inspection to test for asbestos and future occupants should be advised that if they have any concerns then they should ask for a specialist to undertake appropriate tests.					
12.1	Market Value in present 265,000 condition (£):		265,000	Two hundred and sixty five thousand pounds		
12.2	Market Value on completion of essential works (£):		n/a			
12.3	Suitable sec normal mort purposes?	•	Yes			
12.4	Date of Valua	ation:	05/06/2025			
Signature:		Electronically	Signed: 2889	48-7e8020c8-175a		
Surveyor:	Nick Davis		MSc MRICS <b>Date</b> : 05/06/202			05/06/2025
Kilmarnock	Kilmarnock - Allied Surveyors Scotland Ltd					
Office:	91 John Finr Kilmarnock KA1 1BG	nie Street		Tel: 01563 572 341 Fax: email: kilmarnock@alliedsurveyorsscotland.com		

PART 3

# ENERGY **REPORT**

A report on the energy efficiency of the property.



## energy report

## energy report on:

Property address	10 Alder Place  Kilmarnock  KA1 2HR
Customer	Mr. Robert McKay
Customer address	10 Alder Place  Kilmarnock  KA1 2HR
Prepared by	Nick Davis, MSc MRICS  Kilmarnock - Allied Surveyors Scotland Ltd

### **Energy Performance Certificate (EPC)**

**Dwellings** 

## **Scotland**

#### 10 ALDER PLACE, GRANGE, KILMARNOCK, KA1 2HR

Dwelling type: Detached bungalow
Date of assessment: 05 June 2025
Date of certificate: 05 June 2025
Total floor area: 156 m<sup>2</sup>

Primary Energy Indicator: 294 kWh/m²/year

**Reference number:** 9415-0626-8200-0755-3202 **Type of assessment:** RdSAP, existing dwelling

**Approved Organisation:** Elmhurst

Main heating and fuel: Boiler and radiators, mains

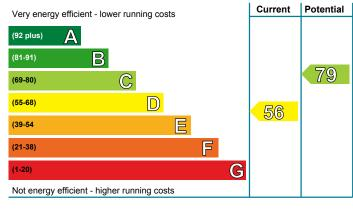
gas

#### You can use this document to:

- Compare current ratings of properties to see which are more energy efficient and environmentally friendly
- Find out how to save energy and money and also reduce CO<sub>2</sub> emissions by improving your home

Estimated energy costs for your home for 3 years*	£7,872	See your recommendations
Over 3 years you could save*	£3,105	report for more information

\* based upon the cost of energy for heating, hot water, lighting and ventilation, calculated using standard assumptions

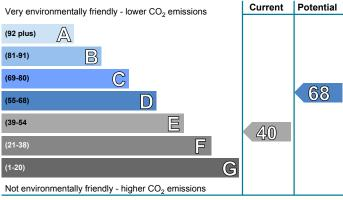


#### **Energy Efficiency Rating**

This graph shows the current efficiency of your home, taking into account both energy efficiency and fuel costs. The higher this rating, the lower your fuel bills are likely to be.

Your current rating is **band D (56)**. The average rating for EPCs in Scotland is **band D (61)**.

The potential rating shows the effect of undertaking all of the improvement measures listed within your recommendations report.



#### Environmental Impact (CO<sub>2</sub>) Rating

This graph shows the effect of your home on the environment in terms of carbon dioxide ( $CO_2$ ) emissions. The higher the rating, the less impact it has on the environment.

Your current rating is **band E (40)**. The average rating for EPCs in Scotland is **band D (59)**.

The potential rating shows the effect of undertaking all of the improvement measures listed within your recommendations report.

#### Top actions you can take to save money and make your home more efficient

Recommended measures	Indicative cost	Typical savings over 3 years
1 Increase loft insulation to 270 mm	£100 - £350	£831.00
2 Cavity wall insulation	£500 - £1,500	£939.00
3 Floor insulation (suspended floor)	£800 - £1,200	£843.00

A full list of recommended improvement measures for your home, together with more information on potential cost and savings and advice to help you carry out improvements can be found in your recommendations report.

To find out more about the recommended measures and other actions you could take today to stop wasting energy and money, visit greenerscotland.org or contact Home Energy Scotland on 0808 808 2282.

THIS PAGE IS THE ENERGY PERFORMANCE CERTIFICATE WHICH MUST BE AFFIXED TO THE DWELLING AND NOT BE REMOVED UNLESS IT IS REPLACED WITH AN UPDATED CERTIFICATE

## Summary of the energy performance related features of this home

This table sets out the results of the survey which lists the current energy-related features of this home. Each element is assessed by the national calculation methodology; 1 star = very poor (least efficient), 2 stars = poor, 3 stars = average, 4 stars = good and 5 stars = very good (most efficient). The assessment does not take into consideration the condition of an element and how well it is working. 'Assumed' means that the insulation could not be inspected and an assumption has been made in the methodology, based on age and type of construction.

Element	Description	Energy Efficiency	Environmental
Walls	Cavity wall, as built, no insulation (assumed)	***	***
Roof	Pitched, 50 mm loft insulation	***	***
Floor	Suspended, no insulation (assumed)	_	_
Windows	Fully double glazed	<b>★★★☆☆</b>	<b>★★★☆☆</b>
Main heating	Boiler and radiators, mains gas	****	<b>★★★★</b> ☆
Main heating controls	Programmer, room thermostat and TRVs	****	<b>★★★★</b> ☆
Secondary heating	Room heaters, coal	_	_
Hot water	From main system	****	<b>★★★★☆</b>
Lighting	Low energy lighting in 46% of fixed outlets	<b>★★★★</b> ☆	****

### The energy efficiency rating of your home

Your Energy Efficiency Rating is calculated using the standard UK methodology, RdSAP. This calculates energy used for heating, hot water, lighting and ventilation and then applies fuel costs to that energy use to give an overall rating for your home. The rating is given on a scale of 1 to 100. Other than the cost of fuel for electrical appliances and for cooking, a building with a rating of 100 would cost almost nothing to run.

As we all use our homes in different ways, the energy rating is calculated using standard occupancy assumptions which may be different from the way you use it. The rating also uses national weather information to allow comparison between buildings in different parts of Scotland. However, to make information more relevant to your home, local weather data is used to calculate your energy use, CO<sub>2</sub> emissions, running costs and the savings possible from making improvements.

## The impact of your home on the environment

One of the biggest contributors to global warming is carbon dioxide. The energy we use for heating, lighting and power in our homes produces over a quarter of the UK's carbon dioxide emissions. Different fuels produce different amounts of carbon dioxide for every kilowatt hour (kWh) of energy used. The Environmental Impact Rating of your home is calculated by applying these 'carbon factors' for the fuels you use to your overall energy use.

The calculated emissions for your home are 63 kg CO<sub>2</sub>/m<sup>2</sup>/yr.

The average Scottish household produces about 6 tonnes of carbon dioxide every year. Based on this assessment, heating and lighting this home currently produces approximately 9.9 tonnes of carbon dioxide every year. Adopting recommendations in this report can reduce emissions and protect the environment. If you were to install all of these recommendations this could reduce emissions by 5.0 tonnes per year. You could reduce emissions even more by switching to renewable energy sources.

Estimated energy costs for this home			
	Current energy costs	Potential energy costs	Potential future savings
Heating	£6,927 over 3 years	£4,029 over 3 years	
Hot water	£354 over 3 years	£354 over 3 years	You could
Lighting	£591 over 3 years	£384 over 3 years	save £3,105
	Totals £7 872	£4 767	over 3 years

These figures show how much the average household would spend in this property for heating, lighting and hot water. This excludes energy use for running appliances such as TVs, computers and cookers, and the benefits of any electricity generated by this home (for example, from photovoltaic panels). The potential savings in energy costs show the effect of undertaking all of the recommended measures listed below.

### **Recommendations for improvement**

The measures below will improve the energy and environmental performance of this dwelling. The performance ratings after improvements listed below are cumulative; that is, they assume the improvements have been installed in the order that they appear in the table. Further information about the recommended measures and other simple actions to take today to save money is available from the Home Energy Scotland hotline which can be contacted on 0808 808 2282. Before carrying out work, make sure that the appropriate permissions are obtained, where necessary. This may include permission from a landlord (if you are a tenant) or the need to get a Building Warrant for certain types of work.

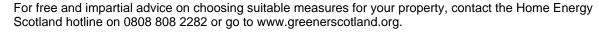
December ded managers		Indicative cost	Typical saving	Rating after improvement	
Re	commended measures	indicative cost	per year	Energy	Environment
1	Increase loft insulation to 270 mm	£100 - £350	£277	D 60	E 45
2	Cavity wall insulation	£500 - £1,500	£313	D 65	E 51
3	Floor insulation (suspended floor)	£800 - £1,200	£281	C 70	D 58
4	Low energy lighting for all fixed outlets	£35	£57	C 71	D 59
5	Replacement glazing units	£1,000 - £1,400	£105	C 72	D 62
6	Solar photovoltaic panels, 2.5 kWp	£3,500 - £5,500	£414	C 79	D 68

#### Alternative measures

There are alternative improvement measures which you could also consider for your home. It would be advisable to seek further advice and illustration of the benefits and costs of such measures.

External insulation with cavity wall insulation

## Choosing the right improvement package





## About the recommended measures to improve your home's performance rating

This section offers additional information and advice on the recommended improvement measures for your home

#### 1 Loft insulation

Loft insulation laid in the loft space or between roof rafters to a depth of at least 270 mm will significantly reduce heat loss through the roof; this will improve levels of comfort, reduce energy use and lower fuel bills. Insulation should not be placed below any cold water storage tank, any such tank should also be insulated on its sides and top, and there should be boarding on battens over the insulation to provide safe access between the loft hatch and the cold water tank. The insulation can be installed by professional contractors but also by a capable DIY enthusiast. Loose granules may be used instead of insulation quilt; this form of loft insulation can be blown into place and can be useful where access is difficult. The loft space must have adequate ventilation to prevent dampness; seek advice about this if unsure. Further information about loft insulation and details of local contractors can be obtained from the National Insulation Association (www.nationalinsulationassociation.org.uk).

#### 2 Cavity wall insulation

Cavity wall insulation, to fill the gap between the inner and outer layers of external walls with an insulating material, reduces heat loss; this will improve levels of comfort, reduce energy use and lower fuel bills. The insulation material is pumped into the gap through small holes that are drilled into the outer walls, and the holes are made good afterwards. As specialist machinery is used to fill the cavity, a professional installation company should carry out this work, and they should carry out a thorough survey before commencing work to ensure that this type of insulation is suitable for this home and its exposure. They should also provide a guarantee for the work and handle any building standards issues. Further information about cavity wall insulation and details of local installers can be obtained from the National Insulation Association (www.nationalinsulationassociation.org.uk).

#### 3 Floor insulation (suspended floor)

Insulation of a floor will significantly reduce heat loss; this will improve levels of comfort, reduce energy use and lower fuel bills. Suspended floors can often be insulated from below but must have adequate ventilation to prevent dampness; seek advice about this if unsure. Further information about floor insulation is available from many sources including www.energysavingtrust.org.uk/scotland/Insulation/Floor-insulation. Building regulations generally apply to this work so it is best to check with your local authority building standards department.

#### 4 Low energy lighting

Replacement of traditional light bulbs with energy saving bulbs will reduce lighting costs over the lifetime of the bulb, and they last many times longer than ordinary light bulbs. Low energy lamps and fittings are now commonplace and readily available. Information on energy efficiency lighting can be found from a wide range of organisations, including the Energy Saving Trust (http://www.energysavingtrust.org.uk/home-energy-efficiency/lighting).

#### 5 Replacement glazing units

Replacing existing double-glazed units with new high-performance units. Building regulations require that replacement glazing is to a standard no worse than previous; a building warrant is not required. Planning permission might be required for such work if a building is listed or within a conservation area so it is best to check with your local authority.

#### 6 Solar photovoltaic (PV) panels

A solar PV system is one which converts light directly into electricity via panels placed on the roof with no waste and no emissions. This electricity is used throughout the home in the same way as the electricity purchased from an energy supplier. Planning permission might be required, building regulations generally apply to this work and a building warrant may be required, so it is best to check with your local authority. The assessment does not include the effect of any Feed-in Tariff which could appreciably increase the savings that are shown on this EPC for solar photovoltaic panels, provided that both the product and the installer are certified by the Microgeneration Certification Scheme (or equivalent). Details of local MCS installers are available at www.microgenerationcertification.org.

### Low and zero carbon energy sources

Low and zero carbon (LZC) energy sources are sources of energy that release either very little or no carbon dioxide into the atmosphere when they are used. Installing these sources may help reduce energy bills as well as cutting carbon.

LZC energy sources present: There are none provided for this home

#### Your home's heat demand

In this section, you can see how much energy you might need to heat your home and provide hot water. These are estimates showing how an average household uses energy. These estimates may not reflect your actual energy use, which could be higher or lower. You might spend more money on heating and hot water if your house is less energy efficient. The table below shows the potential benefit of having your loft and walls insulated. Visit https://energysavingtrust.org.uk/energy-at-home for more information.

Heat demand	Existing dwelling	Impact of loft insulation	Impact of cavity wall insulation	Impact of solid wall insulation
Space heating (kWh per year)	26,510	(3,380)	(3,818)	N/A
Water heating (kWh per year)	1,742			

### Addendum

### **About this document**

This Recommendations Report and the accompanying Energy Performance Certificate are valid for a maximum of ten years. These documents cease to be valid where superseded by a more recent assessment of the same building carried out by a member of an Approved Organisation.

The Energy Performance Certificate and this Recommendations Report for this building were produced following an energy assessment undertaken by an assessor accredited by Elmhurst (www.elmhurstenergy.co.uk), an Approved Organisation Appointed by Scottish Ministers. The certificate has been produced under the Energy Performance of Buildings (Scotland) Regulations 2008 from data lodged to the Scottish EPC register. You can verify the validity of this document by visiting www.scottishepcregister.org.uk and entering the report reference number (RRN) printed at the top of this page.

Assessor's name: Mr. Nicholas Davis

Assessor membership number: EES/022444

Company name/trading name: Allied Surveyors Scotland Ltd

Address: 91 John Finnie Street

Kilmarnock KA1 1BG

Phone number: 01563 572341

Email address: kilmarnock@alliedsurveyorsscotland.com

Related party disclosure: No related party

If you have any concerns regarding the content of this report or the service provided by your assessor you should in the first instance raise these matters with your assessor and with the Approved Organisation to which they belong. All Approved Organisations are required to publish their complaints and disciplinary procedures and details can be found online at the web address given above.

#### Use of this energy performance information

Once lodged by your EPC assessor, this Energy Performance Certificate and Recommendations Report are available to view online at www.scottishepcregister.org.uk, with the facility to search for any single record by entering the property address. This gives everyone access to any current, valid EPC except where a property has a Green Deal Plan, in which case the report reference number (RRN) must first be provided. The energy performance data in these documents, together with other building information gathered during the assessment is held on the Scottish EPC Register and is available to authorised recipients, including organisations delivering energy efficiency and carbon reduction initiatives on behalf of the Scottish and UK governments. A range of data from all assessments undertaken in Scotland is also published periodically by the Scottish Government. Further information on these matters and on Energy Performance Certificates in general, can be found at www.gov.scot/epc.

## Advice and support to improve this property

There is support available, which could help you carry out some of the improvements recommended for this property on page 3 and stop wasting energy and money. For more information, visit greeners cotland.org or contact Home Energy Scotland on 0808 808 2282.

Home Energy Scotland's independent and expert advisors can offer free and impartial advice on all aspects of energy efficiency, renewable energy and more.

HOMEENERGYSCOTLAND.ORG
0808 808 2282
FUNDED BY THE SCOTTISH GOVERNMENT



# PROPERTY QUESTIONNAIRE

The owner of the property is required to complete this document which asks for information on the property such as 'Which council tax band?' etc.



Property Address		10 Alder Place	
			Kilmarnock
			KA1 2HR
Sel	Seller(s)		Robert McKay
Co	mpletion date of property questionnaire		
Not	te for sellers		
1.	Length of ownership		
	How long have you owned the property?		
	45 years		
2.	Council tax		
	Which Council Tax band is your property ir	n? (Plea	ase circle)
	[]A[]B[]C[]D[]E[]F[]G[]H		
3.	Parking		
	What are the arrangements for parking at y	our pro	operty?
	(Please tick all that apply)		
	Garage	[x]	
	Allocated parking space	[]	
	Driveway	[x]	
	Shared parking	[]	
	On street	[]	
	Resident permit	[]	
	Metered parking	[]	

Other (please specify):

4.	Conservation area	
	Is your property in a designated Conservation Area (that is an area of special architectural or historical interest, the character or appearance	[ ]YES [x]NO
	of which it is desirable to preserve or enhance)?	[]Don't know
5.	Listed buildings	
	Is your property a Listed Building, or contained within one (that is a building recognised and approved as being of special architectural or historical interest)?	[ ]YES [x]NO
6.	Alterations/additions/extensions	
а	(i) During your time in the property, have you carried out any structural alterations, additions or extensions (for example, provision of an extra bath/shower room, toilet, or bedroom)?	[ ]YES [x]NO
	If you have answered yes, please describe below the changes which you have made:	
	(ii) Did you obtain planning permission, building warrant, completion certificate and other consents for this work?	[]YES[]NO
	If you have answered yes, the relevant documents will be needed by the purchaser and you should give them to your solicitor as soon as possible for checking.	
	If you do not have the documents yourself, please note below who has these documents and your solicitor or estate agent will arrange to obtain them:	
b	Have you had replacement windows, doors, patio doors or double glazing installed in your property	[x]YES [ ]NO
	If you have answered yes, please answer the three questions below:	
	(i) Were the replacements the same shape and type as the ones you replaced?	[x]YES [ ]NO
	(ii) Did this work involve any changes to the window or door openings?	[ ]YES [x]NO
	(iii) Please describe the changes made to the windows doors, or patio doors (with approximate dates when the work was completed):	
	Please give any guarantees which you received for this work to your solicitor or estate agent.	
7.	Central heating	
а	Is there a central heating system in your property? (Note: a partial central heating system is one which does not heat all the main rooms of	[x]YES [ ]NO
	the property - the main living room, the bedroom(s), the hall and the bathroom).	[]Partial

	If you have answered yes or partial - what kind of central heating is	
	there? (Examples: gas-fired, solid fuel, electric storage heating, gas warm air).	
	Gas	
	If you have answered yes, please answer the three questions below:	
	(i) When was your central heating system or partial central heating system installed?	
	New boiler 2021	
	(ii) Do you have a maintenance contract for the central heating system?	[x]YES [ ]NO
	If you have answered yes, please give details of the company with which you have a maintenance contract	
	McRoberts Heating & Gas Services	
	(iii) When was your maintenance agreement last renewed? (Please provide the month and year).	
	January 2025	
8.	Energy Performance Certificate	
	Does your property have an Energy Performance Certificate which is less than 10 years old?	[x]YES [ ]NO
9.	Issues that may have affected your property	
а	Has there been any storm, flood, fire or other structural damage to your property while you have owned it?	[ ]YES [x]NO
	If you have answered yes, is the damage the subject of any	[ ]YES [ ]NO
	outstanding insurance claim?	[]123[]NO
b	outstanding insurance claim?	[]YES [x]NO
b		
b	outstanding insurance claim?	[ ]YES [x]NO

	Services	Connected	Sı	upplier
	Gas or liquid petroleum gas	Υ	0	ctopus
	Water mains or private water supply	Y	S	cottish water
	Electricity	Y	0	ctopus
	Mains drainage	Υ		
	Telephone	Y	SI	ky
	Cable TV or satellite	Υ	SI	ky
	Broadband	Υ	SI	ky
)	Is there a septic tank system at your property?			[ ]YES [x]NO
	If you have answered yes, please answer the t	wo questions below:		
	(i) Do you have appropriate consents for the di	scharge from your se	eptic	[]YES[]NO
	tank?		[]Don't know	
	(ii) Do you have a maintenance contract for you	ur septic tank?		[]YES[]NO
	If you have answered yes, please give details of which you have a maintenance contract:	of the company with		
11.	. Responsibilities for shared or common areas			
1	Are you aware of any responsibility to contribute to the cost of anything used jointly, such as the repair of a shared drive, private road, boundary, or garden area?		[ ]YES [x]NO	
	If you have answered yes, please give details:			[]Don't know
)	Is there a responsibility to contribute to repair a roof, common stairwell or other common areas		he	[ ]YES [x]NO
	If you have answered yes, please give details:			[ ]N/A
<u> </u>	Has there been any major repair or replacement of any part of the roof during the time you have owned the property?		[ ]YES [x]NO	
	Do you have the right to walk over any of your neighbours' property- for example to put out your rubbish bin or to maintain your boundaries?		[ ]YES [x]NO	
	If you have answered yes, please give details:			' ' '
;	As far as you are aware, do any of your neighb walk over your property, for example to put out maintain their boundaries?			[ ]YES [x]NO
				[ ] [ . ]

f	As far as you are aware, is there a public right of way across any part of your property? (public right of way is a way over which the public has a right to pass, whether or not the land is privatelyowned.)	[ ]YES [x]NO
	If you have answered yes, please give details:	
12.	Charges associated with your property	
а	Is there a factor or property manager for your property? If you have answered yes, please provide the name and address, and give details of any deposit held and approximate charges:	[ ]YES [x]NO
b	le there a common buildings incurrence malicus?	[ ]YES [x]NO
	Is there a common buildings insurance policy?	[]Don't know
	If you have answered yes, is the cost of the insurance included in your monthly/annual factors charges?	
С	Please give details of any other charges you have to pay on a regular basis for the upkeep of common areas or repair works, for example to a residents' association, or maintenance or stair fund.	
13.	Specialist works	
а	As far as you are aware, has treatment of dry rot, wet rot, damp or any other specialist work ever been carried out to your property?	[ ]YES [x]NO
	If you have answered yes, please say what the repairs were for, whether you carried out the repairs (and when) or if they were done before you bought the property.	
b	As far as you are aware, has any preventative work for dry rot, wet rot, or damp ever been carried out to your property?	[ ]YES [x]NO
	If you have answered yes, please give details:	
С	If you have answered yes to 13(a) or (b), do you have any guarantees relating to this work?	[]YES[]NO
	If you have answered yes, these guarantees will be needed by the purchaser and should be given to your solicitor as soon as possible for checking. If you do not have them yourself please write below who has these documents and your solicitor or estate agent will arrange for them to be obtained. You will also need to provide a description of the work carried out. This may be shown in the original estimate. Guarantees are held by:	

14.	Guarantees		
а	Are there any guarantees or warranties for any of the following:		
(i)	Electrical work [x]NO [ ]YES [ ]Don't know [ ]With title deeds [ ]Lost		
(ii)	Roofing	[x]NO [ ]YES [ ]Don't know [ ]With title deeds [ ]Lost	
(iii)	Central heating	[ ]NO [x]YES [ ]Don't know [ ]With title deeds [ ]Lost	
(iv)	National House Building Council(NHBC)	[x]NO [ ]YES [ ]Don't know [ ]With title deeds [ ]Lost	
(v)	Damp course	[x]NO [ ]YES [ ]Don't know [ ]With title deeds [ ]Lost	
(vi)	Any other work or installations? (for example, cavity wall insulation, underpinning, indemnity policy)	[x]NO [ ]YES [ ]Don't know [ ]With title deeds [ ]Lost	
b	If you have answered 'yes' or 'with title deeds', please give details of the work or installations to which the guarantee(s) relate(s):		
С	Are there any outstanding claims under any of the guarantees listed above?	[ ]YES [x]NO	
	If you have answered yes, please give details:		

15.	Boundaries		
	So far as you are aware, has any boundary of your property been	[ ]YES [x]NO	
	moved in the last 10 years?	[]Don't know	
	If you have answered yes, please give details:		
16.	Notices that affect your property		
In th	In the past three years have you ever received a notice:		
а	advising that the owner of a neighbouring property has made a planning application?	[ ]YES [x]NO	
b	that affects your property in some other way?	[ ]YES [x]NO	
С	that requires you to do any maintenance, repairs or improvements to your property?	[ ]YES [x]NO	
	If you have answered yes to any of a-c above, please give the notices to your solicitor or estate agent, including any notices which arrive at any time before the date of entry of the purchaser of your property.		

Declaration by the seller(s)/or other authorised body or person(s) I/We confirm that the information in this form is true and correct to the best of my/our knowledge and belief.		
Signature(s):	J Garry	
Capacity:	[]Owner	
Capacity.	[x]Legally Appointed Agent for Owner	
Date:	07/06/2025	