# **FORTY SIX**

CLARENDON ROAD





46 Clarendon Road has undergone a transformational refurbishment, that reflects the modern-day business needs of staff well-being, convenience & quality.


The new design features, by Minifie Architects, enhance the building not just visually but also physically, both internally and externally.

The reception has been extended and offers informal break out space with a business lounge feel incorporating a coffee machine as well as an array of contemporary lounge furniture to create a unique and impactful experience when arriving at the building.

The exterior has a new 'podium' installed at the front of the building with a green roof featured on the ground floor extension that improves local air quality and along with the new glazed atrium creates a seamless vista for the first and second floor offices.

In addition, there is a communal outdoor courtyard, our 'Secret Garden', for occupants to enjoy whether for informal meetings with colleagues or just to take some time out.




























# 1st Floor **OFFICE**

#### **Ground Floor**



# **ACCOMMODATION**

46 Clarendon Road is arranged over ground and four upper floors.

The available accommodation is located on the 1st floor and comprises 11,508 sq ft of contemporary refurbished office accommodation.

## **SPECIFICATION**

#### Refurbished using natural finishes with Wellbeing at its heart







New linear LED lighting



Exposed M&E services



Fully accessible raised floors



Targeting EPC B

## **AMENITIES**







1 car space EV enabled









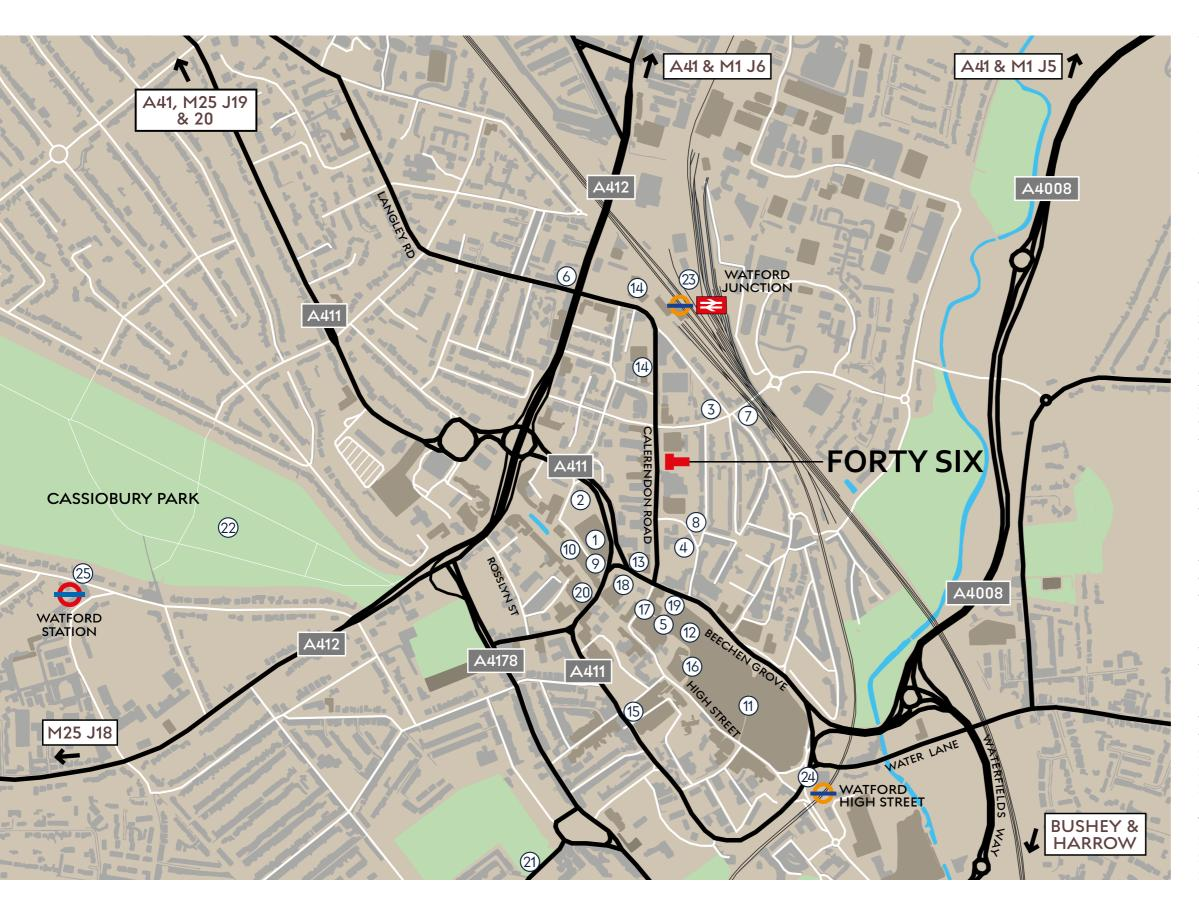




lounge







# **WATFORD**

Fast connections, a thriving business community, competitive property prices and open, green space makes Watford a thriving town.

WALKING	MINS
FOOD & BERVERAGE  1. Sainsbury's  2. Drinks on the run  3. The Estcourt Arms  4. Golden Lion  5. Costa Coffee  6. Junction Café & bistro  7. Minimart  8. Estcourt Tavern  9. Fireaway Pizza  10. L'Artista	8 6 4 4 5 7 3 3 6 8
RETAIL  11. Debenhams  12. Intu Watford Shopping Centre	9 5
HOTELS 13. Jury's Inn 14. Holiday Inn 15. Travelodge	2 3 8
ENTERTAINMENT  16. Cineworld Cinema  17. Watford Palace Theatre	6
SPORT & LEISURE  18. NRG Gym  19. YMCA Gym  20. Fitness4Less  21. Watford Football Club  22. Cassiobury Park	4 4 6 17 20
TRANSPORT  23. Watford Junction Station  24. Watford High Street Station  25. Watford Underground Station	5 13 23



#### LOCATION

Fast connections for a thriving business community, within a vibrant town

## CONNECTIVITY

#### It's all about convenience

The Metropolitan line, Overground and mainline rail services connect to London.

Watford is directly on Junctions 5 & 6 of the M1 and a few minutes from the M25.

DRIVING	MINS	MILES
M1 J5 & 6	10	2.3
M25 J20	12	3.7
Central London via M1	57	20

TRAIN	MINS
Watford Junction to Euston (West Midlands)	15
Watford Junction Overground to Euston	15
Watford Underground to Baker Street (Metropolitan Line)	43

#### **DRIVE TIMES** in minutes



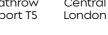








Central Heathrow Airport T5



#### **OVERGROUND TRAIN TIMES** in minutes



Wembley

Central

Source: tfl.gov.uk

M1 J5 & J6



Willesden

Junction

M25 J20







15







46-clarendon.com

#### Contact the agents



Roddy Abram roddy.abram@knightfrank.com 020 7629 8171

Tom Slater tom.slater@knightfrank.com 020 3995 0775



James Shillabeer jamesshillabeer@brayfoxsmith.com 07824 663594

Claudio Palmiero claudiopalmiero@brayfoxsmith.com 07896 205786

Developed by

Clearbell

