

## Price Guide £850,000

## Freehold

- 1978 sq ft property
- Three / Four bedroom detached house
- Four / five reception rooms
- Separate kitchen & utility room (8'1 x 7'1)
- Three double bedrooms on first floor
- En-suite to primary bedroom
- 0.22 of an acre plot
- Garage (15'6 x 8')
- Storage room  $(14'6 \times 7'3)$

A character 1930s extended detached three/four bedroom house with just under 2000sq ft of accommodation. A particular feature is the plot size of 0.22 of an acre, one of the largest in the road. Additional benefits include four/five reception rooms and a garage (15'6 x 8') with additional storage room (14'6 x 7'3). The property has great potential for further extension (subject to permission) if required.

The property consists of an entrance hall, guest cloakroom, study/bedroom four, inner hallway with access to two of the four reception rooms; and kitchen. On the first floor there are three



double bedrooms, the principal bedroom having an en-suite shower room. The main bathroom completes the upstairs accommodation. Outside there is access to the utility room, storage room and garage. To the front there is parking on the driveway. The rear garden is some 105' deep and laid to lawn with mature trees and shrubs.

The property is conveniently situated for Banstead village which has comprehensive local shopping, including Waitrose and Marks & Spencer, various restaurants and amenities. It is also convenient for local shopping in Burgh Heath. There is a choice of well-regarded schools both private and

independent. There are leisure facilities nearby and several golf courses. Countryside walks are available in the nearby Banstead Woods. Beyond Epsom Downs are areas of outstanding natural beauty including Box Hill.

The area is ideally situated for transport links with excellent access to the M25, Epsom, Sutton, Redhill and Reigate. Local amenities include a large ASDA superstore as well as a useful local parade of shops.

Freehold























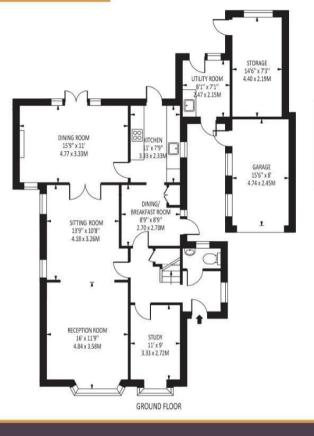
The PERSONAL Agent

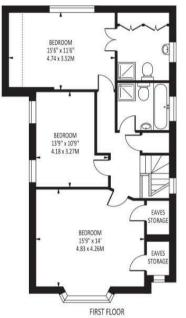
## Tattenham Way

Total Area: 1978 SQ FT • 183.79 SQ M (Including Eaves Storage, Restricted Height Area, Utility Room, Storage & Garage) Eaves Storage & Restricted Height Area: 54 SQ FT • 4.98 SQ M

Utility Room Area: 57 SQ FT • 5.31 SQ M

Garage Area: 125 SQ FT • 11.61 SQ M Storage Area: 104 SQ FT • 9.64 SQ M





Disclaimer: For Illustration Purposes only

This floor plan should be used as a general outline for guidance only and does not constitute in whole or in part an offer of contract. Any areas, measurements or distances quoted are approximate and should not be used to value a property or be the basis of any sale or let.

**EPSOM OFFICE** 2 West Street Epsom, Surrey, KT18 7RG 01372 745 850

STONELEIGH/EWELL OFFICE 62 Stoneleigh Broadway Stoneleigh, Surrey, KT17 2HS 020 8393 9411

**BANSTEAD OFFICE** 141 High Street Banstead, Surrey, SM7 2NS 01737 333 699

**TADWORTH OFFICE** Station Approach Road Tadworth, Surrey, KT20 5AG 01737 814 900

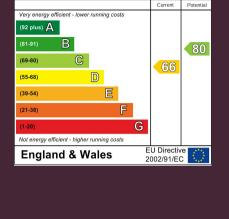
**LETTINGS & MANAGEMENT** 157 High Street Epsom, Surrey KT19 8EW 01372 726 666

**BRITISH** 

The Personal Agent Ltd. Registered office: 2A Boston Rd, Henley-on-Thames RG9 1DY. Registered in England No. 4398817.







**Energy Efficiency Rating** 

The

**PERSONAL** 

Agent

