


Priests Lane, Shenfield



Priests Lane Shenfield

Guide Price £2,500,000

If you are looking for a luxurious, low energy and spacious family home, then these two newly constructed houses by Les Clark Building Contractors are the perfect opportunity! The Edwardian style elevations provide an elegant and classical look, while the traditionally constructed, 3800.5 sq. ft. (353.1sqm) of accommodation provides generous space for the whole family. The ground floor boasts a large West End Interior fitted kitchen/dining/family room with Siemens and Miele appliances, separate living room, office/study and utility room. Upstairs, you will find five generously sized bedrooms with ensuite bathrooms including a luxurious master bedroom with spacious West End Interior fitted walk-in wardrobe and on the second floor the bedroom has a luxurious ensuite shower, vaulted ceiling with exposed steel ceiling beams and dressing and study area's. The house also benefits from a large west facing rear garden, complete with a home office/gym/garden room with cloakroom and in addition an integral garage to the front. Located in Priests Lane, this property is easily accessible to both Brentwood School and Shenfield Broadway with its mainline railway



station offering a fast and frequent service to London. A luxury specification includes; West end Interior kitchen with Siemens and Miele appliances, Quooker hot tap and Bora induction hob with downdraft extraction, Miele washing machine and heat pump tumble dryer. Solar panels* and an air source heat pump (ASHP) for lower carbon underfloor heating throughout. Some attractive features of the house include; Control 4 lighting system programable for individual room & mood settings, Crittall style metal framed internal doors from the reception hall to the kitchen/family room and oak and cast iron newels to the staircase. Vaulted ceilings to the master and top floor bedrooms. Luxury en-suites to all bedrooms, beautiful landscaped west facing gardens with superb cedar wood clad cabin with self-contained cloakroom suitable for use as a home gym, media/cinema room or home office. Ready for occupation. Ten year Build Zone warranty. EPC B.

Reception Hall

Lounge 19' 3" x 11' 2" (5.86m x 3.40m)
Cloakroom
Study 11' 4" x 7' 9" (3.45m x 2.36m)
Utility Room 11' 2" x 6' 7" (3.40m x 2.01m)
Kitchen/Family/Dining Room 27' 2" x 25' 9" (8.27m x 7.84m)
at max. point.

First Floor Landing

Master Bedroom 17' 9" x 15' 2" (5.41m x 4.62m) **Walk-in Wardrobe** 11' 0" x 5' 11" (3.35m x 1.80m) to rear of wardrobes.

En-suite Bathroom 11' 2" x 5' 11" (3.40m x 1.80m)

Bedroom Two 15' 10" x 12' 7" (4.82m x 3.83m) max.

En-suite Shower 11' 2" x 5' 5" (3.4m x 1.65m)

Bedroom Three 14' 3" x 13' 2" (4.34m x 4.01m) max.

En-suite Shower 9' 0" x 6' 1" (2.74m x 1.85m)

Bedroom Four 14' 6" x 11' 2" (4.42m x 3.40m)

En-Suite Shower Room 11' 0" x 5' 7" (3.35m x 1.70m)

Second Floor Landing
Bedroom Five 19' 8" x 27' 2" (5.99m x 8.27m)
En-suite Shower 10' 11" x 6' 6" (3.32m x 1.98m)
Cabin 25' 1" x 15' 11" (7.64m x 4.85m)
Cloakroom

*Solar Panels The solar panels have the potential to add batteries, if required, that can store solar electric with the option to top up during a lower night-time tariff.


























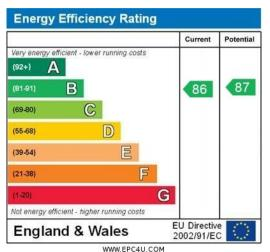












WWW.EFC40.COM

Council Tax Band

148 Hutton Road Shenfield Essex CM15 8NL

01277 225191

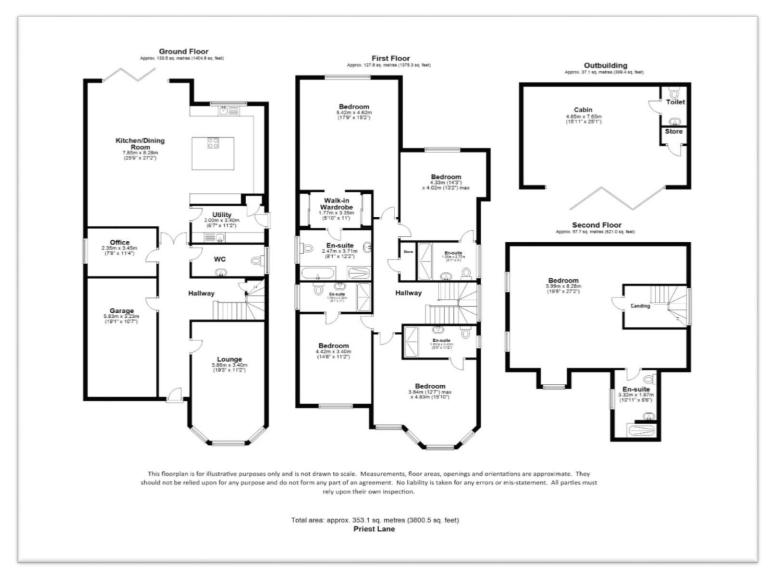
admin@wnproperties.co.uk wnproperties.co.uk











Every effort has been made to ensure the complete accuracy of these particulars, however they cannot be guaranteed. Always check before agreeing to purchase. This includes checking on the existence of relevant permissions, fixtures, fittings and appliances which have not been tested by WN Properties and there is no guarantee that they are in working order or fit for purpose. Photographs are for general information and it cannot be inferred that any items shown are included in the sale or within the ownership of the seller and therefore must be verified by your legal representative. No assumptions can be made from any description or image, relating to the type of construction, structural condition or the surroundings of the property. All measurements are approximate and any drawings/floorplans provided are for general guidance and are not to scale. WN Properties recommend ancillary service providers from time to time to assist you with your purchase. You are not under any obligation to use the services of any of the recommended providers, though should you accept our recommendation the provider may pay us a Referral Fee. The Referral Fee is separate from your obligation to pay your fees or commission.