

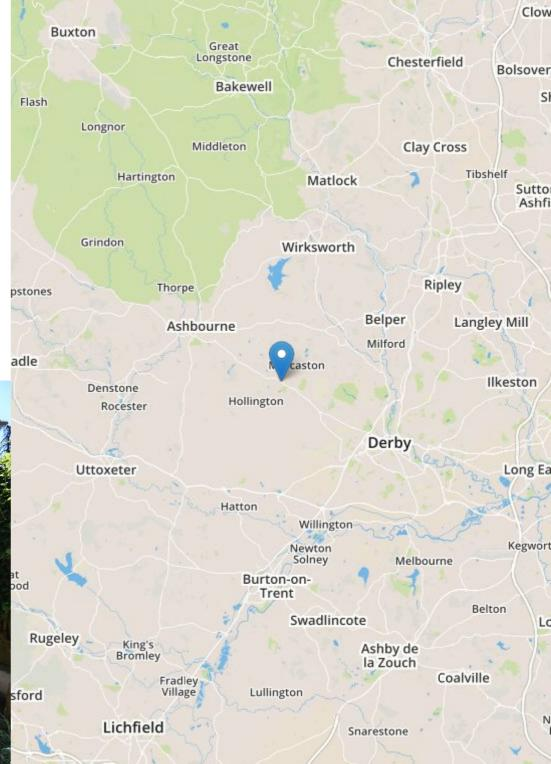
CORNER FARM, LUKE LANE



OVERVIEW

Abode are delighted to bring to the market this great opportunity in Brailsford. The property briefly comprises an entrance hall, lounge, fitted dining kitchen, two bedroom and a bathroom. Gardens and off road parking, the property is location in the popular village of Brailsford so early viewing is recommended to avoid disappointment.







ENTRANCE HALL

Entrance door into the hall with stairs to the first floor, radiator and door to the lounge.

LOUNGE

 $13' 10" \times 9' 10"$ (4.22m x 3.00m) Double glazed window to the front, radiator, under stairs storage cupboard and door to the kitchen.

DINING KITCHEN

I2' II" x 9' 3" (3.94m x 2.82m) With fitted wall mounted base and drawer units with work surfaces and sink drainer unit. Space and plumbing for a washing machine and further appliance space. Double glazed window and door on the garden and a radiator.

FIRST FLOOR LANDING

Double glazed window to the side and doors to -

BEDROOM I


I3' 0" \times I2' II" (3.96m \times 3.94m) Two double glazed windows to the front, radiator, wardrobes and airing cupboard.

BEDROOM 2

9' 5" x 6' 6" (2.87m x I.98m) Double glazed window to the rear, radiator and wardrobes.

BATHROOM

Panel enclosed bath with a shower over, low flush wc, wash hand basin, radiator and double glazed window to the rear.





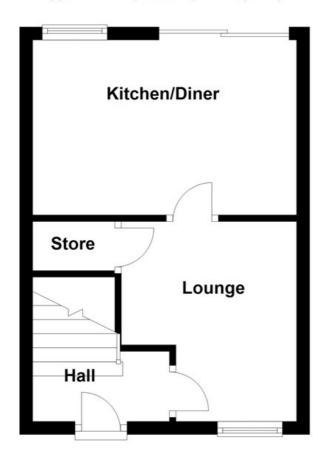


OUTSIDE

To the front of the property there is off road parking and to the rear is a lawn with borders and a patio area.

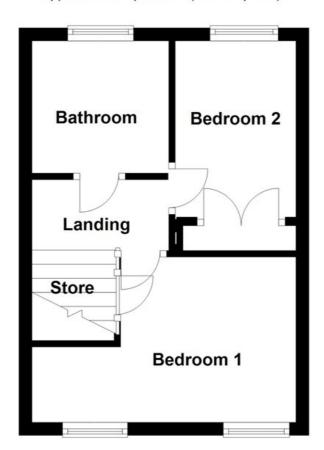
Ground Floor

Approx. 23.8 sq. metres (256.6 sq. feet)



First Floor

Approx. 23.8 sq. metres (256.6 sq. feet)



Total area: approx. 47.7 sq. metres (513.2 sq. feet)

Please use as a guide to layout only. They are not intended to be to scale. Property of Abode Anderson-Dixon.

Burton-Uttoxetter-Ashbourne

Plan produced using PlanUp.