

# STRATHEARN GAIT CRIEFF

AN EXCLUSIVE DEVELOPMENT OF 2 - 5 BEDROOM HOMES

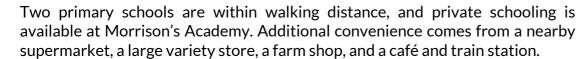






Campion Homes is an award-winning, family-owned house builder with over 35 years of experience in designing and constructing stunning homes on thoughtfully planned developments throughout central Scotland.

At Strathearn Gait in Crieff, we are delighted to present an exclusive collection of 2 to 5 bedroom homes. Our development is conveniently located in the south of the town, within an established community. On your doorstep, you will find the fantastic Strathearn Community Campus, which houses the secondary school and public amenities. It acts as the community centre and provides extensive leisure facilities including a swimming pool, and a gym.



The thriving market town of Crieff, the capital of Strathearn, is surrounded by Perthshire's stunning scenery. The bustling town centre features family-run businesses offering quality food, clothing, gifts, and arts and crafts. Local attractions include Caithness Glass, The Famous Grouse Experience at Glenturret Distillery, Crieff Hydro, and a programme of events organised by the charity Strathearn Arts.

For golf enthusiasts, the top-rated Crieff Golf Club is within walking distance to the north of the development, with Gleneagles just a 20-minute drive away.







#### YOUR EXCLUSIVE INVITATION TO OUR CHOICES SUITE

The excitement continues after you reserve your new home! You will be invited to meet with one of our choices experts who will support you as you create a home 'as individual as you are'.

At our Choices Suite based at our Head Office in Dunfermline, you will be greeted by an extensive selection of standard options included in your purchase with the opportunity to personalise further with optional upgrades.

During this exclusive experience, you will select your luxury kitchen from Robert Sinclair, designer tiling from Porcelanosa, plus so much more.

Choices available subject to build stage. Images depict standard specification and optional upgrades

### **WHY BUY NEW**

At Campion Homes we want you to fall in love with your *home*. Our focus is beyond bricks and mortar, we want to create spaces that suit the way you live and with 16 different house styles to choose from you are sure to find the perfect fit for you. The environment around you is equally as important, we build developments that enhance their surroundings in fantastic locations with so much to offer.

There are many benefits to buying new with Campion Homes:



**Energy Efficient** - your home is built to modern building standards and contains efficient features including Hive heating system and PV solar panels.



**Less Maintenance** - enjoy modern appliances, fixtures and fittings, all brand new and ready for you!



**Chain Free Move** - our homes are available to reserve at a fixed price and with no troublesome chains.



A Fresh Canvas - you can pack your new Campion home full of personality at our Choices Suite and no need to worry about renovation works.



**Warranties** – peace of mind through your 2 year Campion Homes builder warranty and 10 years NHBC build mark cover.



Our team – our experienced sales team are here to guide you at every step of your journey with us. Support will continue long after you get your keys as our customer care team are on hand for 2 years as part of your builder warranty.



### Strathearn Gait



### Strathearn Gait

Azalea - 5 Bed PLOTS 30/36/37/39/40
Japonica - 5 Bed PLOTS 29/42/48
Orchid - 5 Bed PLOTS 33/34/35

Oleander - 4 Bed PLOTS 10/14/17/28/31/32/38/41/49/50/51/54/57/58/65/66



Begonia - 4 Bed PLOTS 4/5/6

Hibiscus - 4 Bed PLOTS 9/23

Laburnum - 4 Bed PLOTS 7/20/46/47/52/62

Wisteria - 4 Bed PLOTS 13/16/19/22/44

Maple - 4 Bed PLOTS 25/26

Lavender - 3 Bed PLOTS 15/21/53/61/63

Alamanda - 3 Bed PLOTS 3/18/43/45/59/60/64/71/76

Myrtle - 3 Bed PLOTS 69/70/77/78

Mulberry - 3 Bed

Hazel - 3 Bed PLOTS 1/2/67/68

Mimosa - 2 Bed PLOTS 72/73/74/75



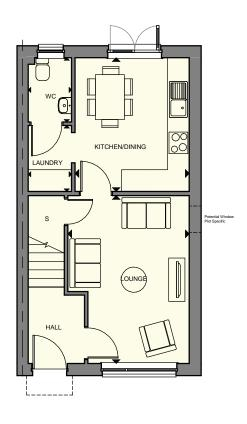


## MIMOSA 2 bedroom terraced villa

- Lounge
- Kitchen/Dining
- Laundry
- 2 double bedrooms
- Family bathroom

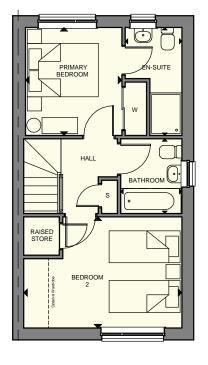


### Mimosa



#### **GROUND FLOOR**

Lounge	4.65 x 3.36m	15′ 3″ x 11′ 0″
Kitchen / Dining	3.70 x 3.16m	12′ 1″ x 10′ 4″
Laundry	1.83 x 1.20m	6′ 0″ x 3′ 11″
wc	1.78 x 1.20m	5′ 10″ x 3′ 11 ″



Primary Bedroom	3.04 x 2.72m	9′ 11″ x 8′ 11″
En-Suite 1	2.83 x 1.60m	9′ 3″ x 5′ 3″
Bedroom 2	3.13 x 4.46m	10' 3" x 14' 7"
Bathroom	2.10 x 1.73 m	6′ 10″ x 5′ 8″

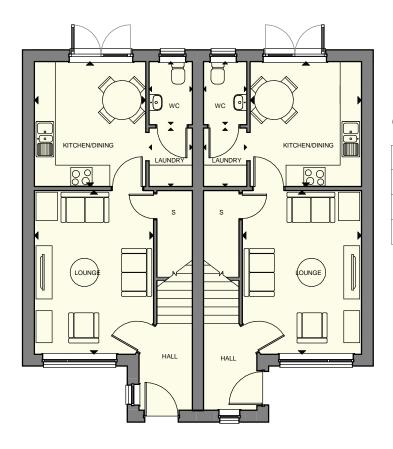


## HAZEL 3 bedroom semi detached villa

- Lounge
- Kitchen/Dining
- Laundry
- 2 double bedrooms
- 1 single bedroom
- Family bathroom

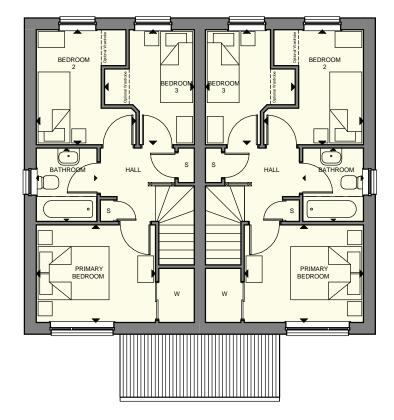


### Hazel



#### **GROUND FLOOR**

Lounge	4.61 x 3.36m	15′ 1″ x 11′ 0″
Kitchen / Dining	3.52 x 3.14m	11′ 6″ x 10′ 3″
Laundry	1.64 x 1.22m	5′ 4″ x 4′ 0″
wc	1.78 x 1.22m	5′10″ x 4′ 0″



Primary Bedroom	2.75 x 3.36m	9′ 0″ x 11′ 0″
Bedroom 2	3.24 x 2.75m	10′ 7″ x 8′10″
Bedroom 3	3.24 x 2.53m	10′ 7″ × 8′ 3″
Bathroom	2.07 x 1.71m	6′ 9″ × 5′ 7″



## MULBERRY 3 bedroom detached villa

- Lounge/Dining
- Kitchen
- Laundry
- 3 double bedrooms
- Family bathroom
- Integral garage

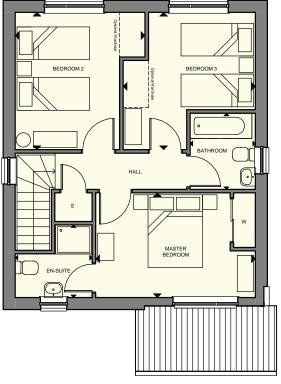


## Mulberry



#### **GROUND FLOOR**

Lounge / Dining	4.60 x 3.75m	15′ 1″ x 12′ 3″
Kitchen	3.54 x 2.72m	11' 7" x 8' 11"
wc	1.78 x 1.40m	5′10″ x 4′ 7″
Laundry	1.35 x 1.25m	4' 4" x 4' 1"
Garage	5.60 x 2.70m	18' 4" x 8' 10"



Master Bedroom	2.89 x 4.41m	9′ 5″ x 14′ 5″
En-Suite 1	2.00 x 2.12m	6′ 6″ x 6′ 11″
Bedroom 2	3.79 x 3.58m	12′ 5″ x 11′ 9″
Bedroom 3	3.79 x 3.65m	12′ 5″ x 11′11″
Bathroom	2.10 x 1.80m	6' 10" x 5′ 11"

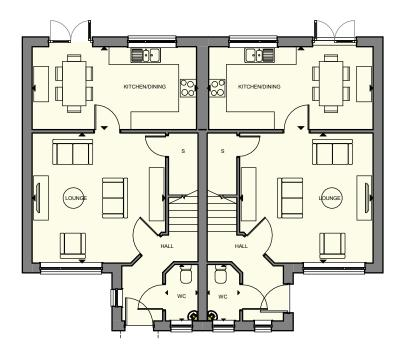


## MYRTLE 3 bedroom semi detached villa

- Lounge
- Kitchen/Dining
- 2 double bedrooms
- 1 single bedroom
- Family bathroom

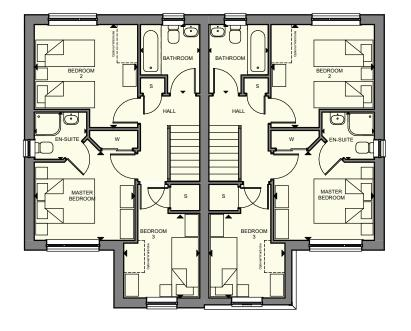


## Myrtle



#### **GROUND FLOOR**

Lounge	4.40 x 4.52m	14′ 5″ x 14′10″
Kitchen / Dining	2.80 x 5.56m	9′ 2″ x 18′ 3″
wc	1.91 x 1.10m	6′ 3″ x 3′ 7″



Master Bedroom	3.03 x 3.42m	9′ 11″ x   11′ 2″
En-Suite 1	1.60 x 1.78m	5′ 3″ x 5′10″
Bedroom 2	3.49 x 3.51m	11′5″ × 11′6″
Bedroom 3	2.80 x 2.58m	9′ 2″ x 8′ 5″
Bathroom	2.33 x 2.01m	7' 7" x 6′ 7"

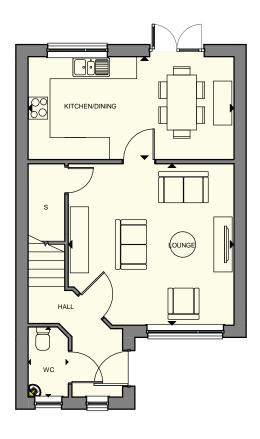


## ALAMANDA 3 bedroom detached villa

- Lounge
- Kitchen/Dining
- 2 double bedrooms
- 1 single bedroom
- Family bathroom

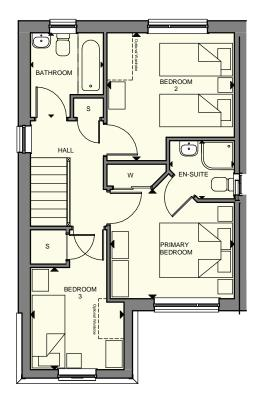


### **Alamanda**



#### **GROUND FLOOR**

Lounge	4.40 x 4.52m	14′ 5″x 14′ 10″
Kitchen / Dining	2.80 x 5.61m	9′ 2″x 18′ 5″
wc	1.91 x 1.10m	6′ 3″x 3′ 7″



<b>Primary Bedroom</b>	3.01 x 3.42m	9′10″ x 11′2″
En-Suite 1	1.60 x 1.78m	5′ 3″ x 5′ 10″
Bedroom 2	3.52 x 3.51m	11′6″ x 11′ 6″
Bedroom 3	2.80 x 2.58m	9′ 2″ x 8′ 5″
Bathroom	2.33 x 2.01m	7' 7" x 6' 7"

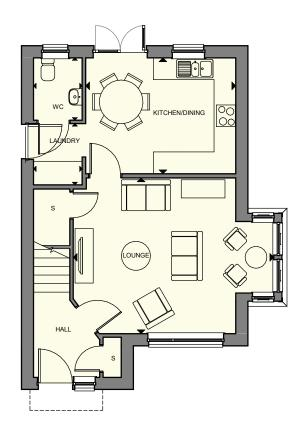


## LAVENDER 3 bedroom detached villa

- Lounge
- Kitchen/Dining
- Laundry
- 2 double bedrooms
- 1 single bedroom
- Family bathroom

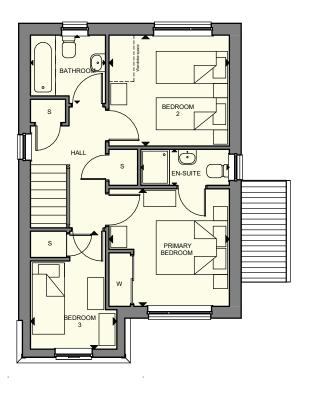


### Lavender



#### **GROUND FLOOR**

Lounge	4.29 x 5.48m	14′ 1″ x 18′ 0″
Kitchen / Dining	3.19 x 4.13m	10′ 6″ x 16′ 7″
Laundry	1.63 x 1.34m	5′4″x 4′ 5″
wc	1.78 x 1.34m	5′10″x 4' 5″



Primary Bedroom	3.29 x 3.37m	10′10″ x 11′1″
En-Suite 1	1.01 x 2.47m	3′ 4″ x 8′ 2″
Bedroom 2	3.10 x 3.37m	10′ 2″ x 11′ 1″
Bedroom 3	3.30 x 2.42m	10′10″ x 7′11″
Bathroom	1.91 x 2.10m	6′ 4″ × 6′ 11″

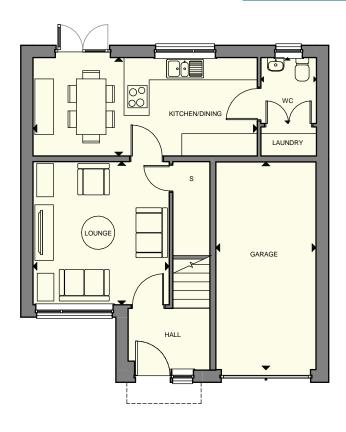


## MAPLE 4 bedroom detached villa

- Lounge
- Kitchen/Dining
- 3 double bedrooms
- 1 single bedroom
- Family bathroom
- Integral garage

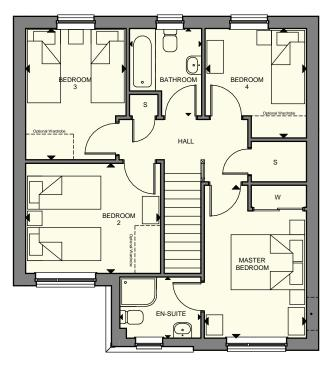


### Maple



#### **GROUND FLOOR**

Lounge	3.68 x 3.86m	12′0″ x 12′ 8″
Kitchen / Dining	2.66 x 6.05m	8′ 8″ x 19′10″
wc	1.78 x 1.50m	5′ 10″ × 4′ 11″
Garage	5.60 x 2.70m	18′ 4″ x 8′ 10″



Master Bedroom	4.16 x 2.78m	13′ 7″ x	9′ 1″
En-Suite 1	2.20 x 1.66m	7′ 3″ x	5′ 5″
Bedroom 2	3.68 x 3.00m	12′ 0″ x	9′10″
Bedroom 3	3.58 x 2.73m	11′ 8″ x	8′ 11″
Bedroom 4	2.76 x 2.98m	9' 0" x	9′ 9″
Bathroom	2.38 x 1.96m	7′ 9″ x	6′ 5″



## WISTERIA 4 bedroom detached villa

- Lounge
- Kitchen/Dining
- Laundry
- 3 double bedrooms
- 1 single bedroom
- Family bathroom
- Integral garage

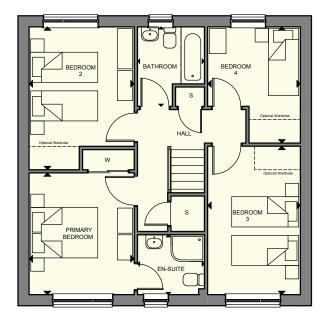


### Wisteria



#### **GROUND FLOOR**

Lounge	4.78 x 4.14m	15′ 8″ x 13′ 7″
Kitchen / Dining	3.09 x 5.23m	10′ 1″ x 17′ 2″
Laundry	2.23 x 1.57m	7′ 3″ x 5′ 2″
wc	2.23 x 1.10m	7′ 3″ x 3′ 7″
Garage	5.60 x 2.70m	18'4" x 8'10"



Primary Bedroom	3.63 x 3.14m	11′11″ x 10′ 3″
En-Suite 1	1.79 x 2.00m	5′10″ x 6′ 7″
Bedroom 2	4.26 x 3.14m	13'11" x 10'3"
Bedroom 3	4.43 x 2.76m	14′ 6″ x 9′ 1″
Bedroom 4	3.47 x 2.77m	11' 4" x 9' 1"
Bathroom	2.37 x 2.00m	7′ 9″ x 6′ 7″



## LABURNUM 4 bedroom detached villa

- Lounge
- Kitchen/Dining
- Laundry
- 4 double bedrooms
- Family bathroom
- Integral garage

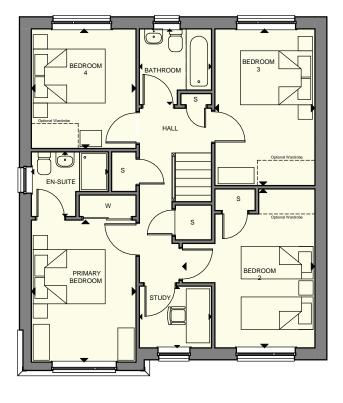


### Laburnum



#### **GROUND FLOOR**

Lounge	6.02 x 3.90m	19′ 9″ x 12′ 9″
Kitchen / Dining	3.08 x 5.89m	10′ 1″ x 19′ 4″
Laundry	1.72 x 1.88m	5′ 7″ x 6′ 2″
wc	1.27 x 1.88m	4' 2" x 6' 2"
Garage	5.60 x 2.70m	18' 4" x 8' 10"



Primary Bedroom	3.94 x 2.90m	12′11″ x 9′ 6″
En-Suite 1	1.80 x 2.13m	5′ 10″ x 7′ 0″
Bedroom 2	4.41 x 3.69m	14′ 5″ x 12′ 1″
Bedroom 3	4.35 x 2.78m	14′ 3″ x 9′ 1″
Bedroom 4	3.32 x 2.90m	10' 10" x 9' 6"
Study	1.71 x 2.00m	5′ 7″ x 6′ 7″
Bathroom	2.16 x 2.00m	6′11″ x 6′ 7″

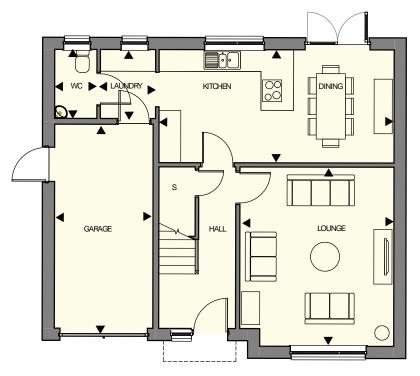


## HIBISCUS 4 bedroom detached villa

- Lounge
- Open plan Kitchen/Dining
- Laundry
- Primary bedroom with En-suite
- 3 further double bedrooms
- Flexible study / nursery space
- Family bathroom
- Integral garage

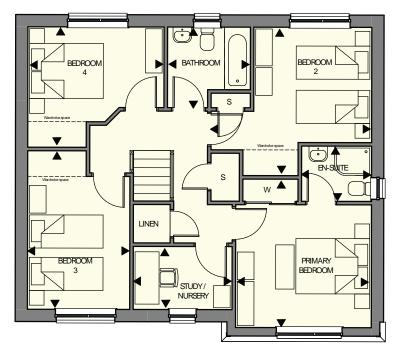


### Hibiscus



#### **GROUND FLOOR**

Lounge	4.93 x 4.24m	16′ 2″ x 13′11″
Kitchen / Dining	3.11 x 6.47m	10′ 2″ x 21′ 2″
Laundry	1.90 x 1.52m	6′ 3″ x 5′ 0″
wc	1.90 x 1.16m	6′ 3″ x 3′ 10″
Garage	5.60 x 2.70m	18'4" x 8' 10"



Primary Bedroom	3.34 x 3.69m	10′11″ x 12′ 1″
En-Suite 1	1.50 x 1.90m	4′ 11″ x 6′ 3″
Bedroom 2	3.13 x 3.20m	10′ 3″ x 10′ 6″
Bedroom 3	4.31 x 2.78m	14′ 1″ x 9′ 1″
Bedroom 4	3.27 x 3.70m	10' 9" x 12'1"
Study/Nursery	1.71 x 2.68m	5′ 7″ x 8′ 9″
Bathroom	2.19 x 2.25m	7′ 2″ x 7′ 4″

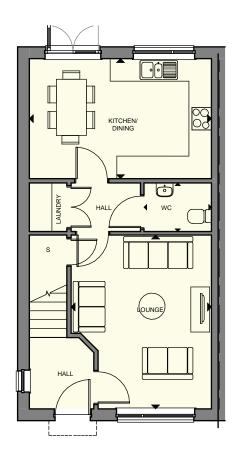


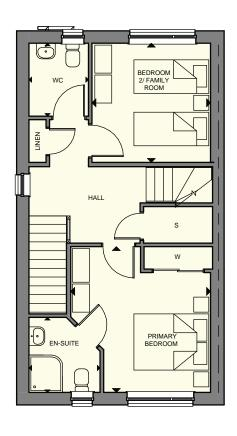
## BEGONIA 4 bedroom townhouse

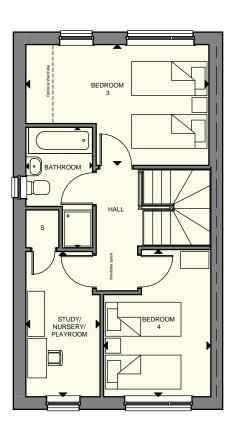
- Lounge
- Kitchen/Dining
- Laundry
- 4 double bedrooms
- Study/Nursery/Playroom
- Family bathroom



## Begonia







#### **GROUND FLOOR**

Lounge	4.63 x 3.74m	15′ 2″ x 12′ 3″
Kitchen / Dining	3.20 x 4.86m	10′ 6″ x 15′11″
WC 1	1.29 x 1.80m	4′ 3″x 5′ 11″

#### **FIRST FLOOR**

Primary Bedroom	3.90 x 3.74m	12′ 9″ x 12′ 3″
En-Suite 1	2.00 x 1.90m	6′ 7″ x 6′ 3″
Bedroom 2	3.20 x 3.17m	10′ 6″ x 10′ 4″
WC 2	1.95 x 1.59m	6′ 5″ x 5′ 2″

#### **SECOND FLOOR**

Bedroom 3	3.20 x 4.86m	10′ 6″ x 15′ 11″
Bedroom 4	3.90 x 2.84m	12′ 9″ x 9′ 4″
Study / Nursery	3.85 x 1.97m	12′ 7″ × 6′ 5″
Bathroom	3.20 x 1.77m	10′ 6″ x 5′10″



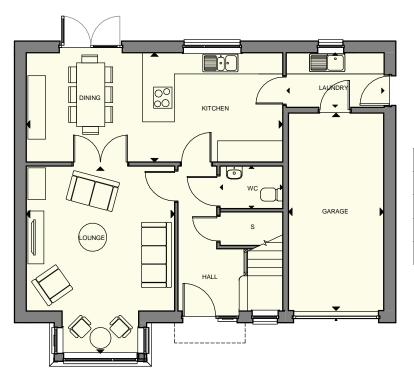


## JACARANDA 5 bedroom detached villa

- Lounge
- Kitchen/Dining
- Laundry
- 4 double bedrooms
- Single bedroom
- Family bathroom
- Integral garage

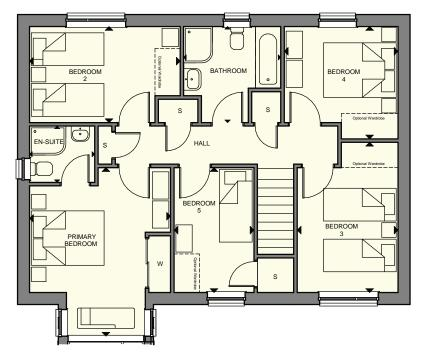


### Jacaranda



#### **GROUND FLOOR**

Lounge	5.31 x 4.21m	17′ 5″ x 13′ 9″
Kitchen / Dining	3.10 x 7.28m	10' 2" x 23'10"
Laundry	1.55 x 2.78m	5′ 1″ x 9′ 1″
wc	1.21 x 1.78m	3'11" x 5'10"
Garage	5.60 x 2.70m	18'4" x 8'10"



Primary Bedroom	4.64 x 3.89m	15′3″ x 12′9″
En-Suite 1	1.55 x 1.80m	5′ 1″ x 5′10″
Bedroom 2	2.65 x 4.15m	8′ 8″ x 13′ 7″
Bedroom 3	4.13 x 2.79m	13′ 7″ x 9′ 1″
Bedroom 4	3.10 x 3.13m	10' 2" x 10'3"
Bedroom 5	3.44 x 2.20m	11′ 3″ x 7′ 2″
Bathroom	2.68 x 2.65m	8′ 9″ x 8′ 8″



## OLEANDER 4 bedroom detached villa

- Lounge
- Kitchen/Dining
- Laundry
- 4 double bedrooms
- Family bathroom
- Integral garage

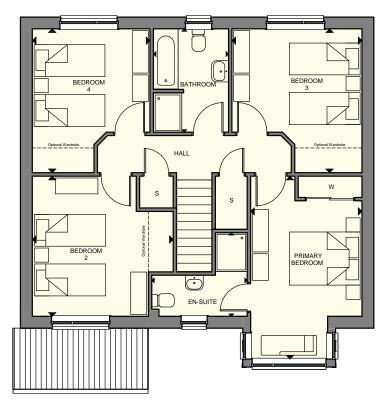


### Oleander



#### **GROUND FLOOR**

Lounge	5.97 x 4.12m	19′ 7″ x 13′ 6″
Kitchen / Dining	3.85 x 7.35m	12′7″ x 24′ 1″
Laundry	2.32 x 1.86m	7′ 7″ x 6′ 1″
wc	1.44 x 1.86m	4′ 8″ x 6′ 1″
Garage	5.60 x 2.70m	18′ 4″ x 8′ 10″



Primary Bedroom	5.20 x 3.12m	17'0" x 10'3"
En-Suite 1	2.36 x 2.72m	7′ 9″ x 8′ 11″
Bedroom 2	3.96 x 3.98m	12′11″ x 13′ 0″
Bedroom 3	4.06 x 3.67m	13′ 4″ x 12′ 0″
Bedroom 4	4.06 x 3.32m	13' 4" x 10' 11"
Bathroom	2.92 x 2.12m	9′7″ x 6′11″

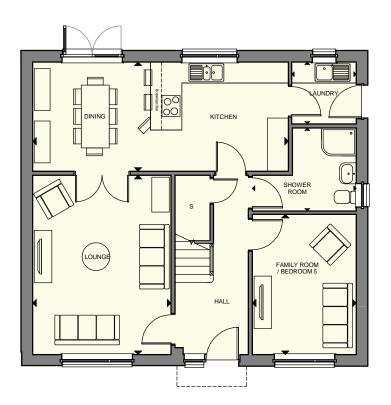


## ORCHID 5 bedroom detached villa

- Lounge
- Kitchen/Dining
- Laundry
- 5 double bedrooms
- Family bathroom
- Ground floor shower room

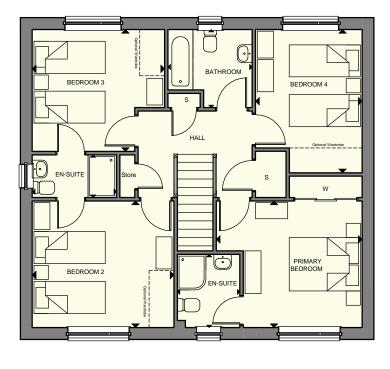


### **Orchid**



#### **GROUND FLOOR**

Lounge	5.14 x 3.96m	16'10" x 13' 0"
Kitchen / Dining	3.13 x 7.33m	10′ 3″ x 24′ 0″
Laundry	1.78 x 1.85m	5′ 10″ x 6′ 1″
Shower Room	2.38 x 2.98m	7′ 9″ x 9′ 9″
Family Room	4.02 x 2.98m	13′ 2″ x 9′ 9″
<b>Detached Garage</b>	7.00 x 3.00m	22'10" x 9'8"



Primary Bedroom	3.56 x 4.10m	11′ 8″ x 13′ 5″
En-Suite 1	2.06 x 1.76m	6′ 9″ x 5′ 9″
Bedroom 2	3.56 x 3.98m	11′ 8″ × 13′ 1″
En-Suite 2	1.20 x 2.37m	3′11″ x 7′ 9″
Bedroom 3	3.43 x 3.72m	11'3" x 12'2"
Bedroom 4	4.03 x 3.00m	13′2″ x 9′10″
Bathroom	2.20 x 2.37m	7′ 2″ x 7′9″

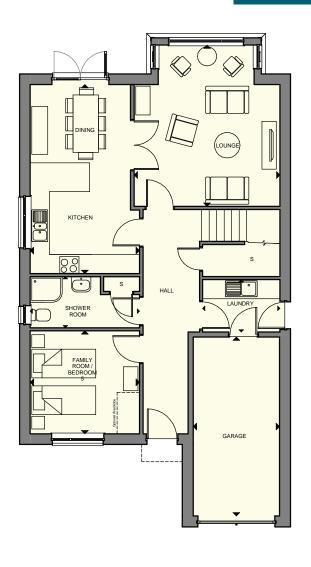


## JAPONICA 5 bedroom detached villa

- Lounge
- Kitchen/Dining
- Laundry
- 5 double bedrooms
- Family bathroom
- Ground floor shower room
- Integral garage



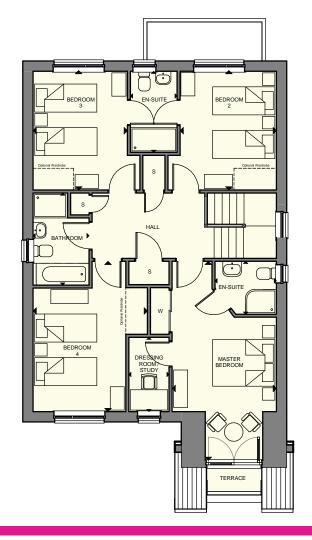
## **Japonica**



#### **GROUND FLOOR**

Lounge	5.05 x 4.56m	16′7″ x 14′ 11″
Kitchen / Dining	5.92 x 3.42m	19′5″ x 11′ 2″
Laundry	1.64 x 2.42m	5′ 4″ x 7′ 11″
Shower Room	1.60 x 3.42m	5′ 3″ x 11′ 2″
Family Room	3.23 x 3.42m	10′ 7″ x 11′ 2″
Garage	5.60 x 2.70m	18′4″ x 8′10″

Master Bedroom	6.39 x 3.35m	20'11" x 11'0"
En-Suite 1	1.70 x 1.97m	5′ 7″ x 6′ 5″
<b>Dressing Room</b>	2.39 x 1.30m	7′ 10″ x 4′ 3″
Bedroom 2	3.82 x 3.49m	12'6" x 11'5"
En-Suite 2	2.60 x 1.50m	8' 6" x 4'11"
Bedroom 3	3.82 x 3.43m	12′6″ x 11′3″
Bedroom 4	4.83 x 3.68m	15′10″ x 12′0″
Bathroom	3.00 x 1.80m	9′ 8″ x 5′ 11″





## AZALEA 5 bedroom detached villa

- Lounge with bay window
- Open plan Kitchen/Dining
- Laundry
- Primary bedroom with Juliette balcony
- 4 further double bedrooms
- Family bathroom
- 2 En-suites
- Ground floor shower room
- Integral double garage



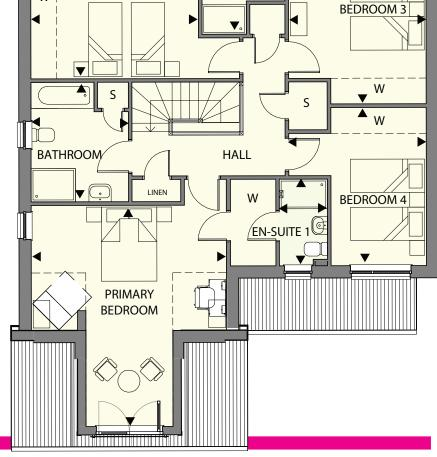
### Azalea



#### **GROUND FLOOR**

Lounge	6.17	Х	3.80m	20′ 3″	х	12′5"	
Kitchen / Dining	3.72	х	8.86m	12′ 2″	X	29′0″	
Family / Bed 5	4.08	Х	2.61m	13′ 4″	Х	8′ 7″	
Laundry	1.80	Х	1.73m	5′11″	Х	5' 8"	
Shower Room	1.61	х	2.18m	5′ 3″	х	7′ 1″	
Garage	7.00	х	5.27m	22'11"	х	17'3"	

<b>Primary Bedroom</b>	5.98 x	5.28m	19' 7"	X	17′ 3″
En-Suite 1	2.34 x	1.50m	7′ 8″	Х	4'11"
Bedroom 2	3.73 x	5.64m	12′ 3″	х	18' 6"
En-Suite 2	2.54 x	2.24m	8' 4"	Х	7′ 4″
Bedroom 3	4.43 x	3.72m	14' 6"	х	12′ 2″
Bedroom 4	4.28 x	3.72m	14′ 0″	х	12′ 2″
Bathroom	3.23 x	2.63m	10′ 7″	Х	8′ 7″









Just off Hebridean Gardens, Crieff, PH7 3BP

#### Travel to & from Crieff by car (miles)

Distances are approximate and may vary depending on which route is taken

Perth - 18

Stirling - 22

Dunfermline - 32

Dundee - 40

Glasgow - 47

St Andrews - 50

Edinburgh - 60

Telephone: 01764 910359 Email: sales@campionhomes.com

#### **HEAD OFFICE**

Campion Homes
Pitreavie Drive
Pitreavie Business Park
Dunfermline
KY11 8US

01383 432600 sales@campionhomes.com

