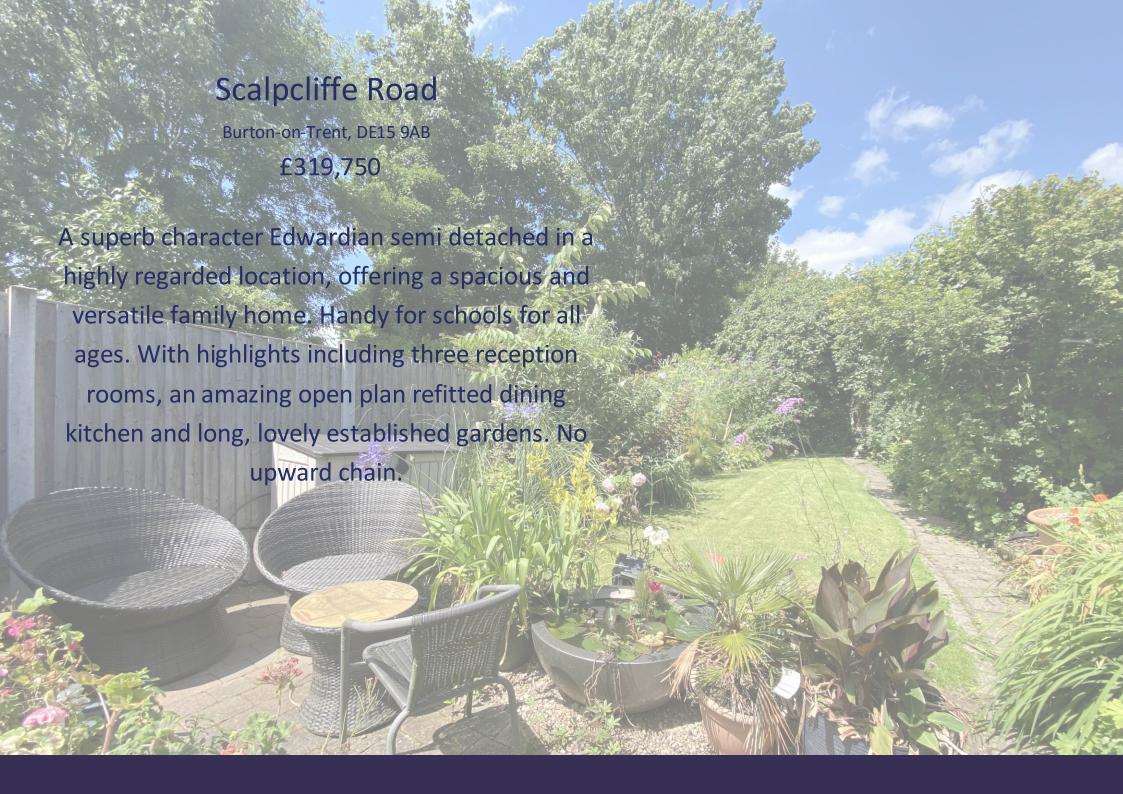
Scalpcliffe Road

Burton-on-Trent, DE15 9AB









Situated in a sought after address, popular for its character properties is this impressive Edwardian semi detached home. Offering a superb blend of character living with a modernised interior comfortable to live in, in an excellent location with schools for all ages close by, together with being just a few minutes drive away from Burton-on-Trent town centre, close to popular pubs and with the advantage of no upward chain.

Set behind a block paved driveway with steps rising up to a pretty, established front garden, a front entrance door opens into the porch which in turn leads throughto a stunning character hallway with period style tiled floor, staircase rising off to the first floor and doors leading off.

The ground floor features three reception rooms allowing plenty of flexibility, perfect for a family. To the right the first reception room offers a lovely light and spacious lounge with fire surround providing the focal point and deep bay window framing views to front.

The second reception room offers an ideal work from homes pace/family room or teenagers TV room with window, and the third reception room has French doors to side together with fitted storage and a skylight pouring in plenty of natural light. This would make an ideal dining room.

The highlight of the ground floor is the superb open plan extended and refitted dining kitchen with skylights, and views over the rear gardens, along with French doors opening out to the rear. There is a tiled floor through and plenty of space for a dining table and sofas making this a perfect space for the family to get together or for entertaining. Fitted out with a range of base and eye level units with work surfaces over, with a gas hob, double oven, extractor hood, space for further appliances, ceramic sink and drainer and door leading through to a guest WC with close coupled WC and wash hand basin.

The first floor landing has a second staircase leading off to a loftstyle fourth bedroom. On the first floor there are three bedrooms, the first of which is a large master bedroom with two front facing windows and fitted wardrobes providing useful storage. The second bedroom offers a generous double with fitted storage and window framing views to rear. The rear portion of the landing leads to a good size single bedroom with side facing window, again with fitted storage, and a well appointed family bathroom with modern white suite comprising panelled bath, shower cubicle, WC, wash basin and chrome towel radiator.

There is a generously sized loft style bedroom with dormer window, with the stairwell also having a hatch leading to useful loft space.

The property also has the benefit of established rear gardens, beginning with a lovely paved terrace ideal for outside dining. There is an outhouse providing useful storage. The garden itself features shaped lawns with well established colourful borders rising up to a summer house with power and light, and greenhouse plus two sheds with a vegetable patch at the top of the garden. There is a side entrance via a gate.

Tenure: Freehold (purchasers are advised to satisfy themselves as to the tenure via their legal representative).

Property construction: Standard **Parking**: Driveway **Electricity supply**: Mains **Water supply**: Mains

Sewerage: Mains Heating: Mains gas

(Purchasers are advised to satisfy themselves as to their suitability).

Broadband type: TBC

See Ofcom link for speed: https://checker.ofcom.org.uk/

Mobile signal/coverage: See Ofcom link https://checker.ofcom.org.uk/ Local Authority/Tax Band: East Staffordshire Borough Council / Tax Band D Useful Websites: www.gov.uk/government/organisations/environment-agency

Our Ref: JGA23072024






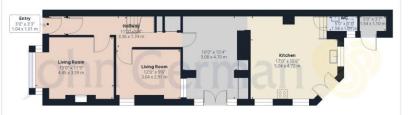














Ground Floor Floor 1

Approximate total area⁽¹⁾

1569.81 ft² 145.84 m²

Reduced headroom

10.33 ft² 0.96 m²

130 Andrew 137 Andrew 137 Andrew 138 Andrew

(1) Excluding balconies and terraces

(ii) Reduced headroom (below 1.5m/4.92ft)

While every attempt has been made to ensure accuracy, all measurements are approximate, not to scale. This floor plan is for illustrative purposes only.

GIRAFFE**360**

Floor 2





These particulars do not constitute an offer or a contract neither do they form part of an offer or contract. The vendor does not make or give and Messrs. John German nor any person employed has any authority to make or give any representation or warranty, written or oral, in relation to this property. Whilst we endeavour to make our sales details accurate and relable, if there is any point which is of particular importance to you, please contact the office and we will be pleased to check the information for you, particularly if contemplating travelling some distance to view the property. None of the services or appliances to the property have been tested and any prospective purchasers should satisfy themselves as to their adequacy prior to committing themselves to purchase.

Referral Fees

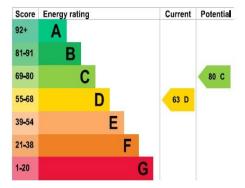
John German

Mortgage Services - We routinely refer all clients to APR Money Limited. It is your decision whether you choose to deal with APR Money Limited. In making that decision, you should know that we receive on average £60 per referral from APR Money Limited.

Conveyancing Services - If we refer clients to recommended conveyancers, it is your decision whether you choose to deal with this conveyancer. In making that decision, you should know that we receive on average £150 per referral.

Survey Services - If we refer clients to recommended surveyors, it is your decision whether you choose to deal with this surveyor. In making that decision, you should know that we receive up to £90 per referral.

The property information provided by John German Estate Agents Ltd is based on enquiries made of the vendor and from information available in the public domain. If there is any point on which you require further darification, please contact the office and we will be pleased to check the information for you, particularly if contemplating travelling some distance to view the property. Please note if your enquiry is of a legal or structural nature, we advise you to seek advice from a qualified professional in their relevant field.

























JohnGerman.co.uk Sales and Lettings Agent

Burton upon Trent | **Derby** | **East Leake** | **Lichfield**

Loughborough | Stafford | Uttoxeter

Ashbourne | Ashby de la Zouch | Barton under Needwood

John German 💖





