

Price £350,000 Freehold

- Three Bedroom End Of Terrace Popular Sompting Location House
- Garage En-Bloc
- Utility Space And Conservatory Close To Well Regarded
- Council Tax Band C

- Low Maintenance Rear Garden
- Schools
- EPC TBC

Welcome to Rectory Walk, Sompling, Lancing - a charming location for this delightful three-bedroom house,

Upon entering, you are greeted by a porch, leading to a good size entrance hall and further on to a lounge/diner, perfect for relaxing or entertaining guests. The property boasts three well-appointed bedrooms, offering ample space for a growing family or those in need of a home office.

The house features a modern bathroom, ensuring convenience and comfort for all residents. Additionally, the garage en-bloc provides extra storage space, a valuable asset in this sought-after area.

Situated close to well-regarded schools, this property is ideal for families looking to provide their children with a quality education. The low-maintenance rear garden is a tranquil retreat, perfect for enjoying a cup of tea on a sunny afternoon.

Furthermore, the utility room and conservatory add practically and charm to this already appealing home. Whether you are looking for a peaceful sanctuary or a place to host gatherings, this property offers the best of both worlds.

Don't miss out on the opportunity to make this house your home - schedule a viewing today and experience the warmth and comfort that Rectory Walk has to offer.

T: 01903 331737 E: lancing@robertluff.co.uk www.robertluff.co.uk



Accommodation

Front Door

To:

Porch

Internally door leading to:

Entrance Hall

Carpet, radiator stairs leading to first floor, doors to:

Lounge/Diner 10'10 x 25'04 (3.30m x 7.72m)

Carpet, radiator, double glazed bay window, doors to:

Conservatory

Carpet, double glazed window and patio doors to garden

Kitchen

Vinyl flooring, range of eye and base level units with work surfaces, space for washing machine, integrated oven with hob over and extractor hood, double glazed window, door to:

Utility Room

lean to space for additional kitchen cupboards, door leading to garden

First Floor Landing

Carpet, airing cupboard, double glazed window, loft access, doors to:

Bedroom 11'10 x 8'11 (3.61m x 2.72m)

Carpet. double glazed window, radiator

bedroom 13'00 x 10'06 (3.96m x 3.20m)

Carpet, double glazed window,

Bedroom 6'08 x 9'10 (2.03m x 3.00m)

Carpet, double glazed window, built in storage

Bathroom

Tiled floor, double glazed window, low level flush w/c, bath with shower over, heated towel rail

Outside

Garden

Enclosed via fencing, mainly laid to patio with artificial grass, rear access to garage compound

Garage

En bloc, with power and light, up and over door



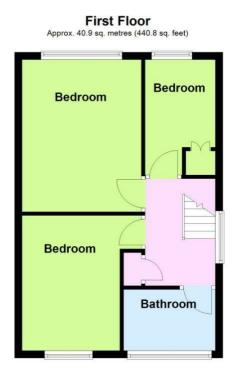








Ground Floor
Approx. 55.8 sq. metres (600.9 sq. fe





Total area: approx. 96.8 sq. metres (1041.7 sq. feet)





The information provided about this property does not constitute or form any part of an offer or contract, nor may it be regarded as representations. All interested parties must verify accuracy and your solicitor must verify tenure/lease information, fixtures and fittings and, where the property has been extended/converted, planning/building regulation consents. All dimensions are approximate and quoted for guidance only as are floor plans which are not to scale and their accuracy cannot be confirmed. References to appliances and/or services does not imply that they are necessarily in working order or fit for the purpose.