


Asking Price £575,000 Freehold

- First Floor Bathroom
- Fantastic Open Plan Kitchen/Diner
- West Facing Garden
- FPC: D

- Fine Detached Chalet Residence Four Double Bedrooms Two With Walk In Wardrobes
 - Ground Floor Shower Room
 - Spacious Lounge
 - · Ample Parking & Garage
 - Council Tax Band

We are delighted to welcome to the market this incredibly spacious and very well presented detached chalet style home, located toward the end of a residential Cul-de-sac in South Lancing, just a few hundred yards from the beach and Brooklands Parkl Lancing village centre and mainline railway station are within walking distance and the 700 bus service passes along Brighton Road providing easy access to Shoreham, Brighton, Worthing and beyond. The generous accommodation comprises: Entrance porch, entrance hall, living room, open plan fitted kitchen/dining room, utility area, two double ground floor bedrooms, ground floor shower room, first floor landing, two further double bedrooms - both with walk in dressing rooms and a beautiful family bathroom. Outside, there is an attractive, West facing rear garden, ample off street parking and a long private driveway to garage. VIEWING ESSENTIAL!!











Accommodation

Entrance Porch

Double glazed door to front, tiled floor, inner door to:

Entrance Hall

Coving, wood effect flooring, radiator.

Lounge 21'9" x 12'1" (6.63m x 3.68m)

Double glazed windows to front & side, coving, television aerial point, wood effect flooring, two radiators, stairs rising to first floor.

Kitchen/Diner 20'5" x 17' max, narrowing to 14'2" (6.22m x 5.18m max, narrowing to 4.32m)

Double glazed windows to rear & side, double glazed bi-fold doors to rear, range of fitted wall & base level units, wood block worksurfaces incorporating single drainer one and a half bowl sink unit with mixer tap, 5 burner gas hob with extractor hood over, electric oven, integrated fridge/freezer and dishwasher, built in seating area, radiator, lantern window, downlighters.

Utility Room

Double glazed window to side, double glazed door to rear, space & plumbing for washing machine and tumble dryer.

Bedroom 15'10" x 8' (4.83m x 2.44m)

Double glazed window to front, wall mounted consumer unit, radiator.

Bedroom 12'1" x 10'5" (3.68m x 3.18m)

Double glazed window to side, coving, radiator.

Shower Room

Double glazed window to side, large shower enclosure, vanity unit with inset wash hand basin and drawer under, close coupled WC, Fully filed walls, heated towel rail.

First Floor Landing

Bedroom 13'10" x 13' (4.22m x 3.96m)

Double glazed windows to side, radiator.

Dressing Room 13'10" x 5'2" (4.22m x 1.57m)

Double glazed window to front.

Bedroom 13'10" x 13' (4.22m x 3.96m)

Double glazed windows to sides, radiator.

Dressing Room 13' x 3'7" (3.96m x 1.09m)

Double glazed window to rear.

Outside

West Facing Rear Garden

Decked terrace with undercover entertainments area, lawn, patio, raised flowerbed and feature boat flowerbed, fence enclosed with side access via gate.

Driveway

Long private driveway leading to:

Garage

Electric door, power, light, window to rear, double glazed personnel door to side.





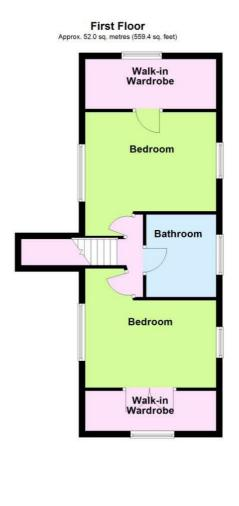




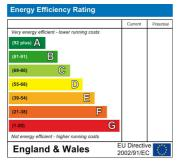


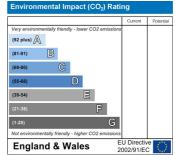






Total area: approx. 148.1 sq. metres (1594.3 sq. feet)





The information provided about this property does not constitute or form any part of an offer or contract, nor may it be regarded as representations. All interested parties must verify accuracy and your solicitor must verify tenure/lease information, fixtures and fittings and, where the property has been extended/converted, planning/building regulation consents. All dimensions are approximate and quoted for guidance only as are floor plans which are not to scale and their accuracy cannot be confirmed. References to appliances and/or services does not imply that they are necessarily in working order or fit for the purpose.