

ACERO

PRIME OFFICE SUITE TO LET

FLEXIBILITY SPACE FROM 4,000 – 11,626 SQ FT CONCOURSE WAY, SHEFFIELD, S1 2BJ

An inspirational environment

Acero offers a building that provides a platform for your business to perform productively and profitably. Acero also offers an address and location that sets you apart from your competition.

Here are just a few of our neighbours:

CERTARAO

ATKINS



International Workplace Group

Kennedys





G egress

• SPACES.



nocn

Green Credentials

EPC A rated BREEAM 'Excellent' design Gas free by design

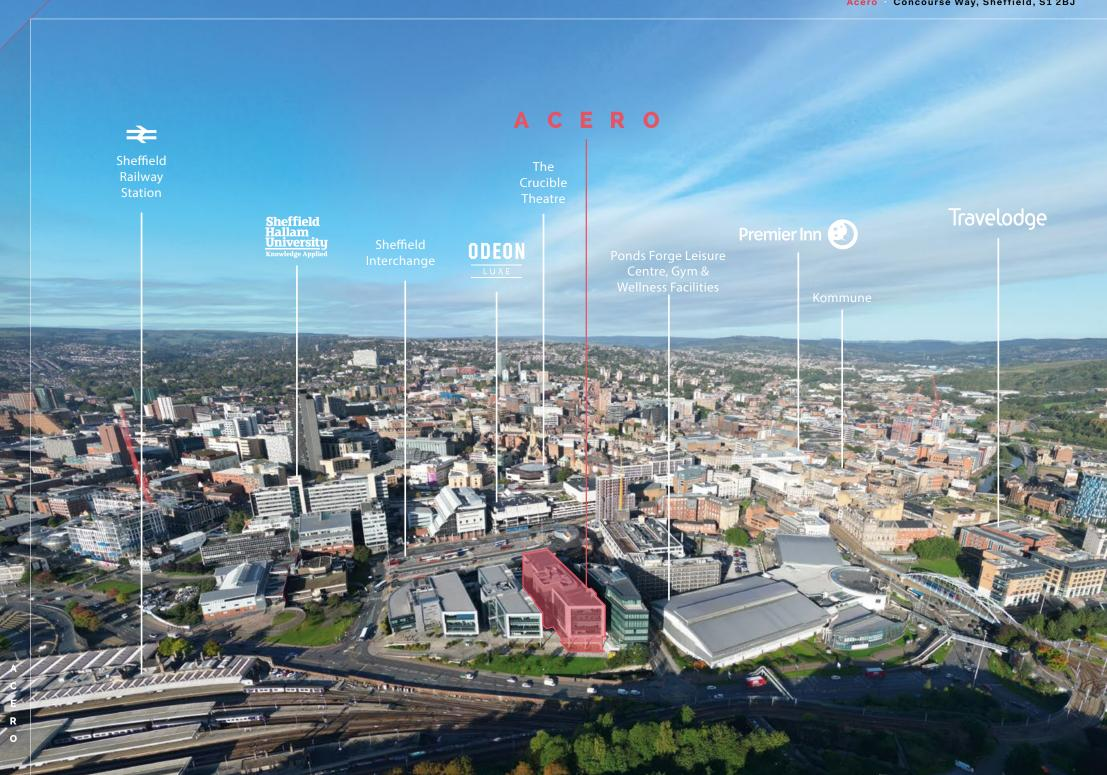
Green travel provisions High quality showers and changing areas Lockers and drying room areas

Specification

Fully DDA compliant 24 hour access LED Lighting throughout Air conditioning Showers Lifts

Car parking Full hight atrium reception Raised access floors throughout Suspended ceilings Flexible floor plates, easy to sub-divide





The buzz of Sheffield

Acero · Sheffield

Concourse Way, Sheffield, S1 2BJ

Sheffield DC sits directly opposite the City's main railway station and its Supertram stop and adjacent to the Sheffield bus interchange. It offers local coffee shops and boutiques, within 10-15 minutes' walk of the building.

The Fitzalan Square/Ponds Forge Supertram stop is only 5 minutes' walk away. Reaching Acero by car is just as easy. Park Square roundabout is only 300 yards away, leading to Junction 33 of the M1, only 7 minutes away via Sheffield Parkway, and Junction 34 of the M1 at Meadowhall, only 12 minutes away.

The prominence and convenience of Sheffield DC will benefit your clients, your staff and your business – and encourage 'green travel'.

"Sheffield: 5th best connected city by rail outside of London." **www.independant.co.uk**

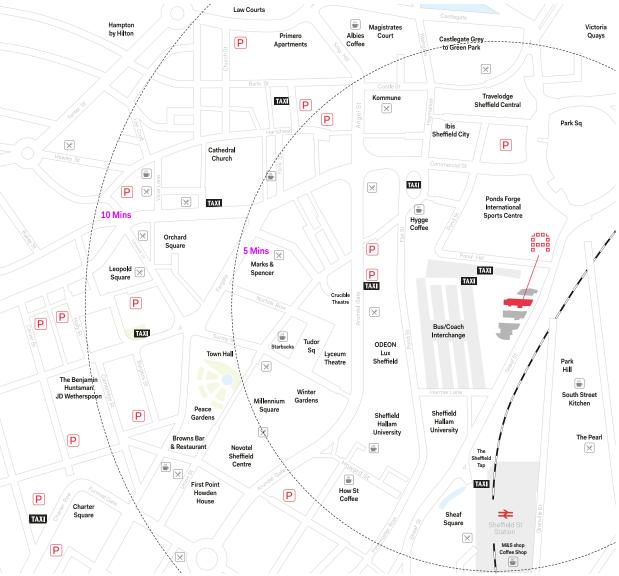
Sheffield is just 2 hours from London and 3 hours 30 minutes' from Edinburgh,

The mainline station in Sheffield offers an impressive entry to the city, with fast direct links from London St Pancras International departing every 30 minutes' from early morning to late at night and an abundance of close by amenities.










Acero was built to provide Grade A office space, designed with the occupants in mind.













Schedule of Areas

Flexibility, space from 4,000 – 11,626 sqft to let

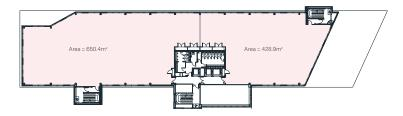
1,067
1,080
1,292
1,292
1,365
1,365

80,326 Sq Ft

7,462 Sq M

Typical Floor Plan

Total



With large flexible floor plates in a super-prime city centre location, it will deliver both prominence and prestige. Acero offers a building that will provide a platform for your business to perform productively and efficiently.

The building is located adjacent to both the main rail station and bus interchange with on-site car parking and a dedicated cycle hub, making this an unrivalled accessible city centre location.











^{*}All measurements on a Net Internal Basis







Rob Darrington

+ 44 (0) 114 273 8857

ob@cppartners.co.uk

Tim Bottrill

+ 44 (0) 114 299 3121

tim@colloco.c

Peter Whiteley

+ 44 (0) 114 272 9750

peter.whiteley@knightfrank.com

A C E R O

Acero, Concourse Way, Sheffield, S1 2BJ

Term

A new lease on offer the terms of which are to be agreed.

Rent & Rates

Rent upon application.