



Bear Estate Agents are delighted to bring to the market this attractive and extended house which is located on the popular Earls Hall development. The property enjoys multiple living areas to the ground floor along with a picturesque garden measuring 80ft in length and a independent driveway to the front for two cars.

- Attractive & Traditional
  Three Bedrooms Family Home
- 80ft West Facing Garden
- Conservatory/Utility Room & Guest w.c
- Kitchen/Breakfast Room
- Earls Hall Catchment

- Garage & Independent Driveway
- Three Reception Rooms
- Large Family Bathroom/w.c
- Close to All Major Amenities

# **Parkstone Drive**

Southend-on-Sea £475,000









# **Parkstone Drive**









The accommodation comprises: Entrance hallway, two large reception rooms, spacious kitchen/breakfast room with access onto a conservatory/utility room, quest w/c, further reception/hobby room. To the first floor there are three bedrooms and a large modern four piece family bathroom.

The property further benefits from double glazed windows, gas central heating, a beautifully maintained and manicured garden measuring 80ft in length along with an independent

Parkstone Drive is a highly sought after residential location which provides easy access to great schools, major train links, iconic parks and the seafront. Southend City Centre is also within

#### Frontage

An independent block paved driveway provides parking for two cars with a pretty dwarf brick wall boundary and mature shrubs

#### **Entrance Hallway**

15'8 x 5'4

Feature Composite entrance door leads into the entrance hallway, high ceiling, obscured double glazed lead light window to the front aspect, quality wood flooring, stairs to the first floor with under stairs storage cupboard, doors to

#### **Formal Dining Room**

High Ceilings with decorative ceiling rose, double glazed bay window to the front aspect, quality wood effect flooring, double radiator, feature fireplace with quality stone and half decorative wood around, inset storage shelving with cupboards under

#### **Living Room**

High ceiling with feature decorative ceiling rose, two radiators, stunning gas fireplace with granite half and marble effects around, arch access leads onto the sitting area.

#### **Sitting Area**

Double glazed window to the side aspect, double glazed sliding doors onto the rear overlooking and leading out onto the garden.

#### Kitchen/Breakfast Room

Smooth ceiling, double glazed window to the rear aspect, obscured double glazed door leading onto the conservatory, tiling to walls and floors. A modern kitchen comprises a range of quality base and wall level storage units, complemented with rolled edge worktops, inset one and a quarter bowl sink unit with mixer tap, feature five ring Neff gas hob with extractor hood above, built in Neff double oven, space for a dishwasher, integral space for a microwave, double radiator, feature curved breakfast bar, personal door to the garage.

#### Conservatory/Utility Room

Double glazed windows and french doors that lead onto and overlook the garden, quality vinyl flooring, power points. Roll edge worktops with space under for various utility appliances, storage cupboards with inset draws, feature exposed brick wall, doors to:

# Guest w.c

Double glazed window to the side aspect, tiling to floor. A modern white suite comprises of a w.c, sink unit with mixer tap and splashback tiling, radiator.

#### **Reception Room/Hobby Room**

Double glazed window to the side aspect overlooking the garden, double radiator, power points, this room offers multiple different uses including a potential fourth bedroom.

# First Floor Landing

Smooth ceiling, loft access, the loft has retractable ladder and vast amounts of space with potential to create a further bedroom (stpp), obscure double glazed window to the side aspect,

# **Bedroom One**

15'3 x 10'6

Feature double glazed lead light bay window to the front aspect, radiator, full width range of built in quality wardrobes with overhead storage.

Smooth high ceiling, double glazed window to the rear aspect providing a beautiful view of the garden, radiator, two sets of built in wardrobes with storage above.

#### **Bedroom Three**

Smooth high ceiling, double glazed lead light window to the front aspect, radiator, overhead storage cupboard, further built in storage cupboards.

### **Luxury Four Piece Bathroom**

Smooth ceilings with multiple inset downlighters, two obscured windows to the side aspect, quality tiling to floors and walls. A luxury white suite comprises of a sink unit with a storage cupboard underneath, w.c, panelled bath with feature mixer tap, large walk-in tiled enclosed shower with a wall mounted shower, chrome heated towel rail.













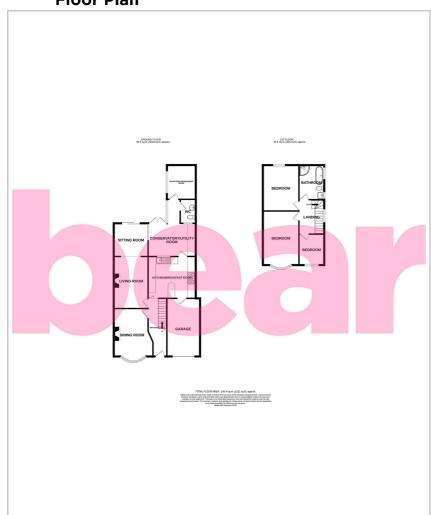








## Floor Plan

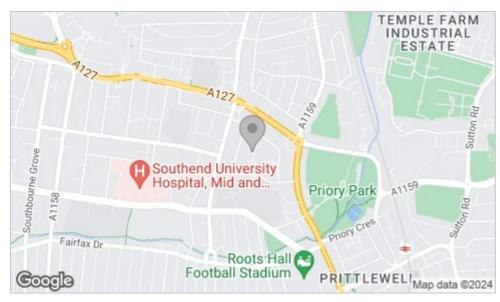








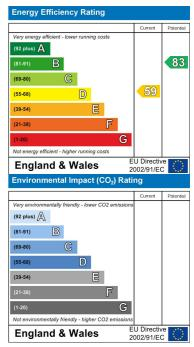
## Area Map



# **Viewing**

Please contact our Southend-on-Sea Office on 01702 811211 if you wish to arrange a viewing appointment for this property or require further information.

### **Energy Efficiency Graph**



These particulars, whilst believed to be accurate are set out as a general outline only for guidance and do not constitute any part of an offer or contract. Intending purchasers should not rely on them as statements of representation of fact, but must satisfy themselves by inspection or otherwise as to their accuracy. No person in this firms employment has the authority to make or give any representation or warranty in respect of the property.