Need a Mortgage in principle to make offers? Call us now for quick assistance!

0121 775 0101







Do you need to sell? **Start your journey now!**


Call us we can help.

01564 777 314

















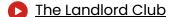




SCAN TO VIEW OUR **WEEKLY FILMS &**

Sneak Peeks

Every week, we unveil "Sneak Peeks," a feature showcasing exclusive properties before they hit Rightmove and other platforms.



Join our Landlord Club for weekly updates on legislation, market trends, and our Letting Director's 'Investment Pick of the Week' for optimal ROI.

HTSPMD

Tune into 'How's The Solihull Property Market Dom' weekly for a quick, insightful snapshot of the

The Mortgage Update

Get weekly insights and the best deals with our Mortgage Update, your shortcut to navigating the complex mortgage landscape confidently.





SCAN FOR MORE INFO

SIZE - 1712 Sq Ft **TENURE** - Freehold

COUNCIL TAX - Stratford Upon District Council - D BROADBAND - Upload Max 13 Mbps

Download Max 66 Mbps

MOBILE - EE, Three, 02

EPC - D

PARKING - Driveway Parking FLOODRISK - Very Low SERVICES - Mains COVENANTS - N/A

Are you an investor interested in expanding your portfolio?

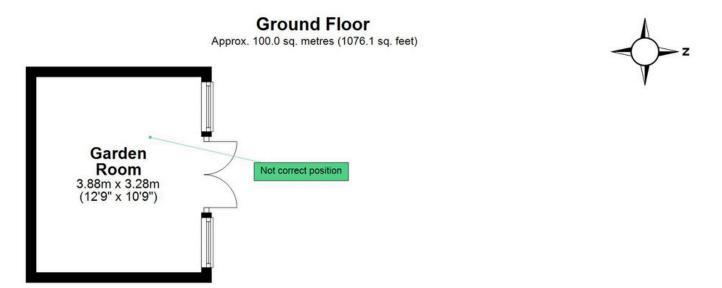
Call 01564 777 314 to provide your investment criteria for alerts.

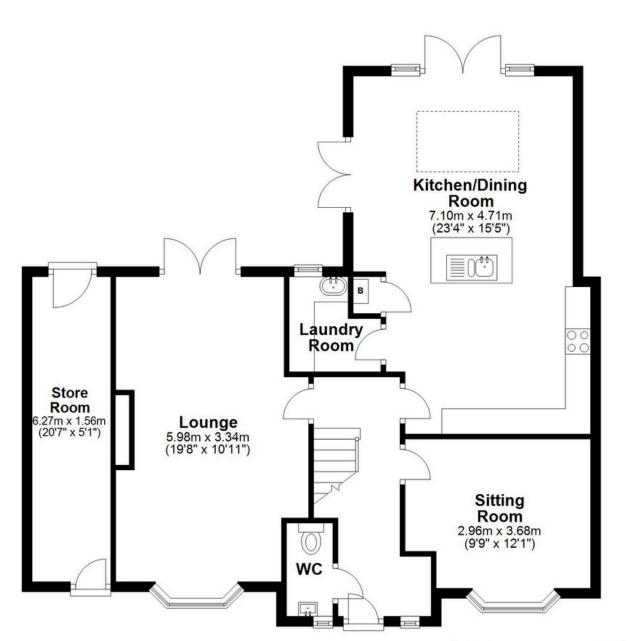
21 Aspley Heath Lane Offers Over £550,000

A beautifully modernized four-bedroom semi-detached house nestled in a serene semi-rural location. This property features a spacious lounge with an open fire, a large kitchen/living/dining area with underfloor heating, and a picturesque private garden. Offered with no upward chain, it boasts a large driveway and is perfect for families seeking a peaceful lifestyle.

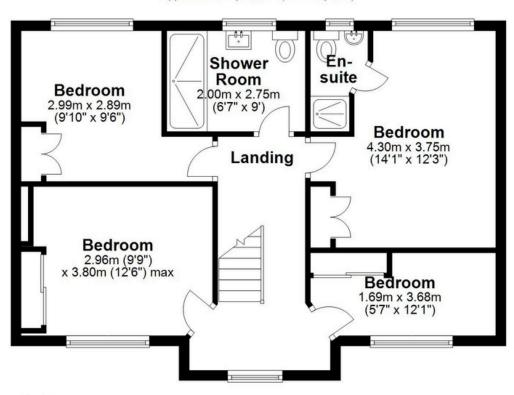
FEATURES

- Four Bedroom Semi Detached house
- Spacious Lounge with feature open fire
- Large Kitchen Living Dining Room
- Snug Room
- Good Size Private Garden
- Semi-Rural Location
- En Suite and Family Bathroom
- Large Driveway and Sumer House
- No Upward Chain





First Floor
Approx. 59.1 sq. metres (636.4 sq. feet)



Total area: approx. 159.1 sq. metres (1712.5 sq. feet)