

Seafield Drive, Wallasey

£345,000 Council Tax Band D EPC Rating E











What a beautifully cared for and commanding family home set over three floors! This six bedroom, two bathroom, semi-detached residence boasts lots of original features with tasteful upgrades and welcoming décor. Interior: vestibule, spacious and inviting hallway, shower room, sitting room, living room, dining room and kitchen on the ground floor. Off the first floor landing there are four bedrooms and family bathroom. On the second floor are a two further bedrooms. Exterior: delightfully sunny rear garden. Complete with uPVC double glazing and gas central heating system. Viewing is highly recommended as this wonderful home is one not to be missed for sure!

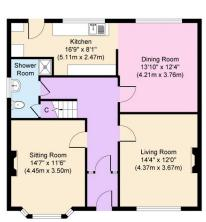




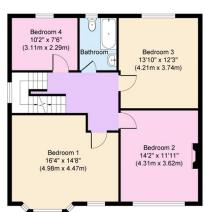
Key Features

- · Six Bed Commanding Home
- · uPVC Dbl Glazing and GCH
- EPC Rating E
- •
- •

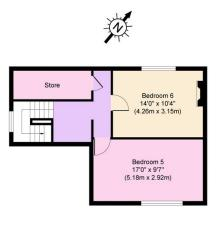
- · Beautiful Original Features
- · Council Tax Band D
- •
- .
- •



Ground Floor Approximate Floor Area 832 sq. ft (77.30 sq. m)



First Floor Approximate Floor Area 832 sq. ft (77.30 sq. m)



Second Floor Approximate Floor Area 481 sq. ft (44.72 sq. m)

Copyright V360 Ltd 2024 | www.houseviz.com

