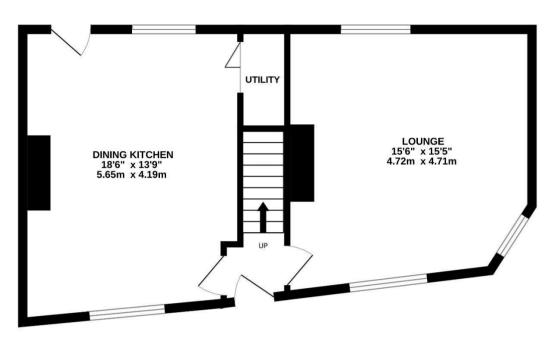


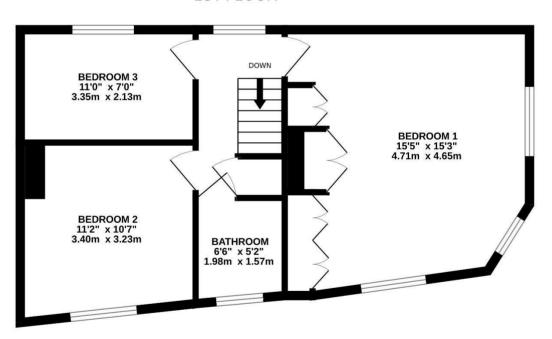
RIVERSIDE HOUSE, EASTGATE, HONLEY, HD9 6PA



GROUND FLOOR



1ST FLOOR



EASTGATE

Whilst every attempt has been made to ensure the accuracy of the floorplan contained here, measurements of doors, windows, rooms and any other items are approximate and no responsibility is taken for any error, omission or mis-statement. This plan is for illustrative purposes only and should be used as such by any prospective purchaser. The services, systems and appliances shown have not been tested and no guarantee as to their operability or efficiency can be given.

Made with Metropix ©2024



PROPERTY DESCRIPTION

A SPACIOUS, DOUBLE FRONTED, STONE CONSTRUCTION, LINK-DETACHED FAMILY HOME, OCCUPYING A PLEASANT BACK WATER POSITION JUST OUTSIDE THE THRIVING VILLAGE CENTRE OF HONLEY. RIVER VIEW HOUSE IS IN CATCHMENT FOR WELL REGARDED SCHOOLING, CLOSE TO AMENITIES AND IDEALLY POSITIONED FOR ACCESS TO COMMUTER LINKS. THE PROPERTY BOASTS OPEN-PLAN DINING-KITCHEN, LOW MAINTENANCE PATIO GARDEN TO THE REAR AND A SPACIOUS TRIPLE ASPECT BEDROOM.

The property accommodation briefly comprises of entrance, lounge, open-plan dining-kitchen and under stairs utility cupboard to the ground floor. To the first floor there are three bedrooms and the house bathroom. Externally the property is accessed directly off the road to the front, to the rear is a generous proportioned patio garden which overlooks the River Holme and has a pleasant tree lined outlook, there are steps leading to a walkway which provides access to the external door into the open-plan dining-kitchen room.

Offers Around £280,000



ENTRANCE

Measurements - 4'0" x 4'0"

Enter the property through a double-glazed front door with glazed inserts into the entrance. There is decorative coving to the ceilings, a beautiful, arched corbel over the staircase rising to the first floor, a central ceiling light point and attractive, hard-wood flooring. Additionally, the entrance has multi-panelled, timber and glazed doors which provide access to the lounge and open-plan dining kitchen.

LOUNGE

Measurements - 15'6" x 15'5"

As the photography suggests, the lounge is a generously proportioned reception room which features triple aspect, double glazed windows to the front, side and rear elevations. The attractive flooring continues through from the entrance hall and there is decorative coving to the ceilings, a central ceiling light point, a radiator and the focal point of the room is the living flame-effect fireplace with a marble inset and hearth and decorative brick surround.







OPEN PLAN DINING KITCHEN

Measurements - 18'6" x 13'9"

The attractive oak flooring continues through from the entrance to the open plan dining kitchen, which again, enjoys a great deal of natural light which cascades through the double glazed, dual-aspect windows to the front and rear elevations. The window to the rear provides a pleasant view over the property's gardens and of the woodland backdrop beyond and there is decorative coving to the ceilings, two ceiling light points, a radiator and the focal point of the room is the living flame-effect gas fireplace with a granite, inset hearth and mantle surround. The kitchen features a wide range of fitted wall and base units with high gloss cupboard fronts and with complementary granite work surfaces over which incorporate a single bowl, composite sink and drainage unit with chrome mixer tap. The kitchen is well-equipped with high-quality, built-in appliances which include a five-ring, gas hob with canopy-style cooker hood over and a built-in, electric, fan-assisted oven, integrated fridge and freezer unit and plumbing and provisions for a washing machine and there is a tumble dryer. There is also a column radiator. There is a double-glazed, composite door to the rear elevation with obscure-glazed inserts and brick effect tiling to the splash areas.







FIRST FLOOR LANDING

Taking the staircase from the entrance, you reach the first-floor landing which has doors providing access to the three bedrooms and the house bathroom. There is decorative coving, a ceiling light point, a radiator and a loft hatch which provides access to a useful attic space. The landing features a double-glazed window to the rear elevation which again, has a pleasant tree-lined outlook and there is laminate flooring and a useful airing cupboard over the bulkhead to the stairs.

BEDROOM ONE

Measurements - 15'5" x 15'3"

Bedroom one is a fabulous, light and airy, double bedroom which has ample space for free-standing furniture. There are triple-aspect windows to the front and side elevations, coving to the ceilings, two radiators and a ceiling light point. The principal bedroom features laminate flooring and is well-equipped with fitted furniture which includes fitted wardrobes which have hanging rails and shelving in situ with a matching dressing table with drawers and cupboards beneath.







BEDROOM TWO

Measurements - 11'2" x 10'7"


The laminate flooring continues through from the landing into the second bedroom which is a double bedroom with ample space for free-standing furniture. The room features decorative coving to the ceilings, a ceiling light point, radiator and a double-glazed window to the front elevation.



BEDROOM THREE

Measurements - 11'0" x 7'0"

Bedroom three can accommodate a single bed with ample space for free standing furniture and has decorative coving to the ceilings, a ceiling light point, a radiator and a double-glazed window to the rear elevation which has views across the River Holme with a pleasant tree-lined backdrop.





HOUSE BATHROOM

Measurements - 6'6" x 5'2"

The house bathroom comprises a white three-piece suite with low level w.c. and push button flush, pedestal wash hand basin and panelled bath with thermostatic chrome shower over. With a chrome ladder style heated towel rail and an obscure double-glazed window to the front elevation.



FRONT EXTERNAL

Externally to the front, the property is accessed immediately off Eastgate through a double glazed, composite, front door.

REAR EXTERNAL

Externally to the rear, the property features a spacious, yet low-maintenance garden with a flagged, patio area which is an ideal space for both al fresco dining and barbecuing. There are well-stocked flower and shrub boarders and a stone wall boundary. There are steps that lead to a gangway that leads to the door into the open plan dining kitchen room and beneath this, there is an external, cottage-style door which provides access to the useful underdrawings for additional storage. There is an external tap and an external light and security light and the gate at the side of the garden, makes it secure, private and enclosed. The gardens enjoy a pleasant view of the River Holme and of the tree-lined outlook. The gardens enjoy the morning and afternoon sun.









ADDITIONAL INFORMATION

EPC rating – E Property tenure – Freehold Local authority – Kirklees Council Council tax band – D

BOUNDARY OWNERSHIP

The boundary ownerships and tenure of the property have not been checked on the title deeds for any discrepancies or rights of way if any (This is a standard statement on all our brochures due to the Property Misdescription's Act)

COPYRIGHT

Unauthorised reproduction prohibited.

FREE VALUATIONS

If you are thinking of a move then take advantage of our FREE valuation service, telephone our nearest office for a prompt and efficient service.

CONSUMER PROTECTION FROM UNFAIR TRADING REGULATIONS 2008

Simon Blyth for themselves and for the vendors or lessors of this property, whose agent they are, have made every effort to ensure the details given have been prepared in accordance with the above act and to the best of our knowledge give a fair and reasonable representation of the property. Please note:

- 1. There is a six inch measurement tolerance or metric equivalent and the measurements given should not be entirely relied upon and purchasers must make their own measurements if ordering carpets, curtains or other equipment.
- 2. None of the main services, i.e. gas, water, electricity, drainage or central heating system (if any)

have been tested in any way whatsoever. This also includes appliances which are to be left in situ by the vendors.

PURCHASERS MUST SATISFY THEMSELVES AS TO THE CONDITION AND EFFECTIVENESS OF ANY SUCH APPLIANCES OR SERVICES

FLOOR PLANS NOT TO SCALE - FOR IDENTIFICATION PURPOSES ONLY

MAILING LIST

Keep up to date with all our new properties. Let us know your price range, the area and type of home you require by registering on our mailing list.

MORTGAGE ADVICE

Simon Blyth Estate Agents understand that getting appropriate mortgage advice is a crucial part of the home buying process. Finding a suitable mortgage has always been something of



a daunting experience which is why we would like to introduce you to our independent mortgage advisors. They provide tailored mortgage solutions through a wealth of experience in the mortgage and property market and offer access to the full unrestricted range of products available.

Our advisors are dedicated to providing ongoing guidance and advice throughout the entire house purchase process keeping you, your estate agent and solicitor involved with continual updates on the progress. Once in your new home they will be available for ongoing support to build a long-term relationship for your future mortgage planning. Your home may be repossessed if you do not keep up repayments on your mortgage.

For friendly expert advice on your mortgage requirements, or to discuss the potential of making your ideas a reality then please call in or phone for a chat.

OFFICE OPENING TIME 7 DAYS A WEEK

Monday to Friday - 8.45 to 17:30

Saturday - 9:00 to 16:30 Sunday - 11:00 to 16:00



MAIN CONTACTS

T: 01484 689689
W: www.simonblyth.co.uk
E: holmfirth@simonblyth.co.uk

OFFICE OPENING TIMES 7 DAYS A WEEK

Monday to Friday - 8.45 to 17:30 Saturday - 9:00 to 16:30 Sunday - 11:00 to 16:00



WWW.SIMONBLYTH.CO.UK

Wakefield	Huddersfield	Holmfirth	Kirkburton	Penistone	Sheffield	Barnsley	Pontefract
01924 361631	01484 651878	01484 689689	01484 603399	01226 762400	01143 216 590	01226 731730	01977 800259