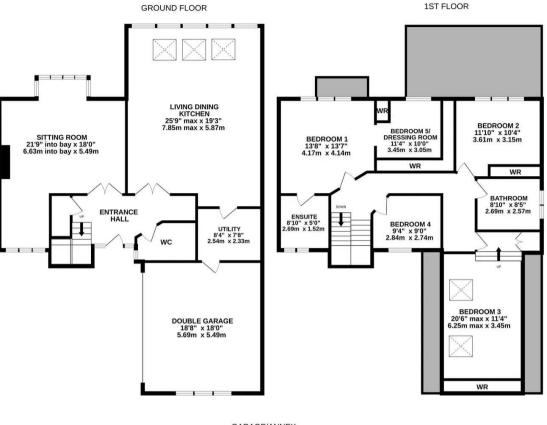


Barley View House, Sandy Lane, Middlestown

Offers in Region of £900,000

Wakefield




GARAGE/ANNEX



SANDY LANE

Whilst every attempt has been made to ensure the accuracy of the floorplan contained here, measurements of doors, windows, rooms and any other items are approximate and no responsibility is taken for any error, omission or mis-statement. This plan is for illustrative purposes only and should be used as such by any prospective purchaser. The services, systems and appliances shown have not been tested and no guarantee as to their operability or efficiency can be given. Made with Metropix ©2024




Barley View House, Sandy Lane

Middlestown, Wakefield

WITH STUNNING VIEWS OVER OPEN FIELDS IS THIS IMMACULATE FAMILY, STONE BUILT, DETACHED HOME WHICH HAS A LARGE ACCOMMODATION WITH UNDERFLOOR HEATING TO THE BOTH THE GROUND AND FIRST FLOOR LEVELS. IT IS ALSO SERVED BY TWO DOUBLE GARAGES AND HAS THE UNUSUAL FEATURE OF A STUDIO/ANNEXE ABOVE ONE OF THE DOUBLE GARAGES. WITH LOW MAINTENANCE YET SPECTACULAR GARDENS. THE HOME MUST BE VIEWED INTERNALLY TO BE FULLY APPRECIATED. THERE IS HIGH SPECIFICATION THROUGHOUT AND THE LEVEL OF PRESENTATION IS WITHOUT DOUBT IMPECCABLE. OFF A DELIGHTFUL ENTRANCE HALL THERE IS A CLOAK ROOM, DOWNSTAIRS W.C, FABULOUS SITTING ROOM WITH WINDOWS TO BOTH THE FRONT AND REAR. HIGH STANDARD DÉCOR AND LOVELY VIEWS, HUGE DINING LIVING KITCHEN WITH FABULOUS FITTINGS AND APPLIANCES, LARGE LIVING AREA WITH BIFOLD DOORS OUT TO THE OUTDOOR DINING AND GARDEN AREAS, UTILITY ROOM, PERSONAL DOOR THROUGH TO THE ATTACHED DOUBLE GARAGE, CURRENTLY USED AS A HIGH QUALITY GYM. TO THE FIRST FLOOR LANDING, THERE ARE FOUR DOUBLE BEDROOMS. BEDROOM FIVE BEING CONVERTED TO A LARGE. BEAUTIFULLY FITTED OUT DRESSING ROOM. BEDROOM ONE HAS AN EN-SUITE, FABULOUS HOUSE BATHROOM, GOOD SIZED DRIVEWAY WITH AMPLE PARKING SPACE, HIGH SPECIFICATION AND LOW MAINTENANCE GARDENS ALL IN A LOVELY LOCATION WITH SOUTHERLY VIEWS.





ENTRANCE

Beautiful stone arch gives access to the storm shelter which is with a stone flagged floor and exposed stonework, this gives shelter to the very stylish and high specification entrance door with fabulous inset glazing. The doorway has glazed side panels and provides natural light through to the entrance hallway.

ENTRANCE HALLWAY

With ceramic tiled floor with underfloor heating, underfloor heating is to be found throughout the home. The hallway is beautifully presented, has coving to the ceiling, chandelier point, inset spotlighting and has stylish doors leading from it. One such door gives access to the cloak room.

CLOAK ROOM

With a continuation of the ceramic tiled flooring and a good amount of storage space.


DOWNSTAIRS W.C

Once again, with a continuation of the underfloor heating to the ceramic tiled floor, coving to the ceiling, chandelier point, wall mounted wash hand basin with mixer tap over, wall mounted low levelled W.C, with concealed cistern push button flush, appropriate tiling, window to the side, and extractor fan. Twin timber and glazed doors gives access through to the sitting room.

SITTING ROOM


21' 9" x 18' 0" (6.63m x 5.49m)

This with a beautiful floor, as the photographs suggests has a fabulous broad bay window with mullions which gives a super view out over the property's rear gardens and cornfield beyond. The room is decorated to a very tasteful manner and has a very high ceiling with coving, inset spotlighting, all lights are operated by dimmer switches, there is also a bank of mullioned to the driveway side adding further natural light. There is provisions for a wall mounted TV within the chimney breast which has a gas living flame fire, a particularly stylish feature to the home. Timber and glazed doors lead through to the dining living kitchen.









LIVING DINING KITCHEN

25' 9" x 19' 3" (7.85m x 5.87m)

Once again, perhaps best demonstrated by a combination of the floor layout plan and photographs. This once again has underfloor heating to the ceramic tiled floor and has a fabulous view out over the property's gardens and fields beyond. There is a long distance view, this is courtesy of bifold doors (five in total) which open to the full width and give a fabulous effect, particularly on an evening with the external dining area which is located nearby. The bifold doors are fitted with electrically operated blinds, as are the three large Velux windows that are located nearby to the angled roofline. There is angled spotlighting to the roof, a full compliment of units are to be found including a fabulous island unit, this with breakfast bar, seating for four and is of South stone and has a Siemen's induction hob with stylish stainless steel extractor fan over. The island unit also incorporates drawers and a wine fridge, there is an integrated fridge freezer, integrated Blanco sink unit with double bowl and stylish cooker tap above, stylish trash bin, integrated dishwasher, integrated stainless steel and glazed fronted Siemens ovens high specification microwave and plate drawer.



UTILITY ROOM

8' 4" x 7' 8" (2.54m x 2.33m)

From the dining living kitchen, a timber and glazed door leads into the utility room. Once again with a continuation of the underfloor heating. This utility room has a stylish side entrance door, a personal door through to the property's garage, units at both the high and low level. Once again, South stone working surface with stylish mixer tap above the further Blanco sink. There is an integrated washing machine and provisions for a dryer, as previously mentioned the personal door gives access to the double garage.


DOUBLE GARAGE

18' 8" x 18' 0" (5.69m x 5.49m)


Due to the property's unusual arrangement regarding garaging, this garage has been utilised as a high specification gym, it has decorated walls and ceiling, mullioned windows, provisions for wall mounted TV, high quality insulated sectional up and over door. The garage is also home for the gas fired central heating boiler and is also fitted with a central heating radiator.

FIRST FLOOR LANDING

From the entrance hall, a staircase with oak and glazed balustrading rises up to a first floor landing, courtesy of a half landing with window. The first floor landing is of a good size and has a loft access point and three ceiling light points. A doorway leads through to bedroom one.









BEDROOM ONE

13' 8" x 13' 7" (4.17m x 4.14m)

A fabulous large double bedroom with a stunning view out over the farmland to the rear with long distance views beyond. The room is also tastefully decorated, it has a high ceiling height and chandelier point and coving to the ceiling. A doorway gives access through to a very high specification en-suite with large shower/wet room facility.

BEDROOM ONE EN-SUITE

8'10" x 5' 0" (2.69m x 1.52m)

With a wall of glass including large glass door and high specification fittings, wall mounted concealed cistern W.C and high specification vanity unit with stylish mixer tap and drawer beneath. The en-suite has mullioned windows, ceramic tiling to the full ceiling height, ceramic tiling to the floor, and it should also be noted that the entire first floor has underfloor heating once again.

BEDROOM ONE DRESSING ROOM

11' 4" x 10' 0" (3.45m x 3.05m)


This which was created from bedroom five, it is a beautiful room. As the photographs suggest it is superbly fitted with robes to three sides and a bank of drawers, mullioned windows give a lovely view, and all is fitted to a high standard. There is a high ceiling light point and the conversion of this back to a fifth bedroom could be considered if so desired.

BEDROOM TWO


11' 10" x 10' 4" (3.61m x 3.15m) A lovely double room with a stunning view out to the front and a bank of high quality in built robes.

BEDROOM THREE

20' 6" x 11' 4" (6.25m x 3.45m) A very large double bedroom with an attractive angled ceiling line, inset spotlighting, a full wall of robes, provisions for wall mounted TV, in built cupboard, twin Velux windows. The lights are operated by a dimmer switch.







BEDROOM FOUR

9' 4" x 9' 0" (2.84m x 2.74m) Currently used as a home office and particularly pleasant room with a bank of three mullioned windows. Once again, high ceiling height with central chandelier point.

HOUSE BATHROOM

8' 10" x 8' 5" (2.69m x 2.57m)

Large and particularly well finished, mullioned windows to two obscured glazed windows, central ceiling feature point with inset spotlighting, large wet room/ fixed glazed screen shower with fabulous fittings, concealed W.C, fabulous vanity unit with work surface, stylish ceramic sink, mixer tap over and drawers beneath, illuminated mirror and once again ceramic tiling to the floor and to the full ceiling height with underfloor heating.

FURTHER DOUBLE GARAGE


17' 9" x 17' 9" (5.41m x 5.40m)

A staircase to the rear of this garage gives access to a studio/bedroom. This as the photographs suggests has two Velux windows, in built cupboard, wardrobe and also has an adjoining en-suite with wash hand basin, low levelled W.C, and a good sized shower cubicle. All is presented to a high standard and has been used in the past for family accommodation and also as a guest bedroom space. The ground floor could be utilised in different manners, subject of course to the necessary consents.









GARDENS

As the photographs suggests, the property has a lovely low maintenance garden. This adjoins open fields, and the gardens have well established boundaries and borders and high fencing to either side and stone walling to the field side. There is a substantial amount of high specification outdoor decking this which provides fabulous outdoor dining and living space and once again, is perhaps best demonstrated by the photographs enclosed in this brochure. There are external power points, external lighting and the privacy and views from here are quite simply superb.

ADDITIONAL INFORMATION

It should be noted that the property has high specification windows, high specification doors both in terms of entrance doors and garage doors. The home has an alarm system, CCTV cameras, external lighting. Carpets, curtains and certain other extras may be available via separate negotiation. The property also has gas fired central heating with underfloor heating throughout.

ADDITIONAL INFORMATION

BOUNDARY OWNERSHIP

The boundary ownerships and tenure of the property have not been checked on the title deeds for any discrepancies or rights of way if any (This is a standard statement on all our brochures due to the Property Misdescription's Act)

COPYRIGHT

Unauthorised reproduction prohibited.

FREE VALUATIONS

If you are thinking of a move then take advantage of our FREE valuation service, telephone our nearest office for a prompt and efficient service.

CONSUMER PROTECTION FROM UNFAIR TRADING REGULATIONS 2008

Simon Blyth for themselves and for the vendors or lessors of this property, whose agent they are, have made every effort to ensure the details given have been prepared in accordance with the above act and to the best of our knowledge give a fair and reasonable representation of the property. Please note:

1. There is a six inch measurement tolerance or metric equivalent and the measurements given should not be entirely relied upon and purchasers must make their own measurements if ordering carpets, curtains or other equipment.

2. None of the main services, i.e. gas, water, electricity, drainage or central heating system (if any) have been tested in any way whatsoever. This also includes appliances which are to be left in situ by the vendors.

PURCHASERS MUST SATISFY THEMSELVES AS TO THE CONDITION AND EFFECTIVENESS OF ANY SUCH APPLIANCES OR SERVICES

FLOOR PLANS NOT TO SCALE - FOR IDENTIFICATION PURPOSES ONLY

MAILING LIST

Keep up to date with all our new properties. Let us know your price range, the area and type of home you require by registering on our mailing list.

MORTGAGE ADVICE

Simon Blyth Estate Agents understand that getting appropriate mortgage advice is a crucial part of the home buying process. Finding a suitable mortgage has always been something of a daunting experience which is why we would like to introduce you to our independent mortgage advisors. They provide tailored mortgage solutions through a wealth of experience in the mortgage and property market and offer access to the full unrestricted range of products available.

Our advisors are dedicated to providing ongoing guidance and advice throughout the entire house purchase process keeping you, your estate agent and solicitor involved with continual updates on the progress. Once in your new home they will be available for ongoing support to build a long term relationship for your future mortgage planning. Your home may be repossessed if you do not keep up repayments on your mortgage.

For friendly expert advice on your mortgage requirements, or to discuss the potential of making your ideas a reality then please call in or phone for a chat.

OFFICE OPENING TIME

7 DAYS A WEEK

Monday to Friday - 8.45 to 17:30

Saturday - 9:00 to 14:00

Sunday - 11:00 to 13:00

PROPERTY VIEWING NOTES -

PROPERTY VIEWING NOTES -



Simon Blyth Estate Agents

01924 361631

Wakefield@simonblyth.co.uk

www.simonblyth.co.uk/

| | Huddersfield | | | | | | Pontefract | | |
|--------|--------------|--------|--------|--------|-----------|--------|------------|---------|--------|
| 01924 | 01484 | 01484 | 01484 | 01226 | 01143 216 | 01226 | 01977 | 0113 | 01422 |
| 361631 | 651878 | 689689 | 603399 | 762400 | 590 | 731730 | 800259 | 4689331 | 417000 |