

WEAVERS YARD

UNIQUE RETAIL & LEISURE OPPORTUNITIES

MARKET STREET, NEWBURY

TAKE A LOOK >

A new community

Weavers Yard is a brand new mixed use development ideally situated adjacent to Newbury railway station, creating a new pedestrian route into the town centre.

This well connected scheme, covering an area of 2.2 hectares, will comprise of 232 private and affordable homes across nine blocks and will provide a mix of studio, one, two and three bedroom apartments, as well as several terrace houses.

The development will deliver nine ground floor commercial units, which range from 361 sq ft to 2,166 sq ft. The units are located throughout the development, with three units fronting the main entrance to the Newbury Railway Station and a further three units fronting Market Street.

The units benefit from flexible planning consent and will attract a range of uses from retail, restaurants, cafés, food stores, and fitness studios.



Key facts

158,527

POPULATION OF WEST BERKSHIRE (2018)

9,884 PEOPLE

LIVE WITHIN 0.5 MILES OF THE SITE

THE AVERAGE HOUSEHOLD INCOME WITHIN THE CATCHMENT AREA IS:

£37,371

GROSS WEEKLY PAY:

£628

WEST BERKSHIRE

VS

£587
GREAT BRITAIN OVERALL



THE INFORMATION & COMMUNICATION SECTOR

IS RESPONSIBLE FOR

14% OF EMPLOYMENT IN WEST BERKSHIRE

VS 4% IN GREAT BRITAIN

WEST BERKSHIRE'S UNEMPLOYMENT RATE
IS 3% VS 4.6% IN GREAT BRITAIN OVERALL

WEST BERKSHIRE COUNCIL EMPLOYS

1,500 PEOPLE WITH THREE MAJOR
OFFICES BEING IN NEWBURY

HOME TO THE UK HEADQUARTERS OF BOTH

VODAFONE & MICRO FOCUS

Source: JLL Report and Market Street Design and Access Statement by JTP

Connectivity

Newbury's railway station is served by frequent trains to Reading and London to the east, as well as Bedwyn to the west. Changing trains at Reading allows rail connections to towns and cities to the north, south and west. Newbury station benefits from rail line electrification, which has transformed the current service from London, delivering faster, greener and quieter travel.

Crossrail will reduce journey times and improve frequency of the service between Newbury and many London employment hubs. Journey times from Newbury to Tottenham Court Road, Liverpool Street and Stratford will all reduce by 18%.

Newbury's bus station has been re-located ahead of the re-development of the Market Street site. However, local bus routes will continue to serve Market Street and Cheap Street retaining links for rail uses. Good pedestrian connections already exist within Newbury town centre and the surrounding residential areas.















Local Amenities

Retail

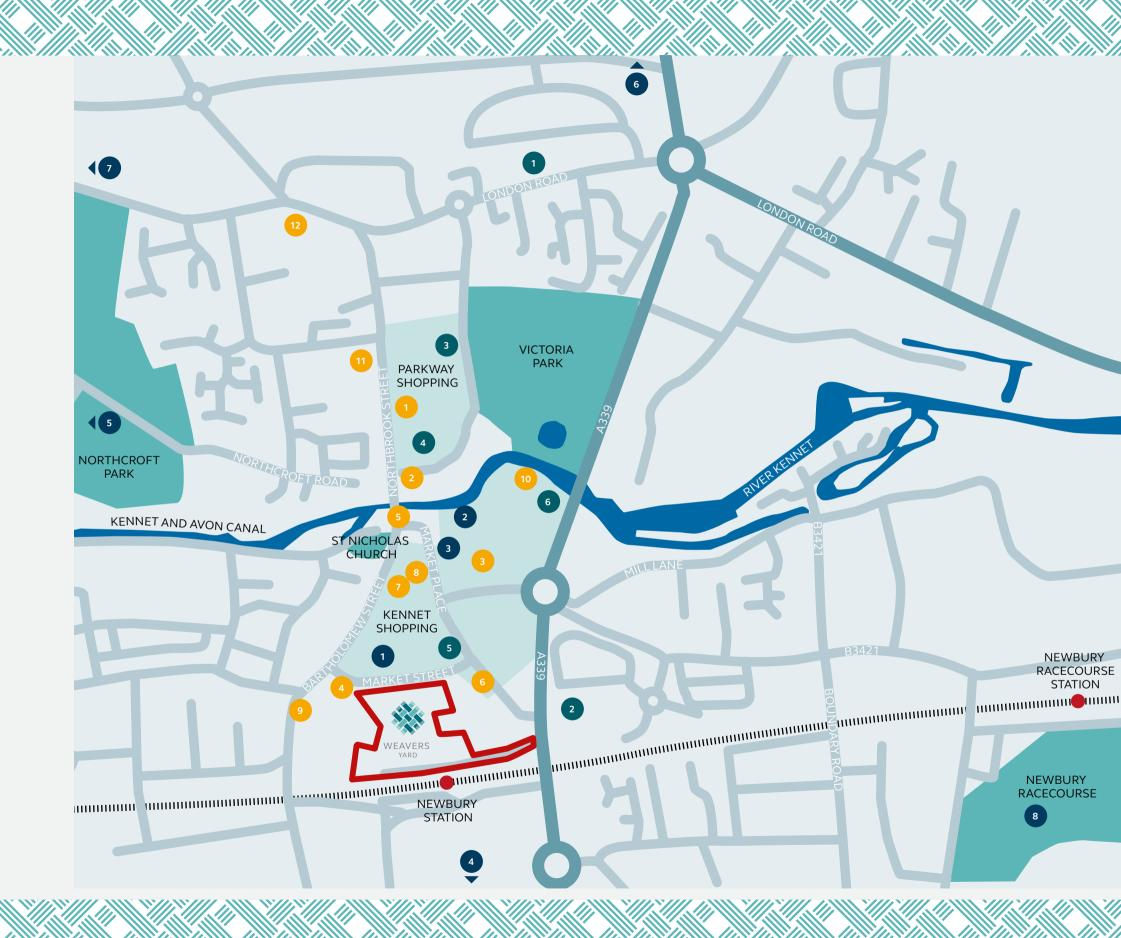
- 1 Aldi
- 2 Sainsbury's
- 3 Marks & Spencer
- 4 Post Office
- 5 Vue Cinema
- 6 Newbury Library

Restaurants

- 1 Lusso
- 2 Côte
- 3 Bills
- 4 Mio Fiore
- 5 Arigato
- 6 Henry & Joe's
- 7 The Sushi Maki
- 8 The Spare Wheel
- 9 KhonKaen
- 10 Teashop by the canal
- 11 Soyami
- 12 Valle D'Oro

Local Occupiers

- 1 West Berkshire Council
- 2 West Berkshire Museum
- 3 Corn Exchange & Theatre
- 4 Highclere Castle
- 5 Northcroft Sports Centre
- 6 Vodafone HQ
- 7 Micro Focus HQ
- 8 Newbury Racecourse



5 HOME A NEW COMMUNITY KEY FACTS CONNECTIVITY DETAILS

Opportunity

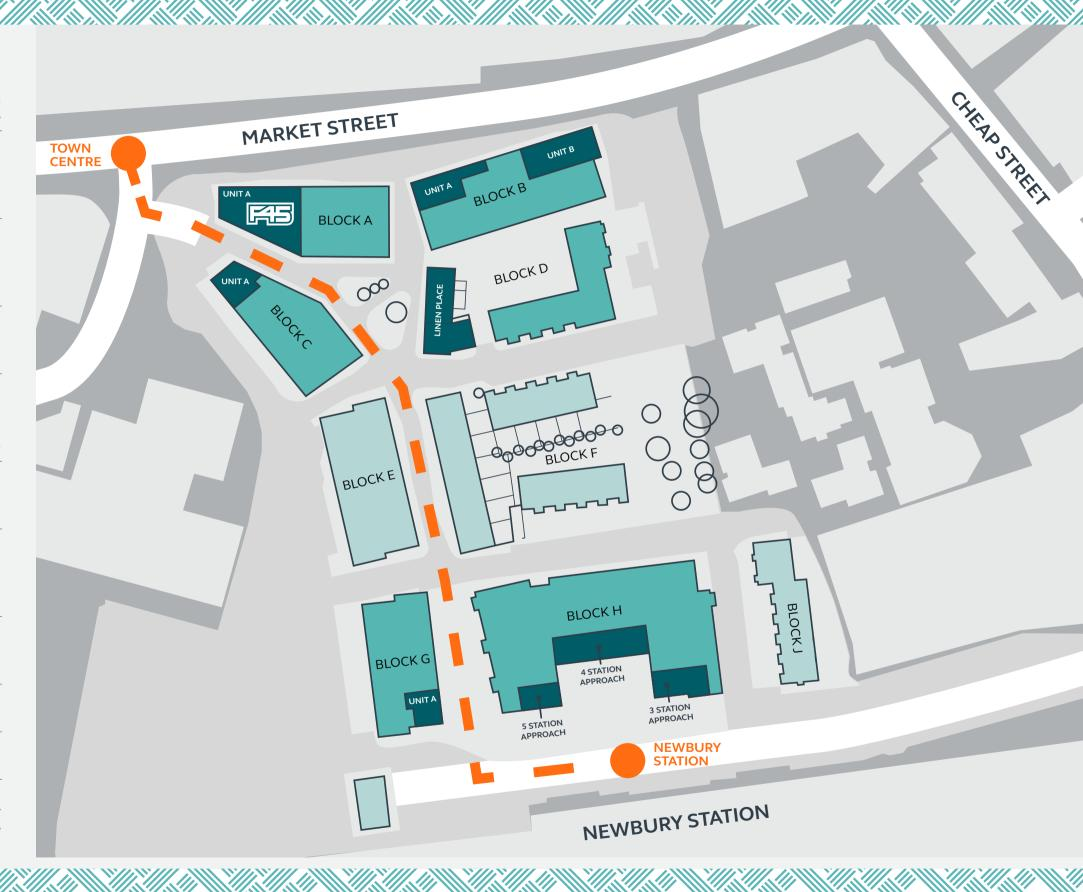
When completed, Weavers Yard will create a new direct pedestrian route from Newbury Railway Station into the town centre which will see increased levels of pedestrian traffic throughout the development. The commercial units also benefit from the on-site residential population as well as the surrounding office population.

Weavers Yard is being delivered by Grainger PLC, and once completed will create a new gateway to Newbury with an enhanced connection to the town centre.



Availability

7 to discussion by	Sqm	Sq ft	Completion date
BLOCK A Unit A Bamboo House, 11 Market Street, Newbury RG14 5LX	201.3	2,166	Let to F45 Training
BLOCK B Unit A Garter House, 12 Market Street, Newbury RG14 5ER	81	871	May 23
Unit B Garter House, 12 Market Street, Newbury RG14 5ER	130	1,399	May 23
BLOCK C Unit A Purl House, 10 Market Street, Newbury RG14 5HJ	75.6	813	Available
BLOCK D Linen Place, 1 Echo Walk, Newbury RG14 5EJ	136	1,463	July 23
BLOCK G Unit A Farrow House, 6 Station Approach, Newbury RG14	33.9	364	April 23
BLOCK H 5 Station Approach, Newbury RG14 5EB	33.6	361	April 23
4 Station Approach, Newbury RG14 5EB	60.1	646	April 23
3 Station Approach, Newbury RG14 5EB	57.3	616	April 23
Commercial Units	Walkway from the railway station to the town centre		



Availability Phase 1

BLOCK C

Unit A Purl House, 10 Market Street, Newbury RG14 5HJ

75.6 sq m 813 sq ft



Commercial Units

Details





Terms:

Units available by way of full repairing and insuring leases for a term to be agreed.

Rent:

Available upon request.

Costs:

Each party is to be responsible for their own legal costs.

Rates:

To be assessed.

Service Charge:

Tenants will be required to pay a service charge. Further details upon request.

Planning:

All units benefit from flexible planning use class A1/A2/A3/A4 & B1.

VAT:

Will be levied at the prevailing rate.

EPC:

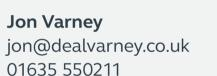
Available upon completion of the development.

Viewing:

Strictly by appointment with the agent.

Agents







Shane Prater shane@quintons.co.uk 01635 262510

The information in this document is indicative and intended to act as a guide only. Due to the Grainger plc policy of continual improvement, the finished product may vary from the information provided and Grainger plc reserves the right to amend the specification. CGIs are indicative only. This information does not constitute a contract, part of a contract or warranty.



WEAVERS YARD

WEAVERS-YARD.CO.UK

< HOME