

CHURCH MEAD

Gee Cross







On The Move Property Boutique are delighted to present Church Mead - A collection of three and four-bedroom homes located in the heart of Gee Cross village.

An exciting development of twenty new homes, situated on the old Armitage site off Rowbotham Street, the location will certainly appeal to those looking to be close to all the amenities Gee Cross village has to offer.

The three storey homes have been carefully designed with open plan living spaces, aluminium bi-fold doors bringing the outside in and under-floor heating throughout the ground floor to give a cozy feel in an economic way during the cooler months.

Each property will be fitted with a high-quality contemporary kitchen with a range of integral appliances, and Karndean Herringbone style flooring.

The bathrooms and en-suites will be fitted with bespoke designs, and high-quality sanitary ware.

Outside there is a lawned rear garden with matt porcelain patios - perfect for entertaining family and friends in the summer months.

All the homes come with two allocated car parking spaces.

The Location

- GEE CROSS -At Home in The Village

Gee Cross is a vibrant village with an abundance of community life.

You are a few minutes stroll from Werneth Low Country Park with various walking and cycling routes.

The golf and cricket club are also within easy reach, and both offer superb facilities for playing and entertaining.

Gee Cross has something for all the family - lovely pubs to visit for lunch, a community centre with anything from dancing lessons to baby and toddler groups and much more.

The M60/M67 motorways are a few minutes drive away, and a selection of train stations to choose from. Manchester Airport is 25 minutes away and you have good access to the Peak District to get away from it all.

There is a selection of shops including a chemist, bakers, fabulous chip shop and a Tesco Express for all those last-minute items.

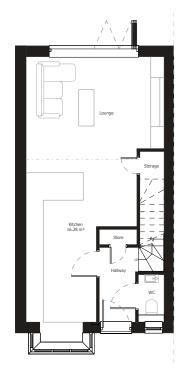
There are a number of options for nursery and school provision including The Village Nursery & Pre-School, Dowson Primary School, Holy Trinity Primary School and Alder Community High School.

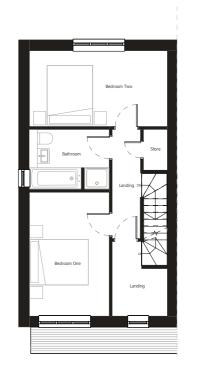


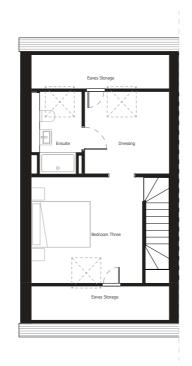
the Dak

3 BEDROOM - PLOTS 1 & 2

the Cedar









GROUND FLOOR

Kitchen Lounge **FIRST FLOOR**

5.4m x 3.6m

3.4m x 4.5m

Bedroom One Bedroom Two Bathroom Landing / Study

4.1m x 2.7m	Bedroom
2.5m x 4.5m	Dressing
2.1m x 2.7m	En-suite
1.6m x 1.8m	

SECOND FLOOR Bedroom Three 3.

3.6m x 4.5m 2.8m x 2.8m 2.8m x 1.7m

GROUND FLOOR

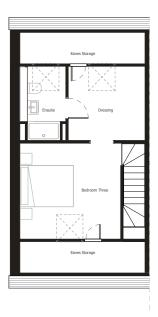
Lounge Kitchen FIRST FLOOR6.0m x 4.5mBedroom One5.7m x 3.7mBedroom Two

Bedroom One Bedroom Two Bathroom Landing / Study



3 BEDROOM - PLOTS 3, 4, 5 & 6





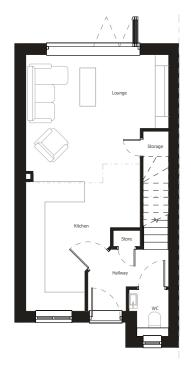
SECOND FLOOR

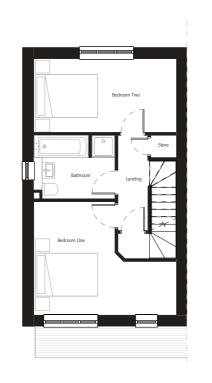
4.1m x 2.7m 2.5m x 4.5m 2.1m x 2.7m 1.6m x 1.8m Bedroom Three Dressing En-suite 2.6m x 3.7m 2.8m x 2.8m 2.8m x 1.7m

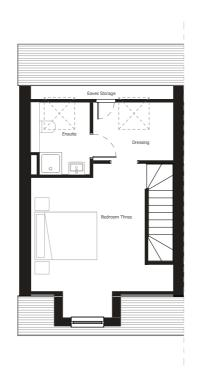
The Alder

3 BEDROOM - PLOTS 7, 8, 9 & 10

the Willow

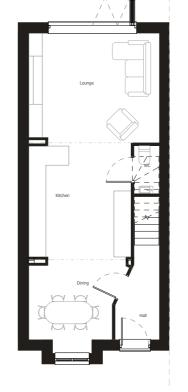


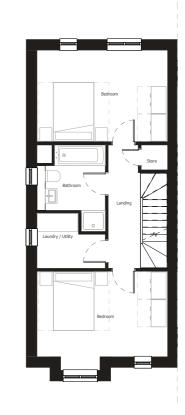




SECOND FLOOR

3.6m x 4.5m 1.9m x 2.5m 2.4m x 1.9m





GROUND FLOOR

Kitchen Lounge

4.1m x 3.6m 4.0m x 4.5m Bedroom Two

Bedroom One Bathroom

FIRST FLOOR



Lounge

GROUND FLOOR

Kitchen / Dining

FIRST FLOOR

Bedroom One 3.7m x 4.3m Bedroom Two 7.5m x 3.4m Utility Bathroom



4 BEDROOM - PLOTS 11, 13, 14 & 16



SECOND FLOOR

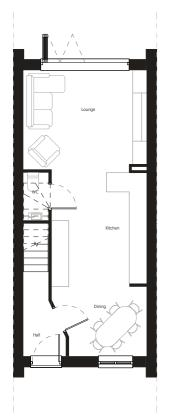
2.9m x 4.3m	
3.1m x 4.3m	
1.9m x 2.3m	
2.3m x 2.3m	

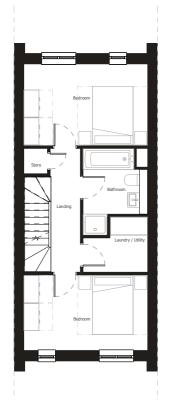
Bedroom Three	2.9m x 4.3m
Ensuite	1.6m x 2.3m
Bedroom Four	4.0m x 4.3m
Ensuite	1.6m x 2.3m

The Birch

3/4 BEDROOM - PLOTS 12 & 15

The Sycamore







Lounge Kitchen / Dining

FIRST FLOOR 3.4m x 4.1m Bedroom One

6.2m x 3.2m

Bedroom Two Utility Bathroom



Bedroom Three Office / Bedroom En-suite

3.7m x 4.1m 2.6m x 4.1m 1.6m x 2.2m



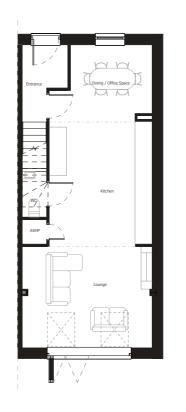
GROUND FLOOR

Lounge Kitchen / Dining

FIRST FLOOR

Bedroom One 3.6m x 4.5m Bedroom Two 7.0m x 3.3m Laundry Bathroom

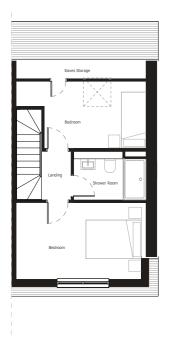






4 BEDROOM - PLOTS 17 & 20





2.7m x 4.5m
2.4m x 4.5m
1.2m x 2.6m
2.1m x 2.6m

SECOND FLOOR

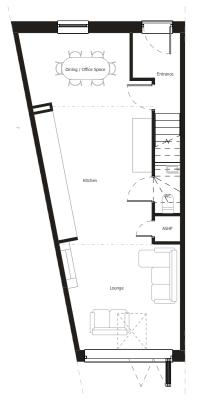
Bedroom Three	
Bedroom Four	
Shower Room	

2.7m x 4.5m 2.4m x 4.5m 1.8m x 2.6m

The Hawthorn

4 BEDROOM - PLOTS 18 & 19

Site Plan



3.6m x 3.8m

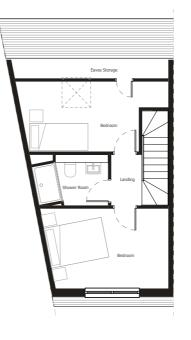
7.1m x 4.5m

GROUND FLOOR

Kitchen / Dining

Lounge





SECOND FLOOR

Bedroom One Bedroom Two Bathroom

FIRST FLOOR

Utility

2.7m x 4.6m **Bedroom Three** 2.4m x 5.4m **Bedroom Four** 2.1m x 2.6m Shower Room 1.2m x 2.6m

2.7m x 4.2m 2.5m x 5.1m 1.8m x 3.2m





The Oak - 3 Bedroom
The Cedar - 3 Bedroom
The Alder - 3 Bedroom
The Willow - 4 Bedroom
The Birch - 3 / 4 Bedroom
The Sycamore - 4 Bedroom
The Hawthorn - 4 Bedroom



SPECIFICATION

•

KITCHEN

- Riva concrete grey contemporary-style units with integrated wall unit lighting and Havana Oak laminate splashback.
- Concrete grey slimline matching worktops
- Soft close to all unit doors and drawers
- Integrated appliances
- Karndean herringbone style flooring

BATHROOMS AND EN-SUITE

- Bespoke contemporary designs
- High quality sanitary ware with concealed WC cistern and wall mounted basin in cabinet
- Mirror over basin unit
- Matt black towel rails
- Tiled floors and walls to wetted areas only
- Concealed plumbing and shelf housing sinks and toilets

GENERAL

- Contemporary Anthracite UPVC Windows
- Aluminium Bi-Fold doors
- Built in storage to hallway and below stairs.
- High thermal efficiency
- 10-year insurance-backed warranty
- Karndean flooring throughout the ground floor and tiled throughout bathroom floors.
- Glass balustrades to landings.
- Easy to access boarded eaves area with lighting (where applicable)
- Study area on 1st floor.
- Pocket door to ensuite bathroom

ELECTRICAL

- LED lighting throughout the properties
- Black sockets and switches throughout
- Wired TV and data points to lounge and master bedroom
- Decorative secondary lighting to kitchen cabinets
- Recessed downlights to kitchen and bathrooms
- Wiring for EV charger.

MECHANICAL

- High efficiency condensing system boiler with wireless thermostat and 10 year guarantee
- Thermostatically controlled radiators throughout
- Under floor heating to ground floor throughout.

EXTERNAL

- External lighting to porch
- Matt Porcelain paving to patio and pathway
- Block paviours to driveways
- Fenced and gated rear gardens
- Space for 2 cars per house
- Lawned rear gardens
- Planting between driveways

SAFETY AND SECURITY

- Mains-powered smoke and heat detectors
- Insurance-approved lockable windows
- Composite front doors with 5 lever locks
- Intruder alarm system

OPTIONAL EXTRAS

KITCHEN

- Bespoke Stoneart textured grey contemporary-style units with Riva Sanremo oak wall units and smoked mirror splashback. (as installed in the show house)
- Additional storage units including larder unit, breakfast bar and exposed wall shelving.
- Riva stoneart slimline matching worktops
- Full lighting pack to cupboards, shelving, breakfast bar and below worktops.
- Designer feature lights above breakfast bar
- Additional Integrated appliances including washing machine, microwave, wine cooler, induction hob with downdraught canopy.

BATHROOMS AND EN-SUITE

- Mirror storage cabinet with lighting above basin unit
- Niche to shower enclosure with lighting
- Fully Tiled floors and walls.
- Matching Shelf over bath with lighting.

GENERAL

- Full carpeting throughout upper floors
- Floating media unit below TV matching kitchen design.
- Built in wardrobes to bedrooms 1 & 2.
- Built in wardrobe and shelving to walk in wardrobe.
- Designer wallpaper to stairs at each level.
- Easy to access boarded loft area.
- Fully fitted Study area on 1st floor.

ELECTRICAL

- Feature LED pendent light fittings to all rooms.
- Contoured LED strip light to ensuite ceiling.
- LED strip lighting to ground floor roof lights (where fitted)

MECHANICAL

• Hive remote control to boiler, underfloor heating and hot water.

EXTERNAL

- External light and power point to rear garden.
- Landscape to garden area with feature lighting.
- Planting to front area below window.

Note: The majority of these optional extras can be seen in the show home.

**Extras subject to build programme.





CHURCH MEAD

Gee Cross



Presented By

ON THE MOVE

01618717071 www.otmproperty.co.uk team@otmpropertyboutique.co.uk

In Partnership with



All layouts and computer generated images are for illustrative purposes only. Dimensions and specifications shown are approximate and should be used for guidance only. While every effort has been made to ensure the information is correct, it is designed a s a guide and may be subject to change during construction. Consequently these particulars do not constitute or form any part of the contract.