


## **PROPERTY SUMMARY**

Bank House is a wonderful large Victorian six bedroom house within sought after Bewdley. Located within walking distance of town amenities, together with Jubilee Gardens and the River Severn. Offering an incredibly generous layout including lovely high ceilings and arranged over three floors, the property provides immense further potential and retains much of its original character and charm, including the original sash / stained glass windows, a stone staircase, tiled floorings, feature fireplaces and doors. To the rear, the property enjoys a large beautifully laid out rear garden and there is also a double garage, which is accessed via neighbouring Lax Lane.

6






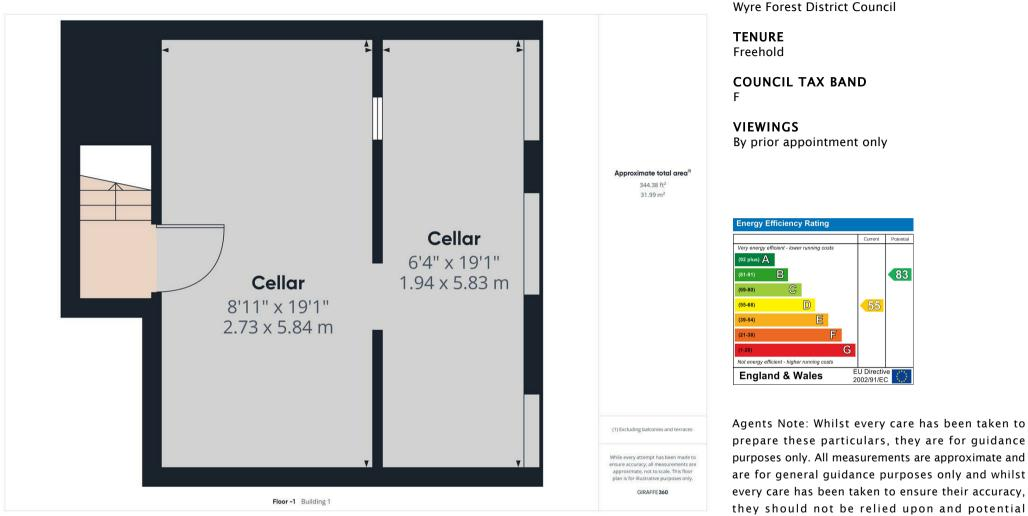












prepare these particulars, they are for guidance purposes only. All measurements are approximate and are for general guidance purposes only and whilst every care has been taken to ensure their accuracy, they should not be relied upon and potential buyers/tenants are advised to recheck the measurements

LOCAL AUTHORITY

5 Load Street Bewdley **DY12 2AF** 

EDEN MIDCALF

SALES & LETTINGS

01299 402392 wyreforest@edenmidcalf.co.uk https://www.edenmidcalf.co.uk/contact-us/