The Lane, Lower Icknield Way Chinnor

And the second second

97

www.bb-estateagents.co.uk



and itterated it in the



A 4 bedroom detached property rarely available to the market. This hidden gem is uniquely positioned within a quiet and relatively unknown lane, and has been in the same ownership for over 50 years as a much loved family home, ready for the next lucky owner to add their mark.

Rustics, The Lane, Lower Icknield Way, Chinnor, OX39 4EP

Offerfs in Excess of: £950,000

- Four Bedroom Detached Property
- Scope to Extend or Amend Subject to Planning
- Sizable Plot, Uniquely Positioned with a Quiet Country Lane
- Three Reception Rooms Including Study/Office
- Family Bathroom & Ensuite to Master Bedroom
- Wrap Around Garden
- Heated Swimming Pool
- Horse Shoe Driveway & Double Garage
- Footpath to Village Centre
- Chain Free



Zoopla.co.uk

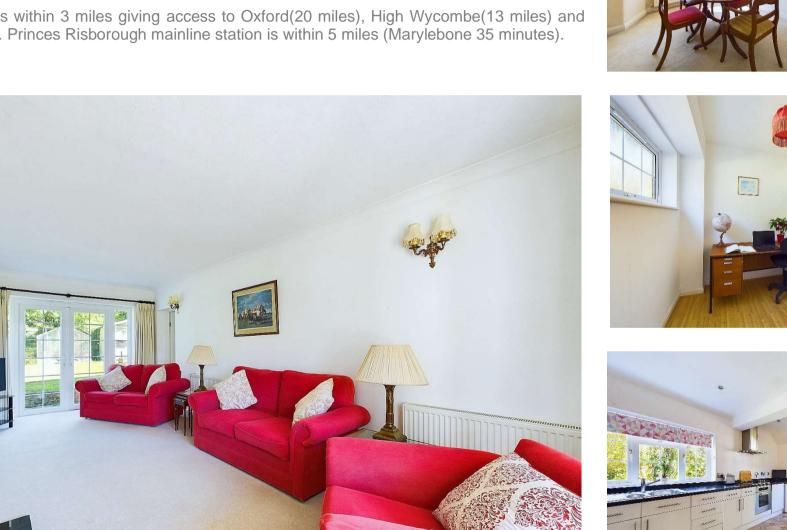


OnTheMarket

Location

Situated at the foot of the Chiltern Hills, Chinnor is a popular village conveniently situated on the Oxfordshire/Buckinghamshire borders. Within the village there are good local facilities including a variety of shops, churches, pubs and restaurants, post office, doctor's surgery, a nursery and two combined schools. Chinnor lies within catchment for the highly regarded secondary schools of Lord Williams's in Thame and Icknield Community College in Watlington.

M40(Junction 6) is within 3 miles giving access to Oxford(20 miles), High Wycombe(13 miles) and London(48 miles). Princes Risborough mainline station is within 5 miles (Marylebone 35 minutes).





Description

A 4 bedroom detached property rarely available to the market. This hidden gem is uniquely positioned within a quiet and relatively unknown lane, and has been in the same ownership for over 50 years as a much loved family home, ready for the next lucky owner to add their mark.

The property could benefit from updating in places, but there is also plenty of scope subject to planning to extend or amend.

The imposing property is entered via its own double gated horse shoe driveway, where there is ample parking for numerous cars and a double garage.

The property consists of: Entrance hallway where all rooms lead from and with space for coats and shoes and a downstairs cloakroom.The spacious main dual aspect reception room benefits from an open fireplace and French doors that open out to the beautiful private garden. From the reception room there is also a separate study.

The modern kitchen has ample eye and waist level storage, integrated washing machine and a half stable door to the garden, The dual aspect dining room could easily be opened up to combine the kitchen and create a fabulous sociable kitchen/diner if preferred.

Upstairs there are four good size bedrooms and a family bathroom. The master bedroom boasts built in wardrobes and ensuite bathroom.



Outside

The enclosed wrap around garden which is laid mainly to lawn, caters for the sun worshippers and also those who are not, with various areas of the garden for sun or shade, plus an inviting heated swimming pool to entertain family and friends during the summer months, The garden is enclosed with mature hedging and trees for added privacy.

The double garage can be accessed via the garden or the front of the house, has a separate storage area and power and lights.

Along the lane there is a footpath that takes you within a short walk to the village centre.





Tenure Freehold

Services Mains drains, water and Gas

EPC Rating

Local Authority South Oxfordshire District Council

Viewing Strictly by appointment with Bonners & Babingtons

Important Notice

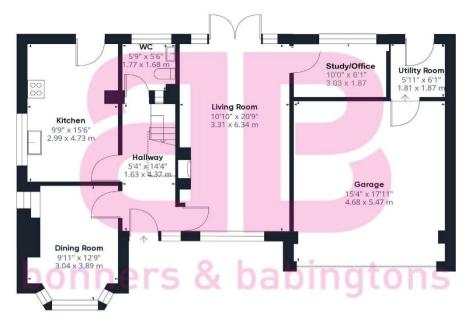
Bonners & Babingtons, their clients and any joint agents give notice that:

1. They are not authorised to make or give any representations or warranties in relation to the property either here or elsewhere, either on their own behalf or on behalf of their client or otherwise. They assume no responsibility for any statement that may be made in these particulars. These particulars do not form part of any offer or contract and must not be relied upon as statements or representations of fact.

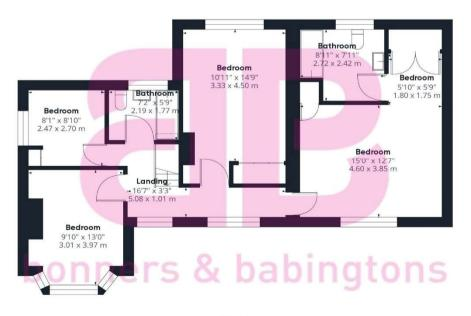
2. Any areas, measurements or distances are approximate. The text, photographs and plans are for guidance only and are not necessarily comprehensive. It should not be assumed that the property has all necessary planning, building regulation or other consents and Bonners & Bonners & Babingtons have not tested any services, Babingtons have not tested any services, equipment or facilities. Purchasers must satisfy themselves by inspection or otherwise.







Ground Floor





(1) Excluding balconies and terraces

Reduced headroom

------ Below 5 ft/1.5 m

While every attempt has been made to ensure accuracy, all measurements are approximate, not to scale. This floor plan is for illustrative purposes only.

Calculations are based on RICS IPMS 3C standard.

GIRAFFE360

