

Fairview Lodge, Underwood Square, Leigh-On-Sea, Essex, SS9 3QH 2 bed split level maisonette / Guide Price £350,000 / t. 01702 555888





Tucked away in a quiet and peaceful setting within the highly regarded Underwood Square is this luxury two bedroom split level maisonette backing directly onto Belfair's woods and golf course therefore benefiting from fabulous far reaching views. Finished to a high specification, this bright and airy apartment includes large lounge/diner open plan to bespoke fitted kitchen and a ground floor w.c together with two excellent size bedrooms and a contemporary five piece bathroom suite to the first floor. Outside you'll find well tended communal gardens, garage and residents parking. Special features include gas central heating via combination boiler, a long lease in excess of 140 years and no onward chain.

Situated in one of Leigh-On-Sea's most desired areas, a short distance from local shops and amenities as well as the popular Leigh Broadway with its array of pubs, café's and restaurants. Leigh mainline station is within easy reach having direct links into London Fenchurch Street and excellent local schools are also close by. This beautiful apartment has clearly been the subject of much expense and improvement by the current owner and must be viewed internally to avoid disappointment.

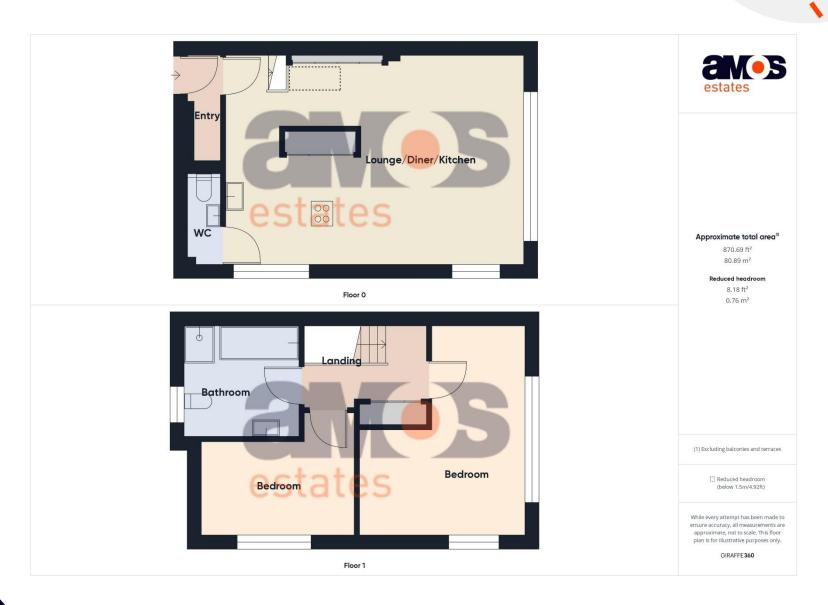
Find us on








A space to call home.









Highlights

- / Luxury Two Bedroom Split Level Maisonette
- / Finished To A High Specification
- / Large Lounge/Diner Open Plan To Bespoke Fitted Kitchen
- / Ground Floor W.C
- / Good Size Bedrooms
- / Stunning Five Piece Bathroom Suite
- / Backing Directly Onto To Belfair's Wood & Golf Course
- / Fabulous Views
- / Garage
- / Upvc Double Glazing Throughout
- / Gas Central Heating Via Combination Boiler
- / Residents Parking
- / No Onward Chain
- / Communal Gardens
- / Quiet & Peaceful Location
- / Tucked Away In Highly Sought After Underwood Square
- / Long Lease

Communal entrance door opening to communal hallway with stairs leading to first floor, private entrance door opening to:

Entrance Lobby \ Tiled flooring, smooth plastered ceiling, attractive entrance door with glass panel inserts opening to:

**Entrance Hall ** Tiled Flooring, designer radiator, carpeted stairs with timber balustrade leading to first floor, open to lounge/diner and kitchen.

Lounge/Diner 17' x 13' Increasing To 19'5 \ Upvc double glazed windows to rear and side providing beautiful far reaching views over Belfair's woods and golf course, wood flooring, designer radiator, smooth plastered ceiling with inset spotlights, power points, USB charging points, T.V point, understairs storage, open plan to:

Kitchen 10'10 x 10'5 \ A stunning fitted kitchen comprising sink with swan neck mixer tap and moulded drainer inset into range of high quality worktops and splashbacks with cupboards and drawers beneath and matching eye level units, integrated AEG oven, integrated fridge and freezer, integrated dishwasher, integrated washing machine, inset AEG four ring induction hob, breakfast bar facility, power points, USB charging points, tiled flooring, designer radiator, smooth plastered ceiling with inset spotlights, upvc double glazed window to side, door leading to:

**Ground Floor W.C ** Modern two piece suite comprising push button w.c, wall hung wash basin with chrome mixer tap and tiled splashback, heated towel radiator, tiled flooring, extractor, smooth plastered ceiling with inset spotlights, wall mounted Ideal combi condensing boiler.

**Landing ** Continuation of fitted carpet, storage cupboard with shelving, power points, smooth plastered ceiling with inset spotlights, doors to accommodation off.





**Bedroom One 16'11 x 13'4 'L' Shaped Maximum Measurements ** Upvc double glazed windows to rear and side providing beautiful far reaching views over Belfair's woods and golf course, fitted carpet, designer radiator, power points, USB charging points, smooth plastered ceiling with inset spotlights.

Bedroom Two 12'5 x 7'5 Plus Door Recess \ Upvc double glazed window to side, fitted carpet, designer radiator, power points, smooth plastered ceiling with inset spotlights.

Bathroom 9'2 x 8'10 \ A luxury five piece bathroom suite comprising free standing bath with brushed steel controls, push button w.c, bidet with brushed steel controls, large walk in shower unit with drench style showerhead above and separate handheld attachment, wall hung wash basin with brushed steel mixer tap, upvc obscure double glazed window to front, tiled flooring, fully tiled to three walls, designer radiator, smooth plastered ceiling with inset spotlights, extractor, heated towel radiator.


**Outside ** The development benefits from being surrounded by lovely well tended communal gardens mainly laid to established lawn.

Garage \ Garage in a block with up and over door to front.

**Lease Info ** We are advised that there is 144 years remaining on the lease. The service charge including ground rent is approximately £1600 per annum.



























PLEASE NOTE:-

We recommend our customers use our panel of Conveyancers/Solicitors. It is your decision whether you we recommend our customers use our panel of conveyances a control of this your decision whener you choose to deal with our recommendation, and you are under no obligation to do so. You should know that we may receive a referral fee of £150 to £200 per transaction from them.

Should you arrange a Mortgage through our recommended mortgage advisor, again of which there is no obligation we will receive a commission fee. The amount of commission will depend on the size of the

loan and any associated products that you decide to take.

The Consumer Protection from Unfair Trading Regulations 2008 (CPRs).

These details are for guidance only and complete accuracy cannot be guaranteed. If there is any point, which is of particular importance, verification should be obtained. They do not constitute a contract or part of a contract. All measurements are approximate. No guarantee can be given with regard to planning permissions or fitness for purpose. No apparatus, equipment, fixture or fitting has been tested. Items shown in photographs are NOT necessarily included. Interested Parties are advised to check availability and make an appointment to view before travelling to see a property.

at the heart of property.

Our professional and personal approach to property isn't just limited to residential sales. With a thriving commercial team, a dedicated mortgages expert and the longest established lettings and management department in Hadleigh and Hockley, we offer clients an exceptional experience, no matter what service they need.

Hadleigh Office: 319 London Road, Essex SS7 2BN t: 01702 555 888 e: hadleigh@amosestates.com

Hockley Office: 1A Spa Road, Hockley, Essex, SS5 4AZ t: 01702 207 720 e: hockley@amosestates.com

amosestates.com